



## Payment Method & Fare Distribution Insights

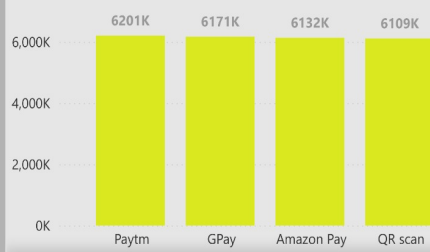
### Payment\_method

- ☐ Amazon Pay
- ☐ GPay
- ☐ Paytm
- ☐ QR scan

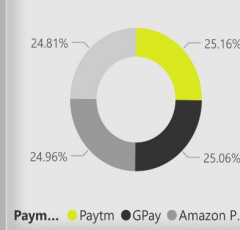
### Ride\_status

- ☐ cancelled
- ☐ completed

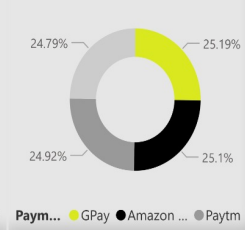
### Total Revenue by Payment Method



### Completed Rides by Payment Method



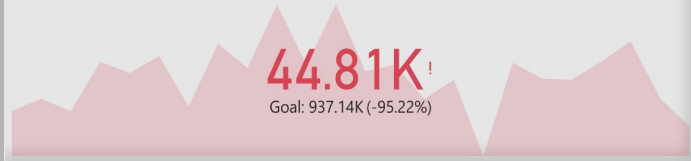
### Miscellaneous Ride Charges by Payment Method



### Fare by Payment Method & Pickup Location



### Ride and Miscellaneous Charges by Hours



Services	Total KM Travelled	Total Ride Duration	Total Rides	Ride Charges	Extra Charges
Bike Lite	1,25,522.46	313152	4884	22,78,660.95	1,09,059.64
Parcel	1,91,213.02	480106	7459	35,15,565.24	1,70,948.91
Cab Economy	2,60,124.84	655457	10202	47,79,674.86	2,26,558.18
Auto	3,15,517.90	800230	12327	58,22,674.12	2,77,057.20
Bike	3,84,033.94	967060	15128	70,93,913.61	3,38,870.34
Total	12,76,412.16	3216005	50000	2,34,90,488.78	11,22,494.27