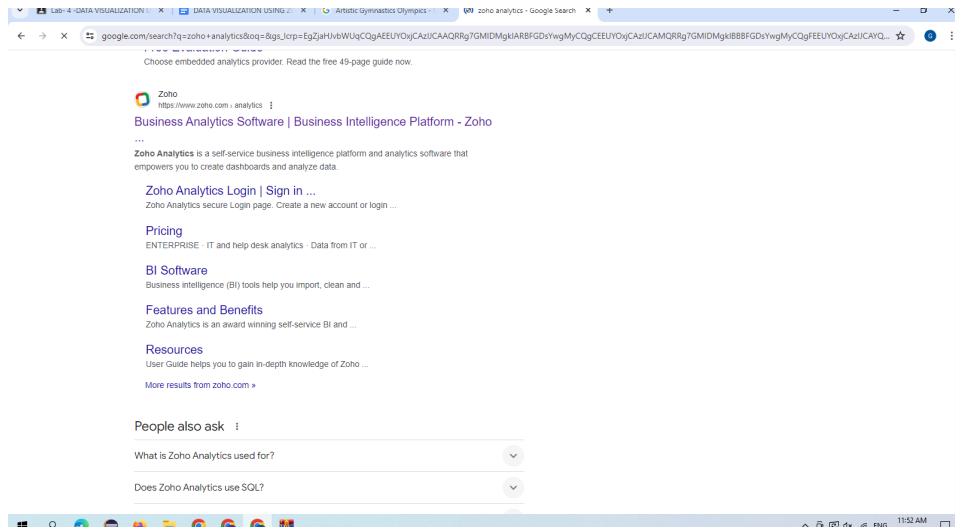


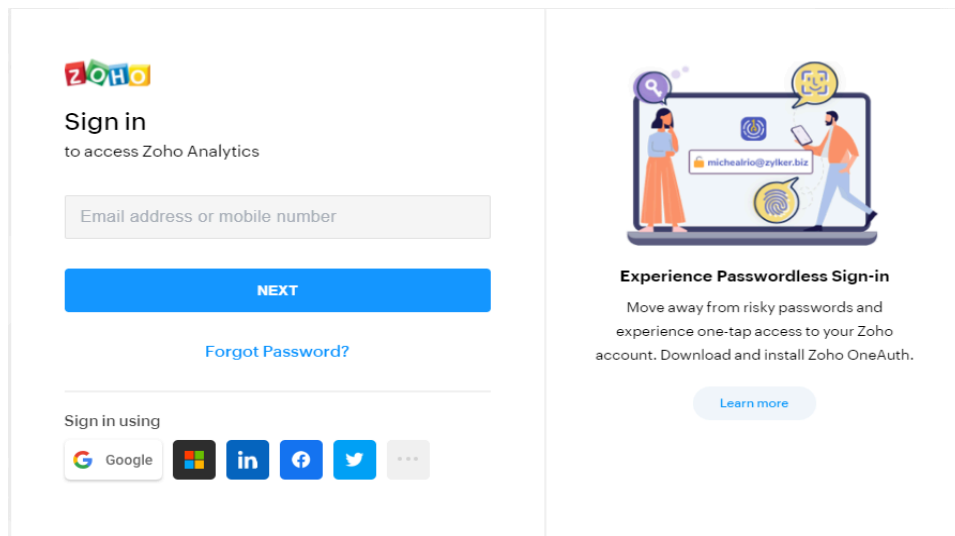
# DATA VISUALIZATION USING ZOHU PLATFORM

## STEPS:


**STEP 1:** Enter into page by searching using Zoho analytics keyword in search box.



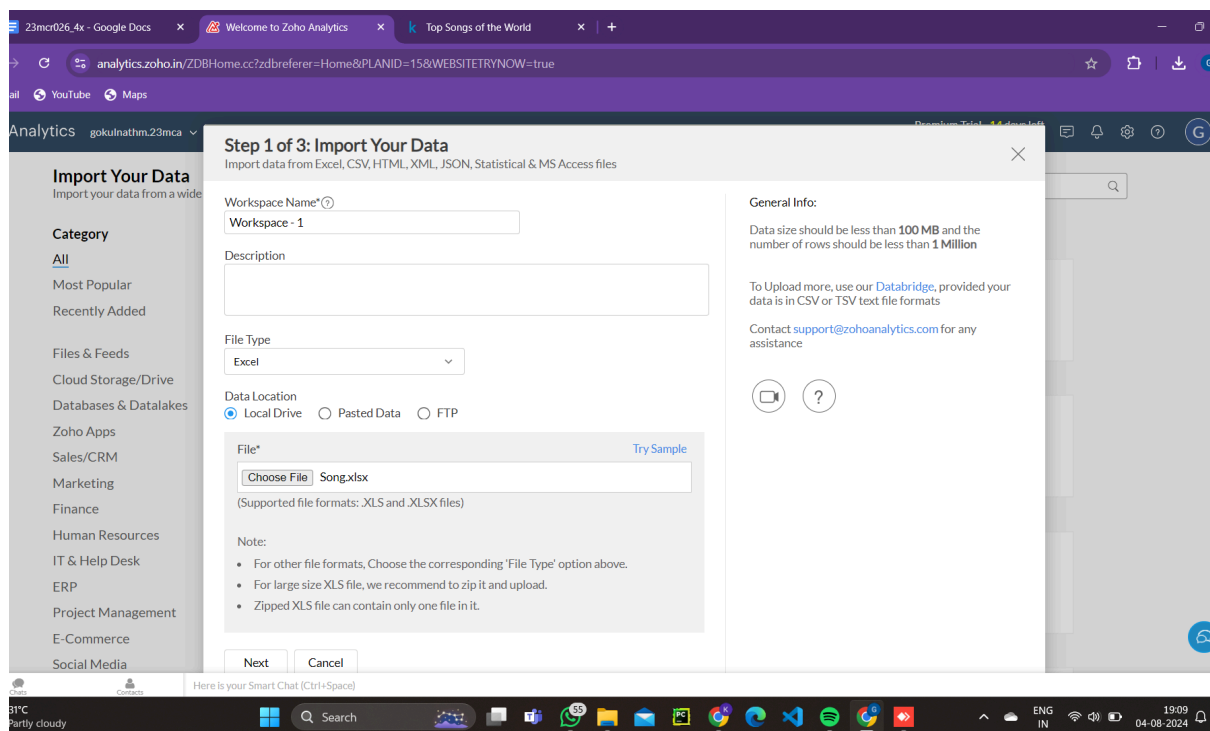
**STEP 2:** Make sign-up into analytics.



**STEP 3:** Then select the local drive.



**STEP 4:** Give the word space name and choose the file type.



**STEP 5:** choose the file form the computer and click next.

File Type  
Excel

Data Location  
☒ Local Drive ☐ Pasted Data ☐ FTP

File\* [Try Sample](#)  
[Choose File](#) Song.xlsx  
(Supported file formats: .XLS and .XLSX files)

Note:

- For other file formats, Choose the corresponding 'File Type' option above.
- For large size XLS file, we recommend to zip it and upload.
- Zipped XLS file can contain only one file in it.

**STEP 6:** Select the column that are needed to make chart and click create.

analytics.zoho.in/ZDBHome.cc?zdbreferer=Home&PLANID=15&WEBSITETRYNOW=true

### Step 3 of 3: Import Your Data

Import data from Excel, CSV, HTML, XML, JSON, Statistical & MS Access files

Table Name [?](#)  
<https://github.com/angrbrd/top5>

First Row Contains Column Names?  
Yes

Format of Date Column(s)  
No date column found

[More Settings](#)

[View Data Quality](#) [Prepare Data](#) [?](#)

Data Preview (Top 5 rows shown)

Sales	Streams	Downloads	Radio Plays	Rating
ber	Decimal Number	Decimal Number	Decimal Number	Decimal Number
	19.961	7.458	5.663	0.76
	12.636	8.944	23.701	3.61
	14.582	10.242	23.747	2.733
	25.545	16.39	16.541	1.51
	16.523	12.368	23.194	3.121

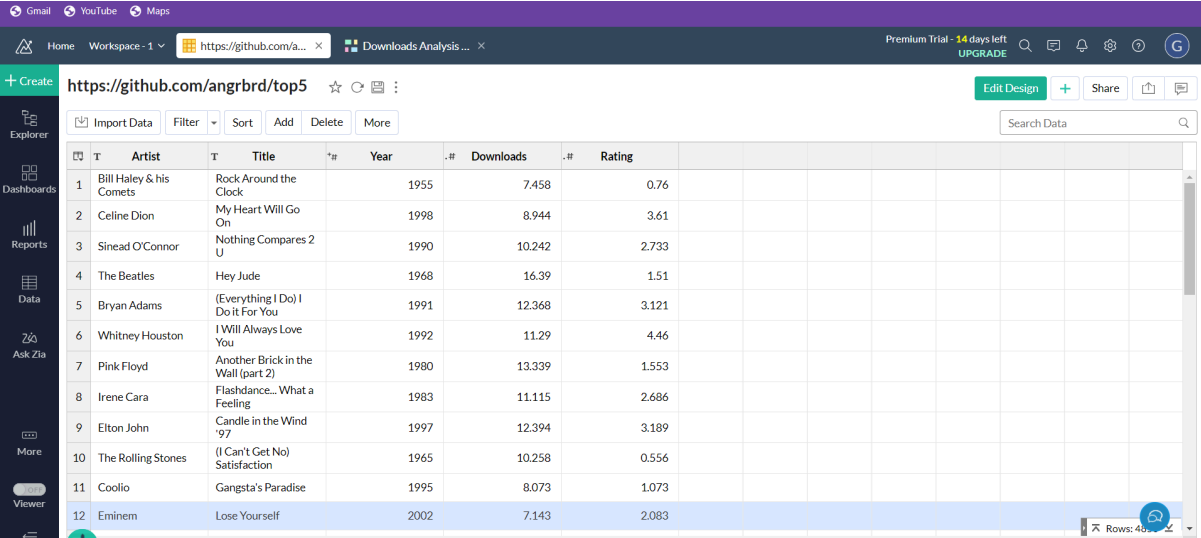
\* Click on the header cell to edit the column names

On Import Errors  
Set Empty Value for the Column

Here is your Smart Chat (Ctrl+Space)

**STEP 7:** The file is to be imported click and close.

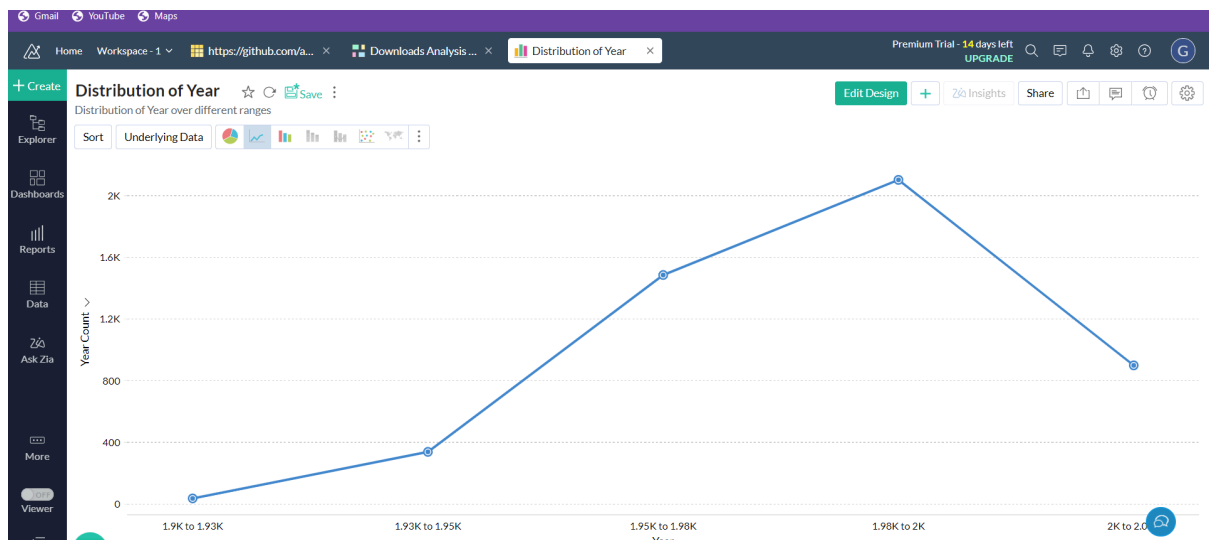
**STEP 8:** The workspace will be open.



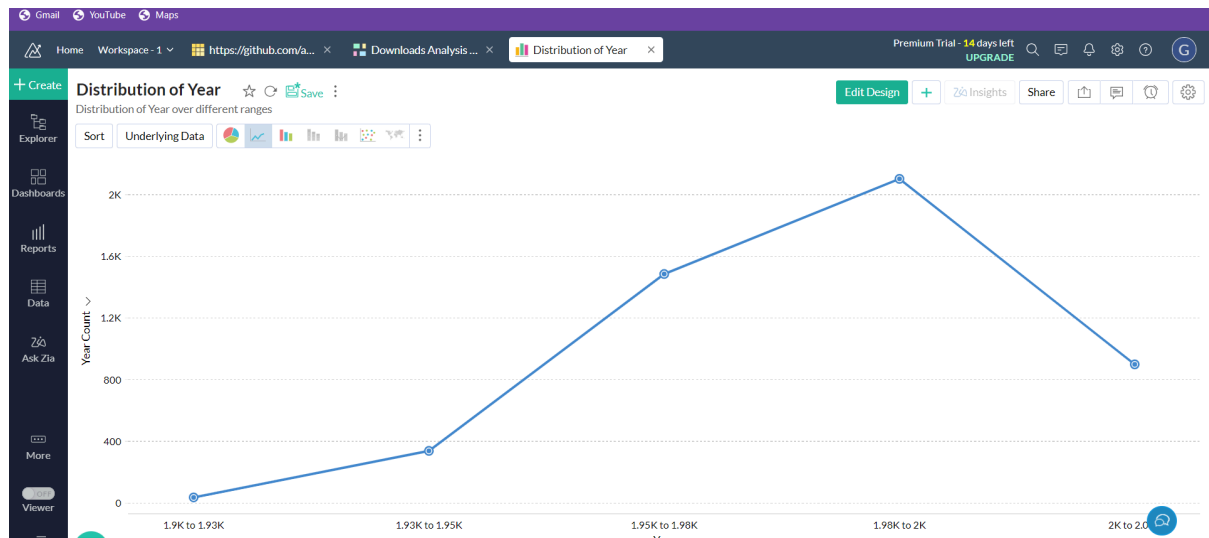
The screenshot shows the Data Studio interface with a table titled "https://github.com/angrbrd/top5". The table contains 12 rows of data, including columns for Rank, Artist, Title, Year, Downloads, and Rating. The table is displayed in a grid view with 40 rows visible.

T	Artist	T	Title	#	Year	#	Downloads	#	Rating
1	Bill Haley & his Comets	Rock Around the Clock	1955	7,458	0.76				
2	Celine Dion	My Heart Will Go On	1998	8,944	3.61				
3	Sinead O'Connor	Nothing Compares 2 U	1990	10,242	2.733				
4	The Beatles	Hey Jude	1968	16,39	1.51				
5	Bryan Adams	(Everything I Do) I Do It For You	1991	12,368	3.121				
6	Whitney Houston	I Will Always Love You	1992	11,29	4.46				
7	Pink Floyd	Another Brick in the Wall (part 2)	1980	13,339	1.553				
8	Irene Cara	Flashdance... What a Feeling	1983	11,115	2.686				
9	Elton John	Candle in the Wind '97	1997	12,394	3.189				
10	The Rolling Stones	(I Can't Get No) Satisfaction	1965	10,258	0.556				
11	Cooolo	Gangsta's Paradise	1995	8,073	1.073				
12	Eminem	Lose Yourself	2002	7,143	2.083				

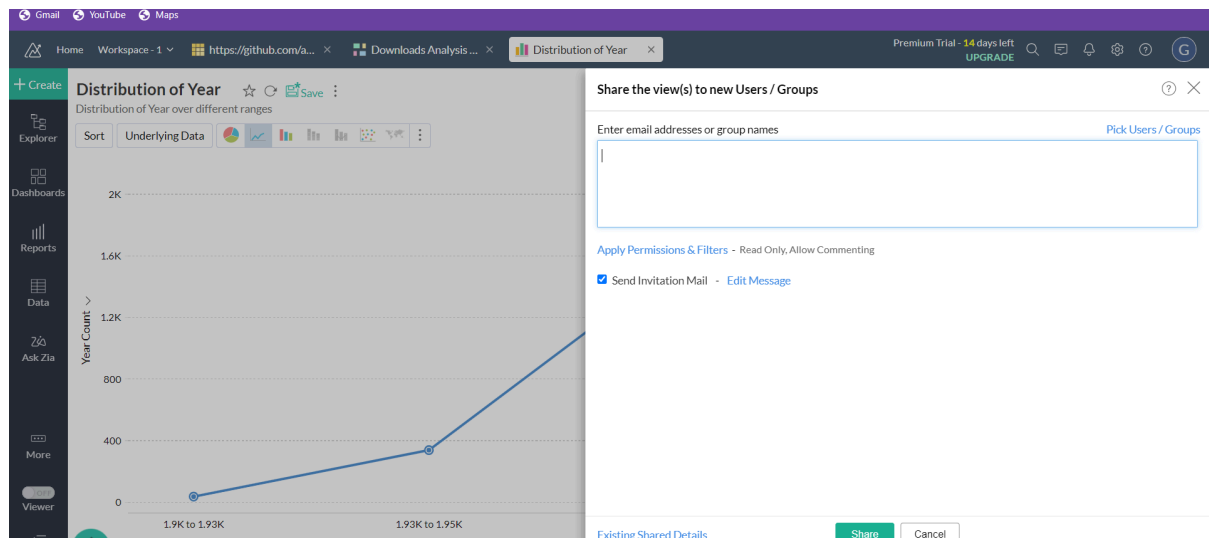
**STEP 9:** Click reports in the left side.



**STEP 10:** The report will be generated automatically.



**STEP 11:** Now, We can share the workspace to another.



**STEP 12:** The changes another workspace also reflexed in our workspace.

