

BlinkIT

Grocery Data



Filter Panel

Item Location Type

All

Item Fat Content

All

Outlet Size

All



1.20M

Sum of Sales

141.00

Average of Sales

8.52K

Count of Item Id

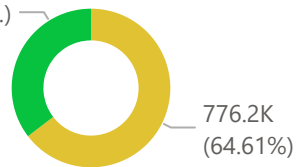
3.92

Average of Rating

Sum of Sales by Item Fat Content

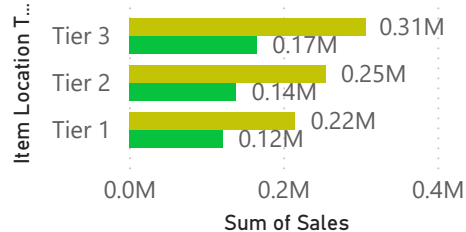
Item ... ● Low Fat ● Regular

425.2... (35....)



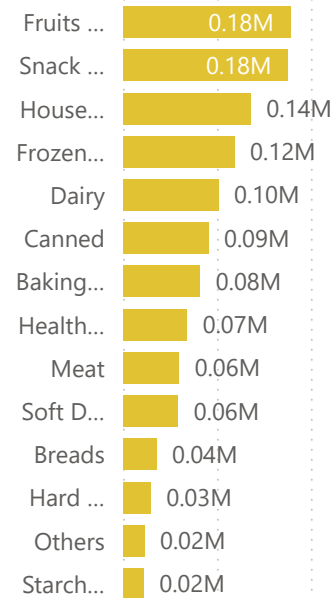
Sales By Outlet

Item F... ● Low Fat ● Regular



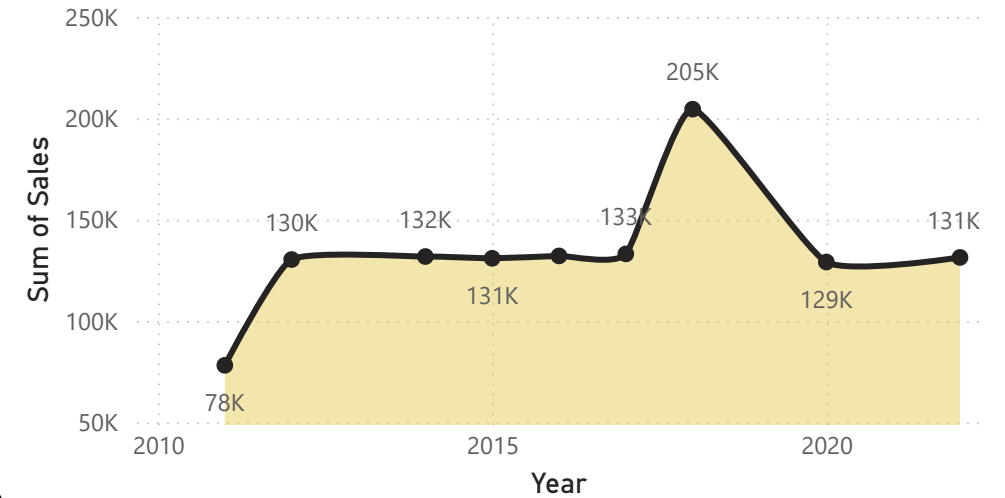
Sum of Sales by Item Type

Item Type



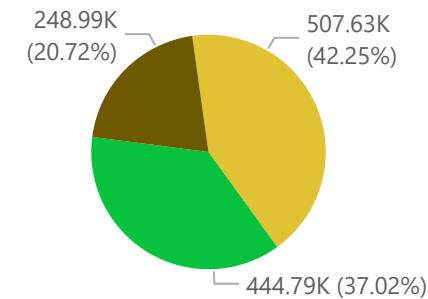
Sum of Sales

Sum of Sales by Year

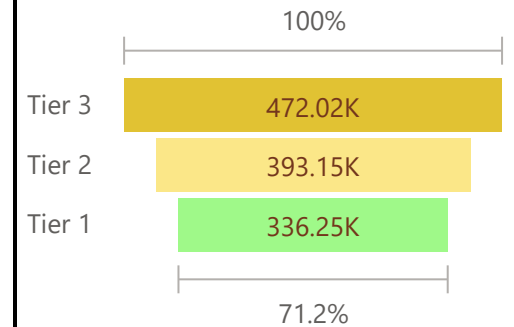


Sum of Sales by Outlet Size

Outlet... ● Medium ● Small ● High

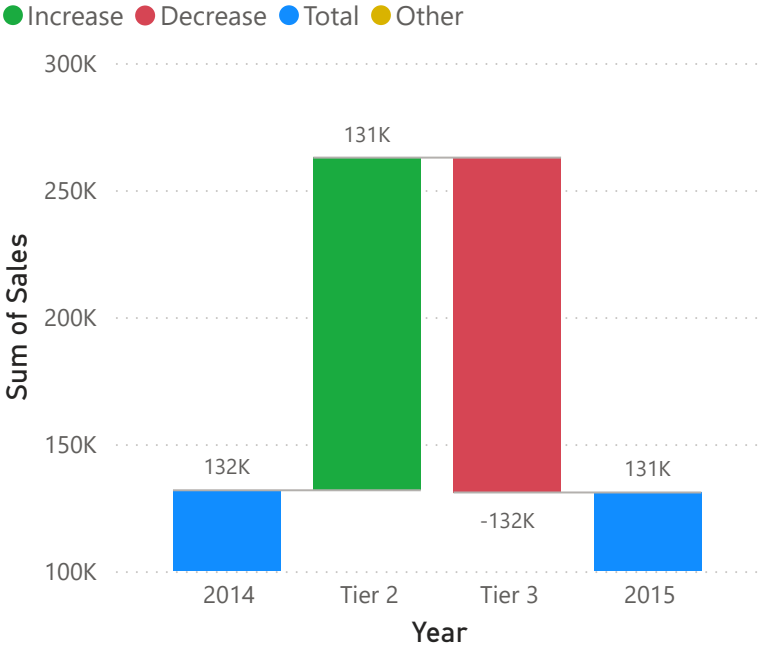


Sum of Sales by Item Location Type

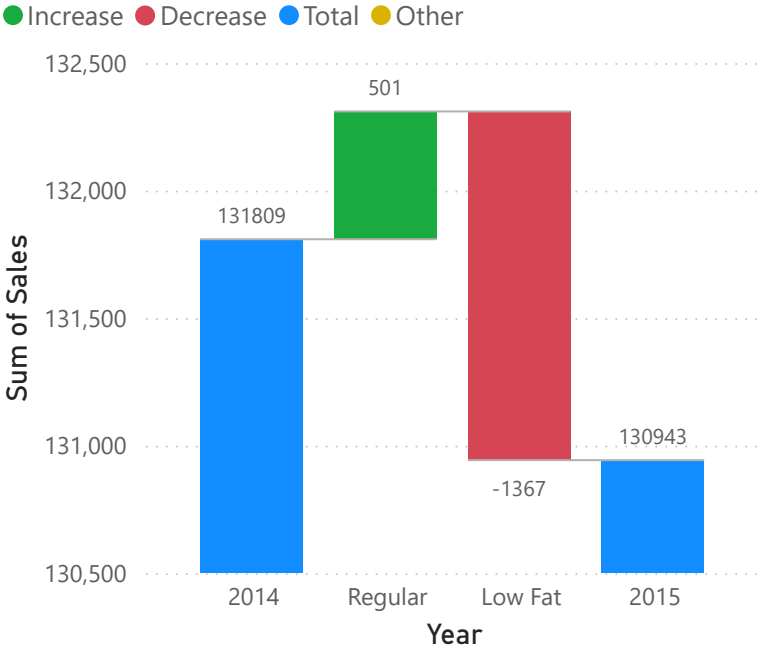


Outlet Type	Average of Sales	Sum of Sales	Count of Item Id
Grocery Store	140.29	151,939.15	1083
Supermarket Type1	141.21	787,404.41	5576
Supermarket Type2	141.71	131,362.43	927
Supermarket Type3	139.80	130,714.67	935
Total	141.00	1,201,420.67	8521

Sum of Sales by Year and Item Location Type



Sum of Sales by Year and Item Fat Content



Sales By Year

At 204,522.26, 2018 had the highest Sum of Sales and was 161.77% higher than 2011, which had the lowest Sum of Sales at 78,131.57.

2018 accounted for 17.02% of Sum of Sales.

Across all 16 Item Type, Sum of Sales ranged from 9,077.87 to 177,978.60.

Total Sum of Sales was higher for Low Fat (776,204.34) than Regular (425,216.33).

Tier 3 in Item Fat Content Low Fat made up 25.53% of Sum of Sales.

Average Sum of Sales was higher for Low Fat (258,734.78) than Regular (141,738.78).

Sales By Outlet Size

At 204,522.26, 2018 had the highest Sum of Sales and was 161.77% higher than 2011, which had the lowest Sum of Sales at 78,131.57.

2018 accounted for 17.02% of Sum of Sales. Across all 16 Item Type, Sum of Sales ranged from 9,077.87 to 177,978.60.

Total Sum of Sales was higher for Low Fat (776,204.34) than Regular (425,216.33).

Tier 3 in Item Fat Content Low Fat made up 25.53% of Sum of Sales.

Average Sum of Sales was higher for Low Fat (258,734.78) than Regular (141,738.78).

Sales BY Item Type

At 204,522.26, 2018 had the highest Sum of Sales and was 161.77% higher than 2011, which had the lowest Sum of Sales at 78,131.57.

2018 accounted for 17.02% of Sum of Sales.

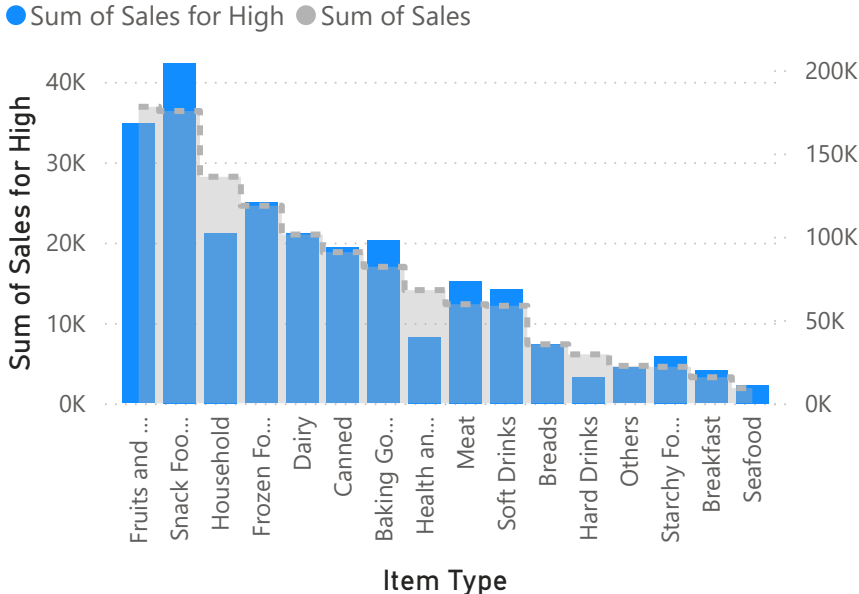
Across all 16 Item Type, Sum of Sales ranged from 9,077.87 to 177,978.60.

Total Sum of Sales was higher for Low Fat (776,204.34) than Regular (425,216.33).

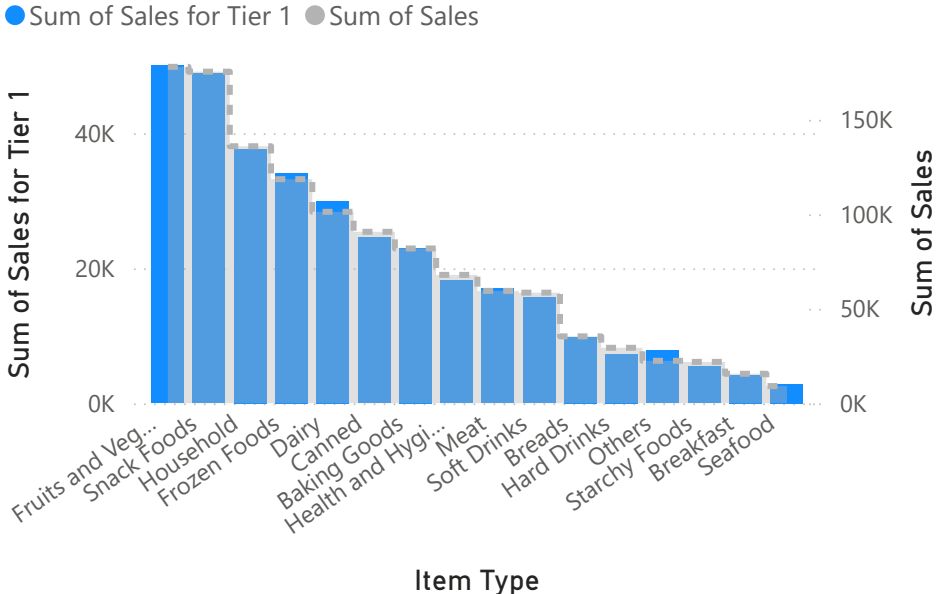
Tier 3 in Item Fat Content Low Fat made up 25.53% of Sum of Sales.

Average Sum of Sales was higher for Low Fat (258,734.78) than Regular (141,738.78).

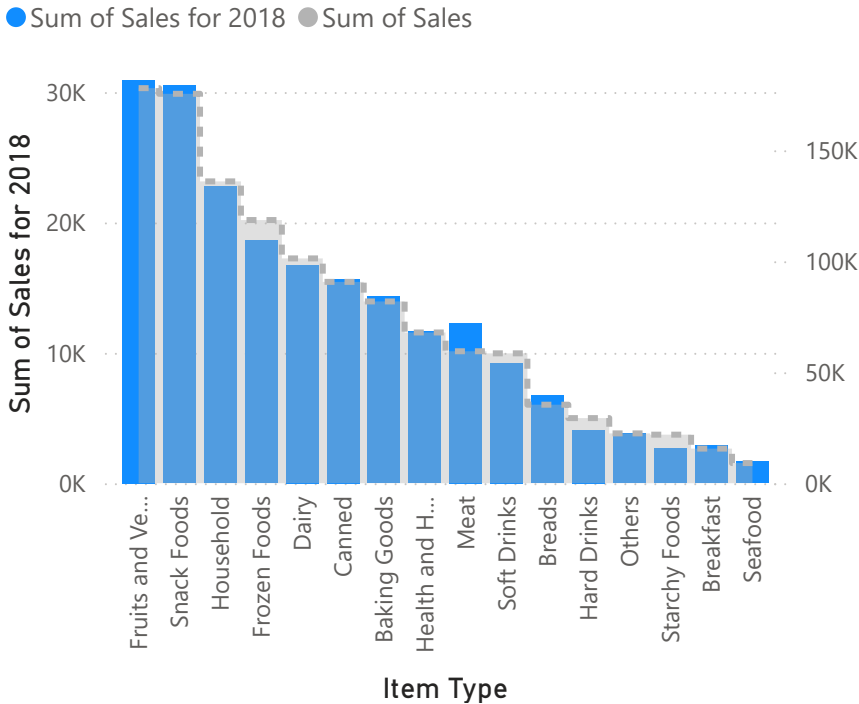
Sum of Sales for High and Sum of Sales by Item Type



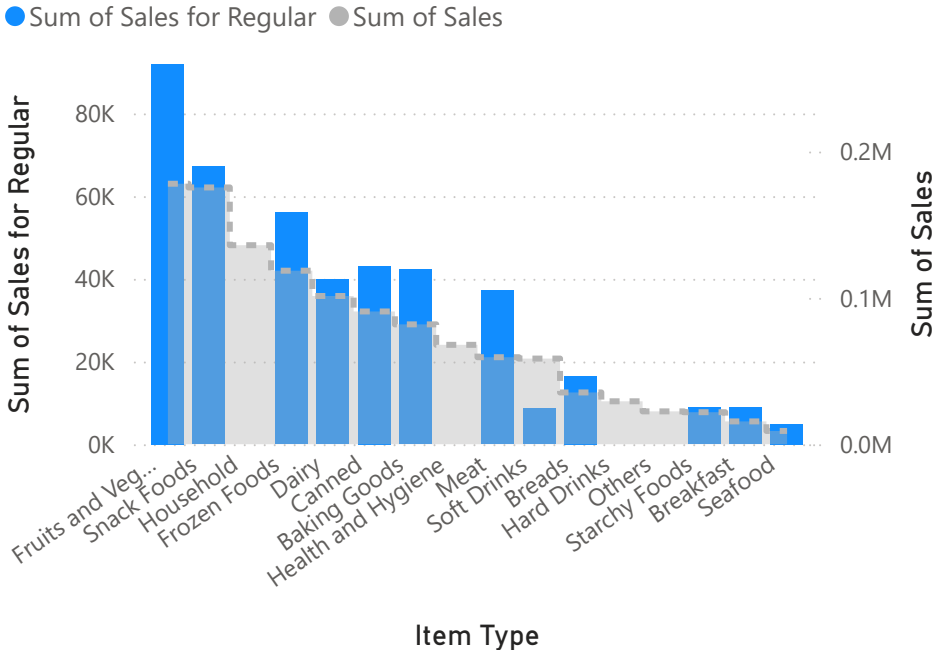
Sum of Sales for Tier 1 and Sum of Sales by Item Type



Sum of Sales for 2018 and Sum of Sales by Item Type



Sum of Sales for Regular and Sum of Sales by Item Type



Sales By OutletSize

At 204,522.26, 2018 had the highest Sum of Sales and was 161.77% higher than 2011, which had the lowest Sum of Sales at 78,131.57.

2018 accounted for 17.02% of Sum of Sales.

Across all 16 Item Type, Sum of Sales ranged from 9,077.87 to 177,978.60.

Total Sum of Sales was higher for Low Fat (776,204.34) than Regular (425,216.33).

Tier 3 in Item Fat Content Low Fat made up 25.53% of Sum of Sales.

Average Sum of Sales was higher for Low Fat (258,734.78) than Regular (141,738.78).

Sales BY ItemFat Content

At 204,522.26, 2018 had the highest Sum of Sales and was 161.77% higher than 2011, which had the lowest Sum of Sales at 78,131.57.

2018 accounted for 17.02% of Sum of Sales.

Across all 16 Item Type, Sum of Sales ranged from 9,077.87 to 177,978.60.

Total Sum of Sales was higher for Low Fat (776,204.34) than Regular (425,216.33).

Tier 3 in Item Fat Content Low Fat made up 25.53% of Sum of Sales.

Average Sum of Sales was higher for Low Fat (258,734.78) than Regular (141,738.78).

Sales By Outlet

At 204,522.26, 2018 had the highest Sum of Sales and was 161.77% higher than 2011, which had the lowest Sum of Sales at 78,131.57.

2018 accounted for 17.02% of Sum of Sales.

Across all 16 Item Type, Sum of Sales ranged from 9,077.87 to 177,978.60.

Total Sum of Sales was higher for Low Fat (776,204.34) than Regular (425,216.33).

Tier 3 in Item Fat Content Low Fat made up 25.53% of Sum of Sales.

Average Sum of Sales was higher for Low Fat (258,734.78) than Regular (141,738.78).