



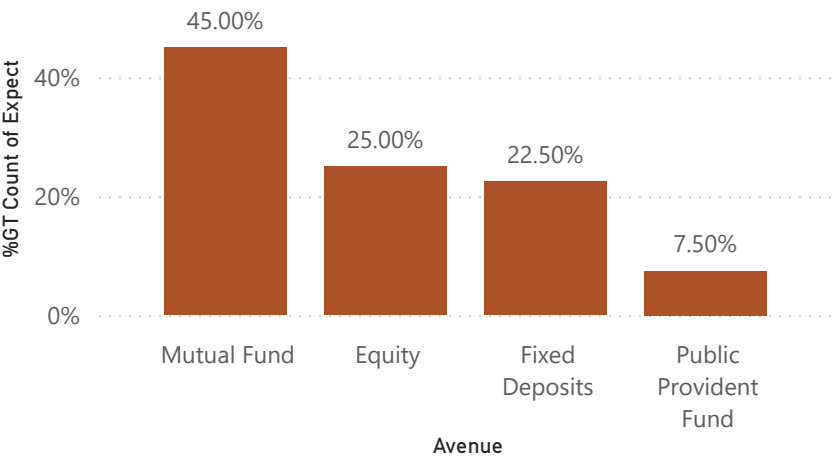
FINANCIAL DATA

VectorStock

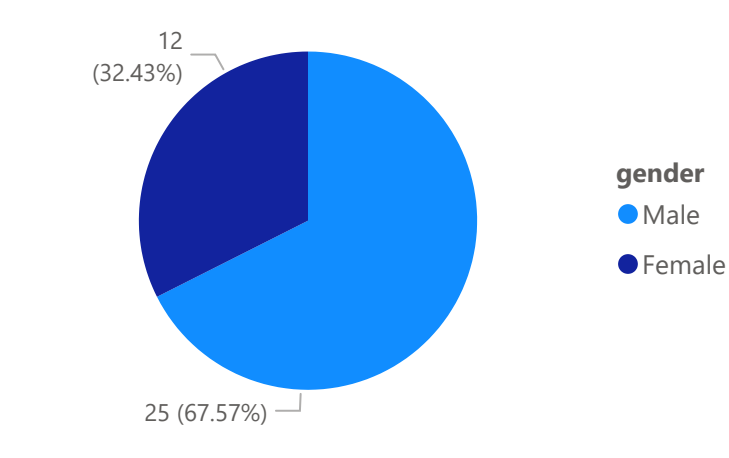
# Finance Data



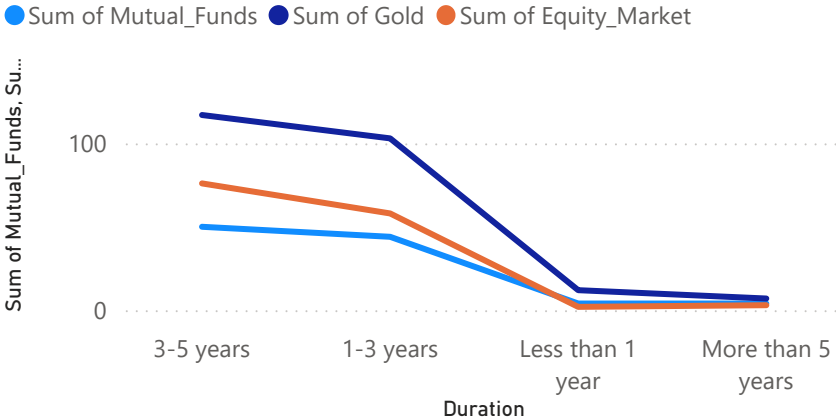
%GT Count of Expect by Avenue



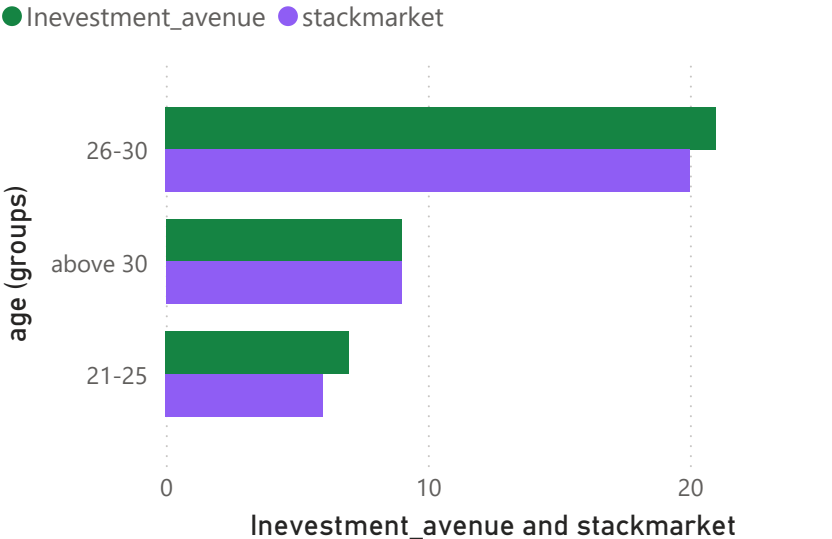
Invest\_avenue by gender



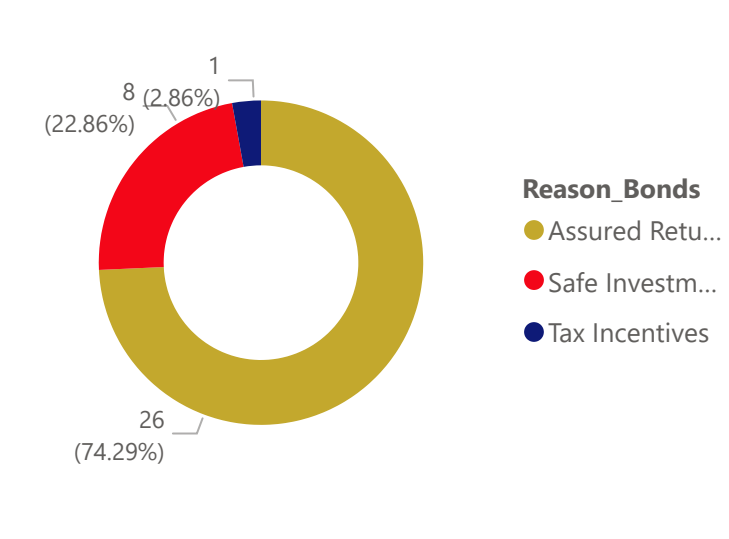
Sum of Mutual\_Funds, Sum of Gold and Sum of Equity\_Market by Duration



Investment\_avenue and stackmarket by age (groups)



Stackmarket by Reason\_Bonds



37  
Investment\_avenue for yes

Investment\_Avenues  
☐ No  
☐ Yes

35  
stackmarket for yes

Stack\_Market  
☐ No  
☐ Yes



FINANCIAL DATA

# Finance Data



Count of Reason\_Equity by Factor

14

Count of Avenue by gender

25

Female  
gender      Capital Appreciation  
Reason\_Equity

Female  
gender      Dividend  
Reason\_Equity

Female  
gender      Liquidity  
Reason\_Equity

Male  
gender      Capital Appreciation  
Reason\_Equity

Male  
gender      Dividend  
Reason\_Equity

Male  
Liquidity

Stock\_Markt

- ☐ No
- ☐ Yes

gender

- ☐ Female
- ☐ Male

Stock\_Markt

Yes

Avenue

Mutual Fund

Reason\_E

