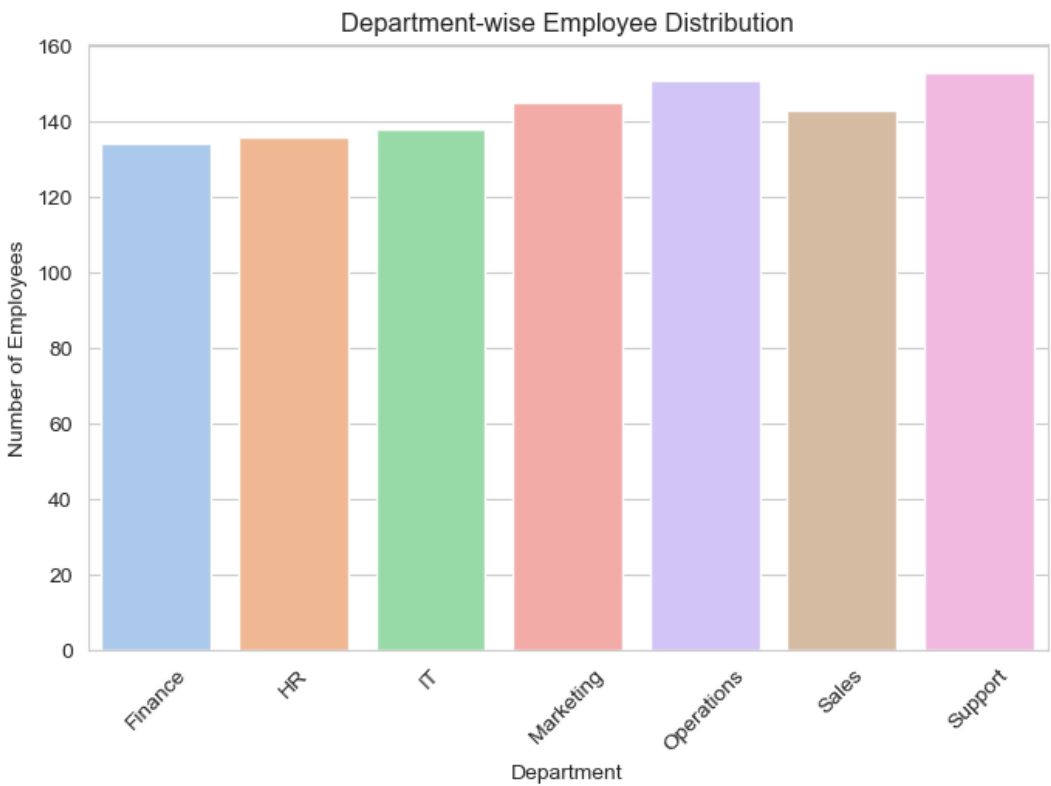


Workforce Analytics Report

Generated on: 2025-11-09 18:27:38

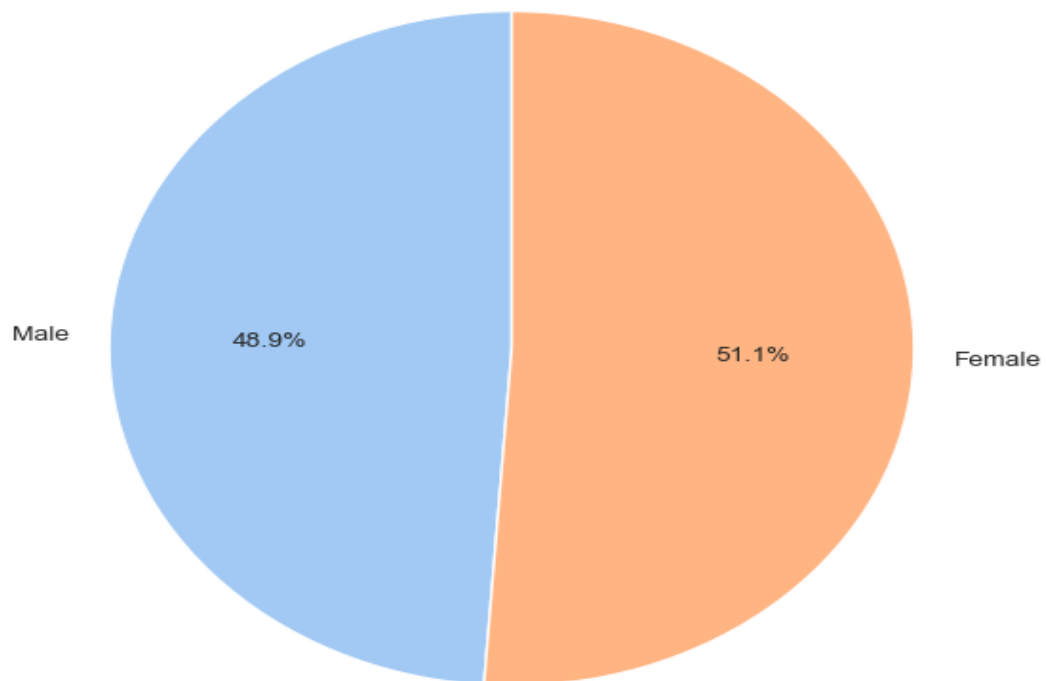
Total Employees	1000
Active Employees	523
Resigned Employees	477

Department Distribution

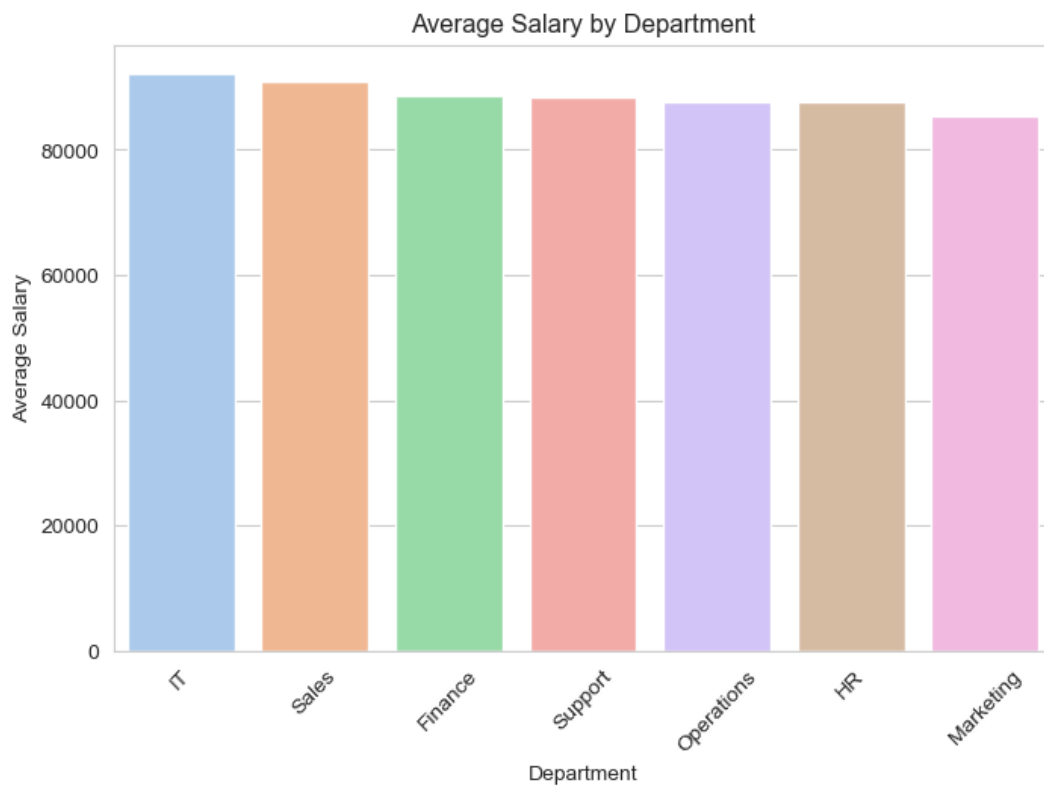


Gender Ratio

Gender Distribution



Average Salary by Department



Top Employees

Emp_ID	Name	Department	Role	Status	Salary
1	John Anderson	HR	Admin	Active	118880.13
2	Jane Smith	HR	Admin	Resigned	107986.13
3	Joseph Martin	Operations	Employee	Active	48657.54
4	William Johnson	Sales	Manager	Active	85130.99
5	Mike Harris	Sales	Employee	Resigned	148226.58
6	William Anderson	HR	Manager	Active	62037.34
7	Isabella Taylor	Marketing	Manager	Active	112153.71
8	Daniel Jackson	HR	Admin	Active	77475.83
9	Robert Taylor	Support	Admin	Resigned	56318.49
10	Mike Smith	Support	Employee	Resigned	75794.31
11	Isabella Smith	Operations	Admin	Resigned	48978.93
12	Charles Brown	Operations	Admin	Resigned	103076.43
13	Isabella Harris	Marketing	Employee	Active	135446.63
14	Olivia Martin	Support	Manager	Active	93924.74
15	Isabella Brown	HR	Admin	Resigned	149417.92
16	Emily Taylor	Finance	Employee	Resigned	30862.9
17	Jane Thomas	Finance	Admin	Active	45877.42
18	Olivia White	IT	Employee	Resigned	86042.96
19	Jane Jackson	HR	Employee	Active	83833.63
20	Joseph Taylor	Operations	Admin	Resigned	149913.9

Employee Mood Logs

Emp_ID	Name	Mood	Log Date
2	Jane Smith	■ Neutral	2025-11-09
1	John Anderson	■ Happy	2025-11-09
3	Joseph Martin	■ Angry	2025-11-09