

LAPTOP RENTAL OUTPUTS

Total Laptops Object

This screenshot shows the Salesforce Object Manager interface for the 'Total Laptops' object. The left sidebar contains a navigation menu with options: Details, Fields & Relationships, Page Layouts, Lightning Record Pages, Buttons, Links, and Actions, Compact Layouts, Field Sets, Object Limits, Record Types, Related Lookup Filters, Search Layouts, List View Button Layout, Restriction Rules, and Scoping Rules. The main content area is titled 'Total Laptops' and includes an 'Edit' button and a 'Delete' button. The 'Details' section is expanded, showing the following information:

Field	Value
Description	
API Name	Total_Laptops__c
Custom	✓
Singular Label	Total Laptops
Plural Label	Total Laptops
Enable Reports	✓
Track Activities	✓
Track Field History	✓
Deployment Status	Deployed
Help Settings	Standard salesforce.com Help Window

Laptop Bookings

This screenshot shows the Salesforce Object Manager interface for the 'Laptop Bookings' object. The left sidebar contains a navigation menu with options: Details, Fields & Relationships, Page Layouts, Lightning Record Pages, Buttons, Links, and Actions, Compact Layouts, Field Sets, Object Limits, Record Types, Related Lookup Filters, Search Layouts, List View Button Layout, Restriction Rules, and Scoping Rules. The main content area is titled 'Laptop Bookings' and includes an 'Edit' button and a 'Delete' button. The 'Details' section is expanded, showing the following information:

Field	Value
Description	
API Name	Laptop_Bookings__c
Custom	✓
Singular Label	Laptop Bookings
Plural Label	Laptop Bookings
Enable Reports	✓
Track Activities	✓
Track Field History	✓
Deployment Status	Deployed
Help Settings	Standard salesforce.com Help Window

Consumer

This screenshot shows the Salesforce Object Manager setup page for an object named 'consumer'. The browser address bar displays the URL: `vitb-a-dev-ed.develop.lightning.force.com/lightning/setup/ObjectManager/01dM000002xV9t/Details/view`. The page header includes a search bar and navigation links for Setup, Home, and Object Manager. The left sidebar lists various configuration options under the 'Details' section, including Fields & Relationships, Page Layouts, Lightning Record Pages, Buttons, Links, and Actions, Compact Layouts, Field Sets, Object Limits, Record Types, Related Lookup Filters, Search Layouts, List View Button Layout, Restriction Rules, and Scoping Rules. The main content area, titled 'Details', contains a form with the following fields:

Field	Value
Description	
API Name	consumer__c
Custom	<input checked="" type="checkbox"/>
Singular Label	consumer
Plural Label	consumer
Enable Reports	<input checked="" type="checkbox"/>
Track Activities	<input checked="" type="checkbox"/>
Track Field History	<input checked="" type="checkbox"/>
Deployment Status	Deployed
Help Settings	Standard salesforce.com Help Window

Buttons for 'Edit' and 'Delete' are located in the top right corner of the details section. The Windows taskbar at the bottom shows the time as 21:48 on 26-10-2024.

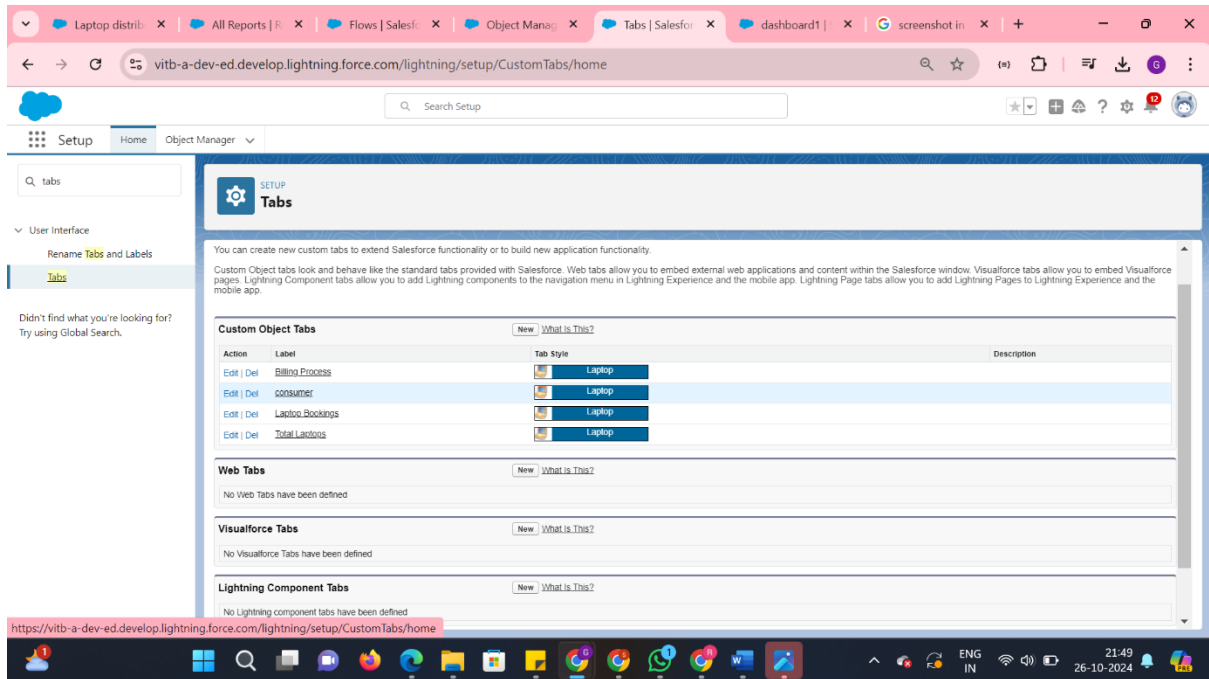
Billing Process

This screenshot shows the Salesforce Object Manager setup page for an object named 'Billing Process'. The browser address bar displays the URL: `vitb-a-dev-ed.develop.lightning.force.com/lightning/setup/ObjectManager/01dM000002xVJZ/Details/view`. The page layout is identical to the previous screenshot, with the left sidebar showing configuration options and the main content area displaying the 'Details' form.

Field	Value
Description	
API Name	Billing_Process__c
Custom	<input checked="" type="checkbox"/>
Singular Label	Billing Process
Plural Label	Billing Process
Enable Reports	<input checked="" type="checkbox"/>
Track Activities	<input checked="" type="checkbox"/>
Track Field History	<input checked="" type="checkbox"/>
Deployment Status	Deployed
Help Settings	Standard salesforce.com Help Window

Buttons for 'Edit' and 'Delete' are located in the top right corner of the details section. The Windows taskbar at the bottom shows the time as 21:48 on 26-10-2024.

Tabs



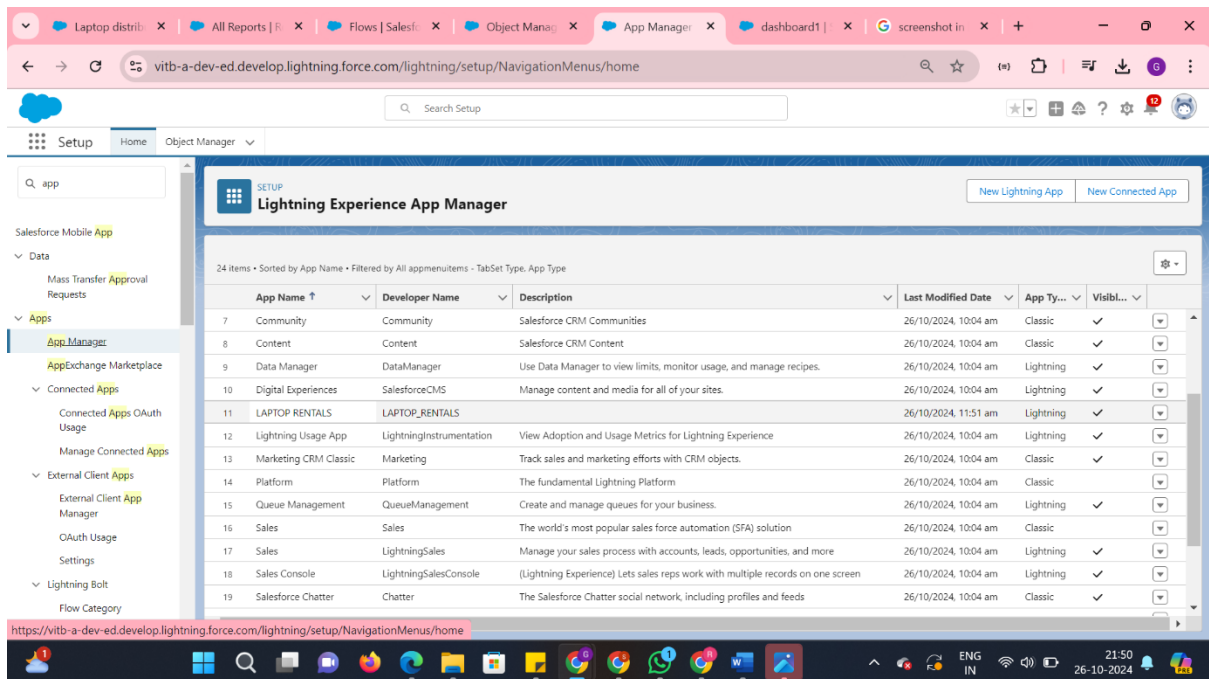
The screenshot shows the Salesforce Setup interface for Custom Tabs. The left sidebar contains a search bar with 'tabs' and a navigation menu with 'User Interface' expanded, showing 'Rename Tabs and Labels' and 'Tabs'. The main content area is titled 'SETUP Tabs' and includes a description: 'You can create new custom tabs to extend Salesforce functionality or to build new application functionality. Custom Object tabs look and behave like the standard tabs provided with Salesforce. Web tabs allow you to embed external web applications and content within the Salesforce window. Visualforce tabs allow you to embed Visualforce pages. Lightning Component tabs allow you to add Lightning components to the navigation menu in Lightning Experience and the mobile app. Lightning Page tabs allow you to add Lightning Pages to Lightning Experience and the mobile app.'

The 'Custom Object Tabs' section shows a table with the following data:

Action	Label	Tab Style	Description
Edit Del	Billing Process	Laptop	
Edit Del	consumer	Laptop	
Edit Del	Laptop Bookings	Laptop	
Edit Del	Total Landings	Laptop	

The 'Web Tabs', 'Visualforce Tabs', and 'Lightning Component Tabs' sections each show a 'New What is This?' link and a message: 'No [type] Tabs have been defined'.

Laptop rentals



The screenshot shows the Salesforce Setup interface for the Lightning Experience App Manager. The left sidebar contains a search bar with 'app' and a navigation menu with 'Salesforce Mobile App' expanded, showing 'Data', 'Mass Transfer Approval Requests', 'Apps', 'AppExchange Marketplace', 'Connected Apps', 'External Client Apps', 'OAuth Usage', 'Settings', and 'Lightning Bolt'. The main content area is titled 'SETUP Lightning Experience App Manager' and includes a table with 24 items.

The table has the following columns: App Name, Developer Name, Description, Last Modified Date, App Type, and Visibility. The data is as follows:

App Name	Developer Name	Description	Last Modified Date	App Type	Visibility
7 Community	Community	Salesforce CRM Communities	26/10/2024, 10:04 am	Classic	✓
8 Content	Content	Salesforce CRM Content	26/10/2024, 10:04 am	Classic	✓
9 Data Manager	DataManager	Use Data Manager to view limits, monitor usage, and manage recipes.	26/10/2024, 10:04 am	Lightning	✓
10 Digital Experiences	SalesforceCMS	Manage content and media for all of your sites.	26/10/2024, 10:04 am	Lightning	✓
11 LAPTOP RENTALS	LAPTOP_RENTALS		26/10/2024, 11:51 am	Lightning	✓
12 Lightning Usage App	LightningInstrumentation	View Adoption and Usage Metrics for Lightning Experience	26/10/2024, 10:04 am	Lightning	✓
13 Marketing CRM Classic	Marketing	Track sales and marketing efforts with CRM objects.	26/10/2024, 10:04 am	Classic	✓
14 Platform	Platform	The fundamental Lightning Platform	26/10/2024, 10:04 am	Classic	✓
15 Queue Management	QueueManagement	Create and manage queues for your business.	26/10/2024, 10:04 am	Lightning	✓
16 Sales	Sales	The world's most popular sales force automation (SFA) solution	26/10/2024, 10:04 am	Classic	✓
17 Sales	LightningSales	Manage your sales process with accounts, leads, opportunities, and more	26/10/2024, 10:04 am	Lightning	✓
18 Sales Console	LightningSalesConsole	(Lightning Experience) Lets sales reps work with multiple records on one screen	26/10/2024, 10:04 am	Lightning	✓
19 Salesforce Chatter	Chatter	The Salesforce Chatter social network, including profiles and feeds	26/10/2024, 10:04 am	Classic	✓

lightning App

vitb-a-dev-ed.develop.lightning.force.com/lightning/setup/null/page?address=%2Fp%2Fdependency%2FeditDependencyUI%2F...

Setup Home Object Manager

app

Salesforce Mobile App

Data

Mass Transfer Approval Requests

Apps

App Manager

AppExchange Marketplace

Connected Apps

Connected Apps OAuth Usage

Manage Connected Apps

External Client Apps

External Client App Manager

OAuth Usage

Settings

Lightning Bolt

Flow Category

Lightning Bolt Solutions

SETUP

Save Cancel Preview

Controlling Field Laptop names

Dependent Field core type

Instructions

- Double click on a cell to toggle its visibility for the Controlling Field value shown in the column heading.
- To change multiple cells at once, select multiple cells and then click the Include Values or Exclude Values button to change the visibility of all selected cells at once.
- Use SHIFT + click to select a range of adjacent cells. Use CTRL + click to select multiple cells that are not adjacent.
- Use the Preview button to test the results.

Legend

Excluded Value

Included Value

Click button to include or exclude selected values from the dependent picklist:

Include Values Exclude Values

Laptop names:	Dell	Acer	HP	Showing Columns: 1 - 4 (of 4) < Previous Next > View All
core type:	core i3	core i3	core i3	core i3
	core i5	core i5	core i5	core i5
	core i7	core i7	core i7	core i7
	Bionic chip	Bionic chip	Bionic chip	Bionic chip

Click button to include or exclude selected values from the dependent picklist:

Include Values Exclude Values

Save Cancel Preview

Validation Rules

vitb-a-dev-ed.develop.lightning.force.com/lightning/setup/ObjectManager/01dM000002xV9t/ValidationRules/view

Setup Home Object Manager

consumer

Validation Rules

1 Items. Sorted by Rule Name

RULE NAME	ERROR LOCATION	ERROR MESSAGE	ACTIVE	MODIFIED BY
Phonenumberoremailblankrule	Top of Page	Please fill the phone number and email id	✓	Gonnabattula sravani, 26/10/2024, 3:00 pm

Profiles

Laptop distrib

All Reports | R

Flows | Sales

Object Mana

Profiles | Sales

dashboard1

screenshot in

+

-

o

x

vitb-a-dev-ed.develop.lightning.force.com/lightning/setup/EnhancedProfiles/page?address=%2F0edM000007ICJB

Search Setup

Setup Home Object Manager

pro

Hyperforce Assistant

Users

Profiles

Data

Feature Settings

Data.com

Decision Explorer

Functions

Marketing

Sales

Products

SETUP Profiles

Communication Subscription Consents	<input checked="" type="checkbox"/>	<input checked="" type="checkbox"/>	<input checked="" type="checkbox"/>	<input checked="" type="checkbox"/>	<input type="checkbox"/>	<input type="checkbox"/>	Locations	<input type="checkbox"/>	<input type="checkbox"/>
Communication Subscription Timings	<input checked="" type="checkbox"/>	<input checked="" type="checkbox"/>	<input checked="" type="checkbox"/>	<input checked="" type="checkbox"/>	<input type="checkbox"/>	<input type="checkbox"/>	Party Consents	<input checked="" type="checkbox"/>	<input type="checkbox"/>
Contacts	<input checked="" type="checkbox"/>	<input checked="" type="checkbox"/>	<input checked="" type="checkbox"/>	<input checked="" type="checkbox"/>	<input type="checkbox"/>	<input type="checkbox"/>	Push Topics	<input checked="" type="checkbox"/>	<input type="checkbox"/>
Contact Point Addresses	<input type="checkbox"/>	<input type="checkbox"/>	<input type="checkbox"/>	<input type="checkbox"/>	<input type="checkbox"/>	<input type="checkbox"/>	Sellers	<input checked="" type="checkbox"/>	<input type="checkbox"/>
Contact Point Consents	<input checked="" type="checkbox"/>	<input checked="" type="checkbox"/>	<input checked="" type="checkbox"/>	<input checked="" type="checkbox"/>	<input type="checkbox"/>	<input type="checkbox"/>	Streaming Channels	<input checked="" type="checkbox"/>	<input type="checkbox"/>
Contact Point Emails	<input checked="" type="checkbox"/>	<input checked="" type="checkbox"/>	<input checked="" type="checkbox"/>	<input checked="" type="checkbox"/>	<input type="checkbox"/>	<input type="checkbox"/>	User External Credentials	<input type="checkbox"/>	<input type="checkbox"/>

Custom Object Permissions

	Basic Access				Data Administration			Basic Access				Data Administration	
	Read	Create	Edit	Delete	View All	Modify All		Read	Create	Edit	Delete	View All	Modify All
Billing Process	<input checked="" type="checkbox"/>	<input checked="" type="checkbox"/>	<input checked="" type="checkbox"/>	<input checked="" type="checkbox"/>	<input type="checkbox"/>	<input type="checkbox"/>	Laptop Bookings	<input checked="" type="checkbox"/>	<input checked="" type="checkbox"/>	<input checked="" type="checkbox"/>	<input checked="" type="checkbox"/>	<input type="checkbox"/>	<input type="checkbox"/>
consumer	<input checked="" type="checkbox"/>	<input checked="" type="checkbox"/>	<input checked="" type="checkbox"/>	<input checked="" type="checkbox"/>	<input type="checkbox"/>	<input type="checkbox"/>	Total Laptops	<input checked="" type="checkbox"/>	<input checked="" type="checkbox"/>	<input checked="" type="checkbox"/>	<input checked="" type="checkbox"/>	<input type="checkbox"/>	<input type="checkbox"/>

Session Settings

Session Times Out After2 hours of inactivity

Session Security Level Required at Login

Password Policies

User passwords expire in90 days

Enforce password history3 passwords remembered

Minimum password length8

Password complexity requirementMust include alpha and numeric characters

Password question requirementCannot contain password

Maximum invalid login attempts10

Lockout effective period15 minutes

26-10-2024

21:54

Laptop distrib

All Reports | R

Flows | Sales

Object Mana

Profiles | Sales

dashboard1

screenshot in

+

-

o

x

vitb-a-dev-ed.develop.lightning.force.com/lightning/setup/EnhancedProfiles/page?address=%2F0edM000007iD0j

Search Setup

Setup Home Object Manager

pro

Hyperforce Assistant

Users

Profiles

Data

Feature Settings

Data.com

Decision Explorer

Functions

Marketing

Sales

Products

SETUP Profiles

Inventory Reservations	<input type="checkbox"/>	<input type="checkbox"/>	<input type="checkbox"/>	<input type="checkbox"/>	<input type="checkbox"/>	<input type="checkbox"/>
------------------------	--------------------------	--------------------------	--------------------------	--------------------------	--------------------------	--------------------------

Custom Object Permissions

	Basic Access				Data Administration			Basic Access				Data Administration	
	Read	Create	Edit	Delete	View All	Modify All		Read	Create	Edit	Delete	View All	Modify All
Billing Process	<input checked="" type="checkbox"/>	<input checked="" type="checkbox"/>	<input checked="" type="checkbox"/>	<input checked="" type="checkbox"/>	<input checked="" type="checkbox"/>	<input checked="" type="checkbox"/>	Laptop Bookings	<input checked="" type="checkbox"/>	<input checked="" type="checkbox"/>	<input checked="" type="checkbox"/>	<input checked="" type="checkbox"/>	<input checked="" type="checkbox"/>	<input checked="" type="checkbox"/>
consumer	<input checked="" type="checkbox"/>	<input type="checkbox"/>	<input checked="" type="checkbox"/>	<input checked="" type="checkbox"/>	<input checked="" type="checkbox"/>	<input checked="" type="checkbox"/>	Total Laptops	<input checked="" type="checkbox"/>	<input checked="" type="checkbox"/>	<input checked="" type="checkbox"/>	<input checked="" type="checkbox"/>	<input checked="" type="checkbox"/>	<input checked="" type="checkbox"/>

Session Settings

Session Times Out After2 hours of inactivity

Session Security Level Required at Login

Password Policies

User passwords expire in90 days

Enforce password history3 passwords remembered

Minimum password length8

Password complexity requirementMust include alpha and numeric characters

Password question requirementCannot contain password

Maximum invalid login attempts10

Lockout effective period15 minutes

Obscure secret answer for password resets☐

Require a minimum 1 day password lifetime☐

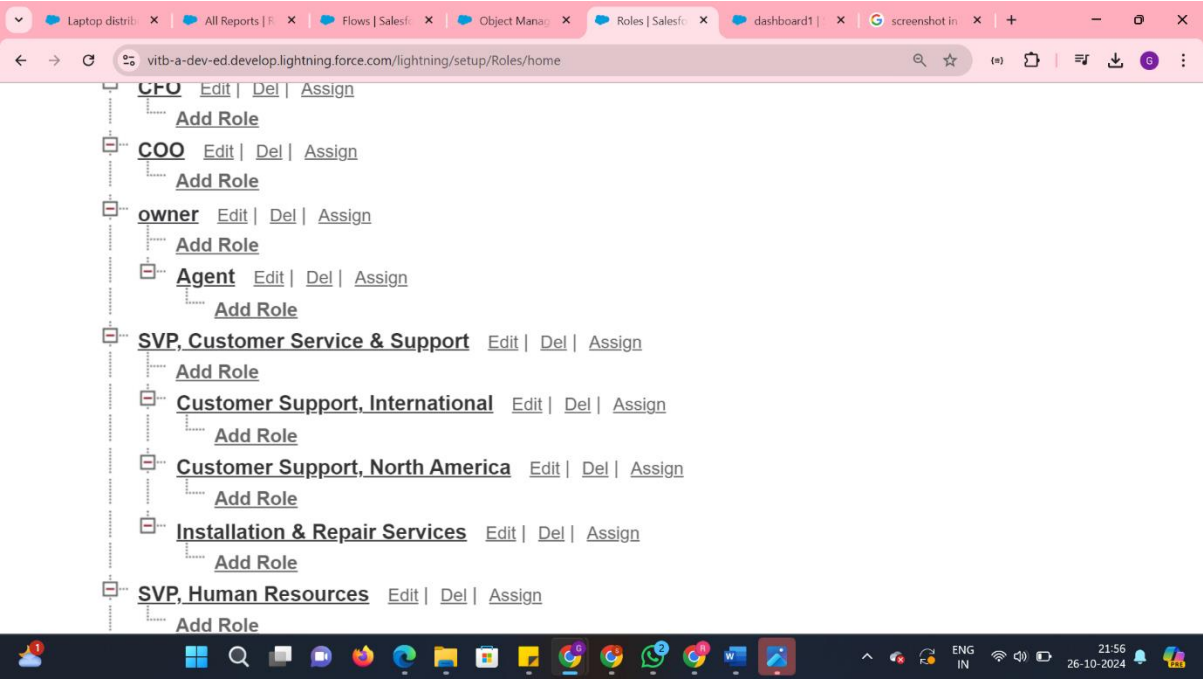
Don't immediately expire links in forgot password emails☐

Edit Clone Delete View Users

26-10-2024

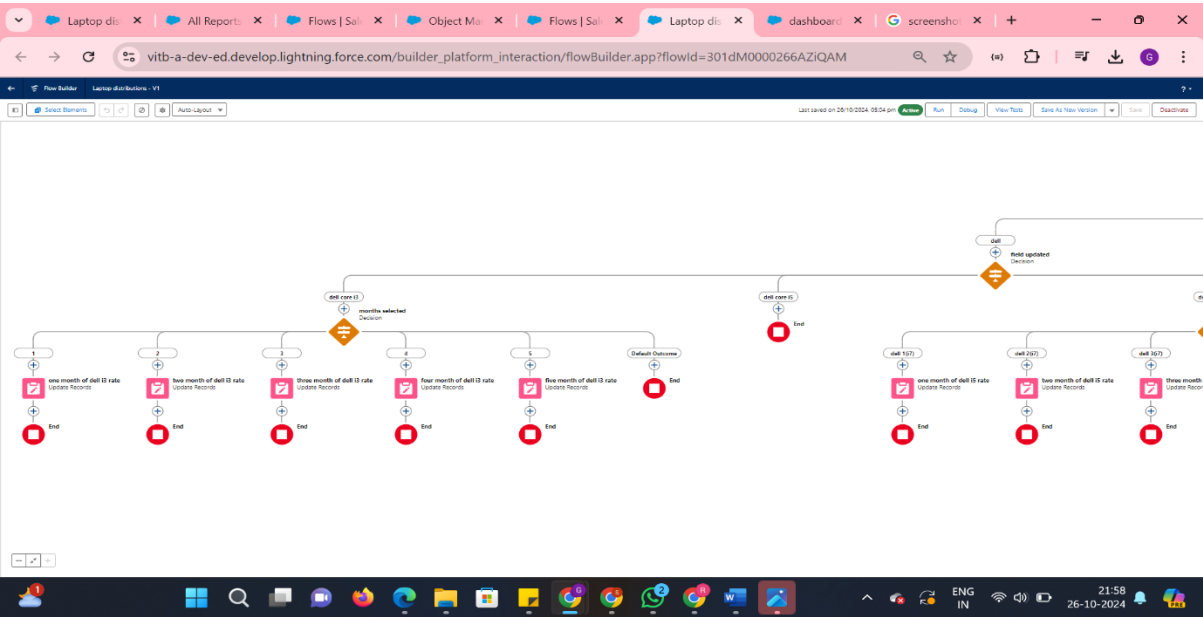
21:55

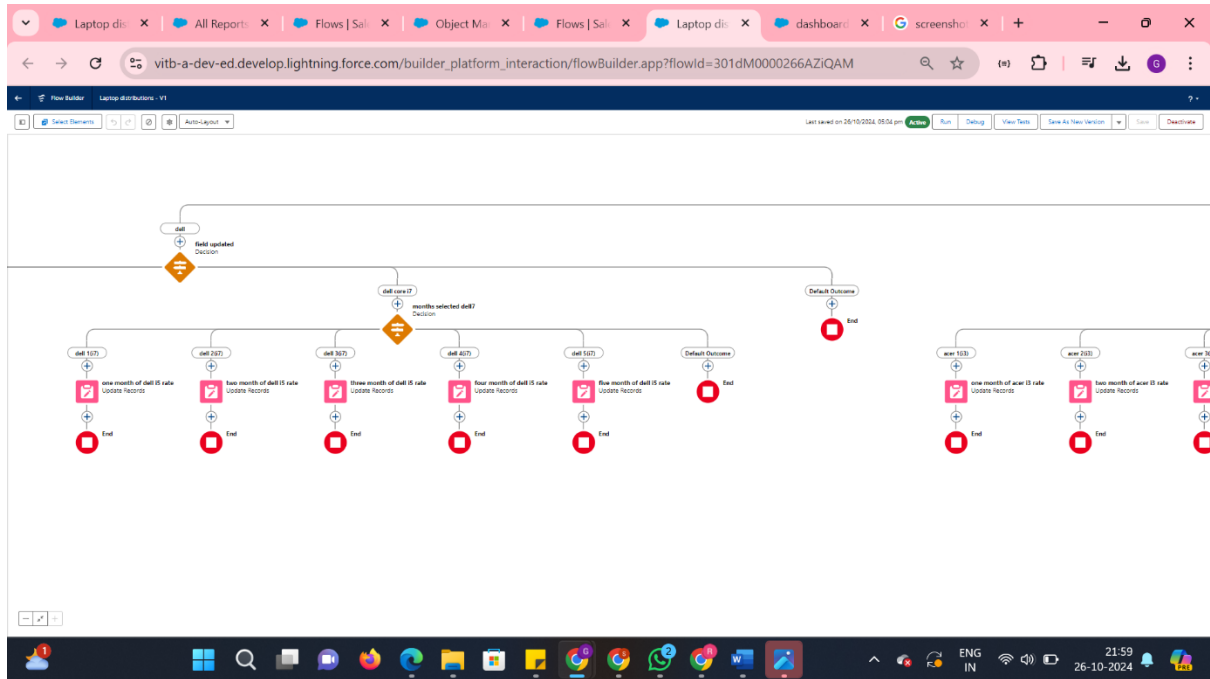
Roles



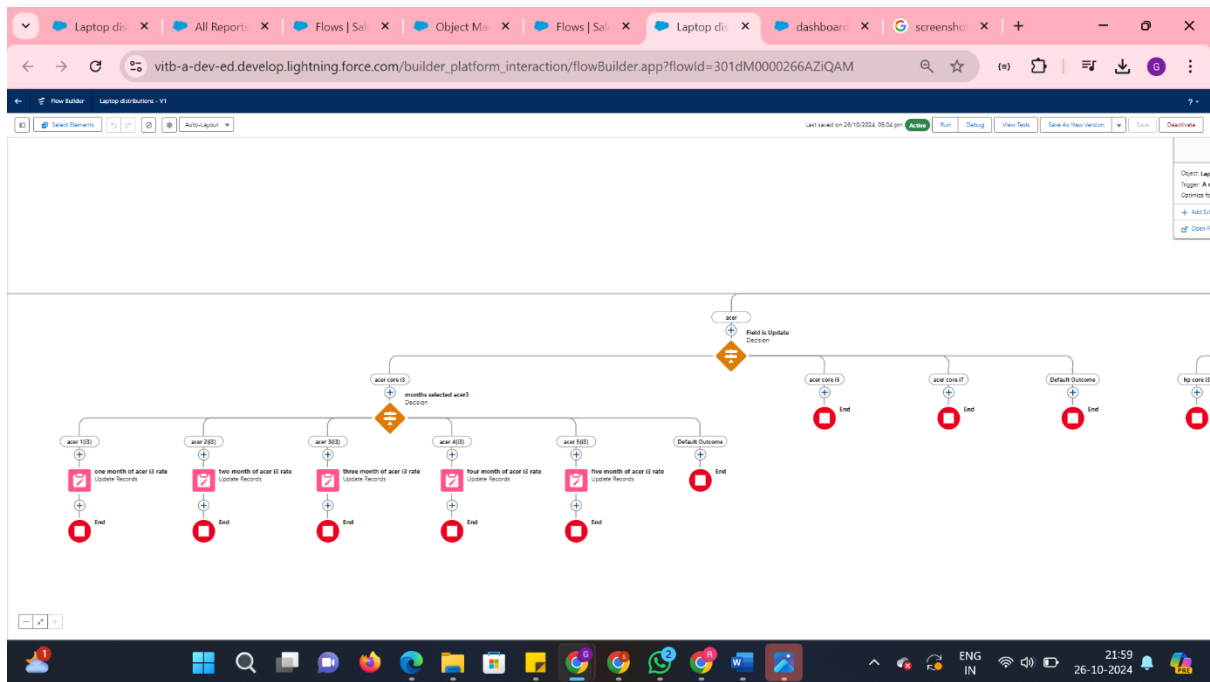
Flows

a Flow on dell laptop

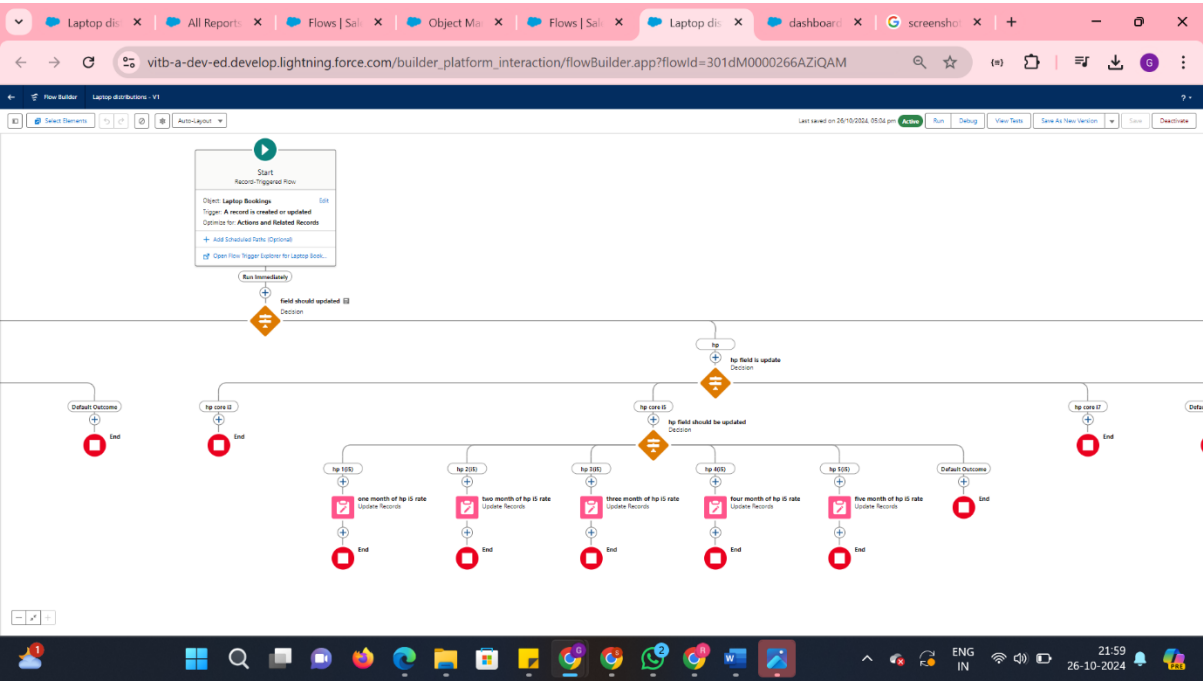




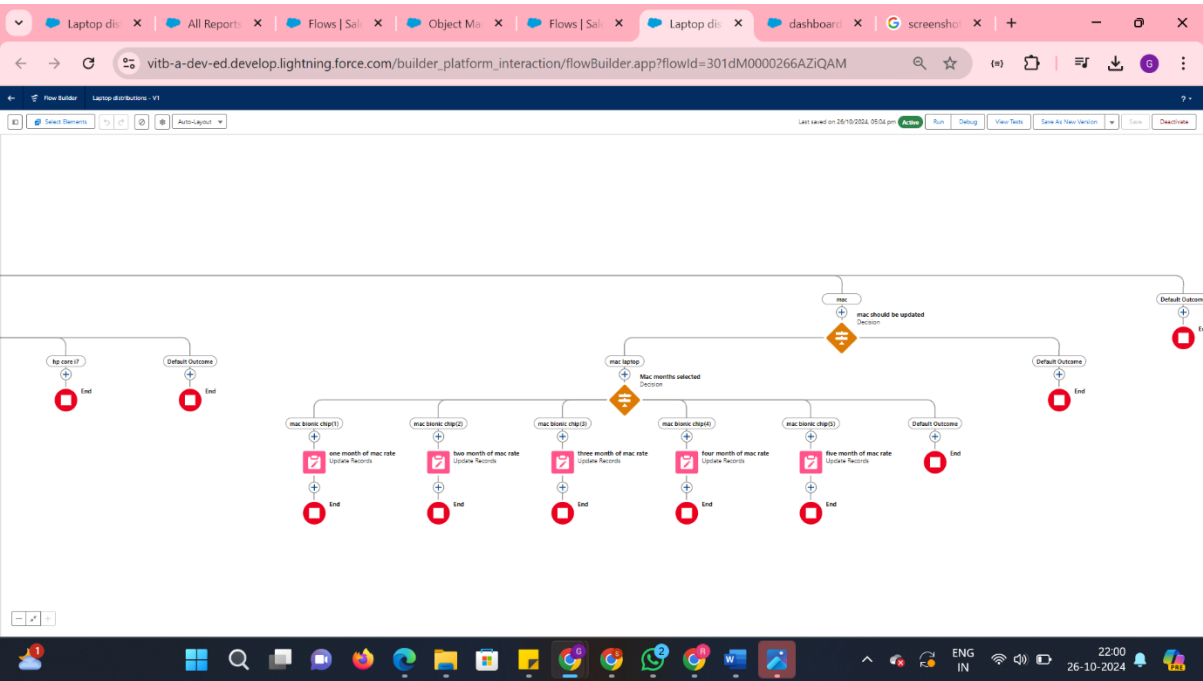
Flow on Acer laptop



Flow on Hp laptop



Flow on Mac laptop



vitb-a-dev-ed.develop.lightning.force.com/lightning/o/Total_Laptops_c/list?filterName=__Recent

LAPTOP RENTALS

Total Laptops

Recently Viewed

6 items • Updated a few seconds ago

Search this list...

	Total Laptops	
1	<input type="checkbox"/> mac2	
2	<input type="checkbox"/> dell2	
3	<input type="checkbox"/> hp	
4	<input type="checkbox"/> mac	
5	<input type="checkbox"/> dell	
6	<input type="checkbox"/> acer	

Windows taskbar: 22:06 26-10-2024

vitb-a-dev-ed.develop.lightning.force.com/lightning/o/Laptop_Bookings_c/list?filterName=__Recent

LAPTOP RENTALS

Laptop Bookings

Recently Viewed

7 items • Updated a few seconds ago

Search this list...

	Laptop Bookings	
1	<input type="checkbox"/> dell2	
2	<input type="checkbox"/> mac2	
3	<input type="checkbox"/> hp	
4	<input type="checkbox"/> hp2	
5	<input type="checkbox"/> mac	
6	<input type="checkbox"/> dell	
7	<input type="checkbox"/> acer	

Windows taskbar: 22:06 26-10-2024

vitb-a-dev-ed.develop.lightning.force.com/lightning/o/consumer_c/list?filterName=_Recent

consumer

Recently Viewed

6 items • Updated a few seconds ago

	consumer_name	
1	mac2	
2	dell2	
3	mac	
4	dell	
5	acer1	
6	hp1	

vitb-a-dev-ed.develop.lightning.force.com/lightning/o/Report/home?queryScope=mr

Reports

Recent

1 item

REPORTS	Report Name	Description	Folder	Created By	Created On	Subscribed
Recent	consumer with Laptop Bookings and total		Private Reports	Gonnabattula sravani	26/10/2024, 6:59 pm	✓

Created by Me

Private Reports

Public Reports

All Reports

FOLDERS

All Folders

Created by Me

Shared with Me

FAVORITES

All Favorites

Report: consumer with Laptop Bookings and Total Laptops
consumer with Laptop Bookings and total

Total Records: 7 Total Total No Of Laptops: Laptop...: 293 Total Amount: ₹18,499

types of versions	Laptop Bookings: Laptop Bookings	consumer: Owner Name	Total No Of Laptops: Laptops Available	Laptop names	core type	Amount
basic (1)	acer	Gonnabattula sravani	49	Acer	core i3	₹900
Subtotal			49			₹900
intermediate (2)	hp	Gonnabattula sravani	48	Hp	core i3	₹1,000
	dell	Gonnabattula sravani	49	Dell	core i3	₹1,000
Subtotal			97			₹2,000
high (4)	hp2	Gonnabattula sravani	48	Hp	core i5	₹3,400
	mac2	Gonnabattula sravani	49	Mac	Bionic chip	₹8,500
	dell2	Gonnabattula sravani	49	Dell	core i5	₹1,999
	mac	Gonnabattula sravani	49	Mac	Bionic chip	₹1,700
Subtotal			195			₹15,599
Total (7)			293			₹18,499

Row Counts: ☒ Detail Rows: ☒ Subtotals: ☒ Grand Total: ☒

