

Logistics & Shipping Insights Dashboard

13.37

Average of Discount_o...

10,999

Total Deliveries

3

Average of Customer_r...

Product_Importance

All

Warehouse_block

All

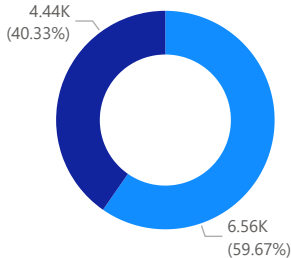
Reached.on.Time_Y.N

All

Mode_of_Shipment

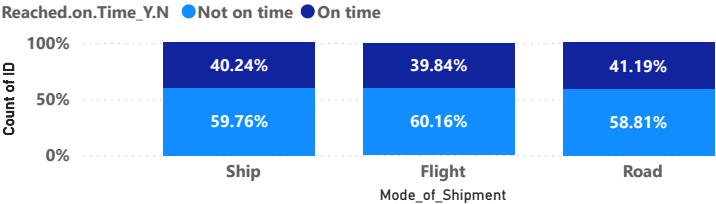
All

On-Time vs Delayed Deliveries

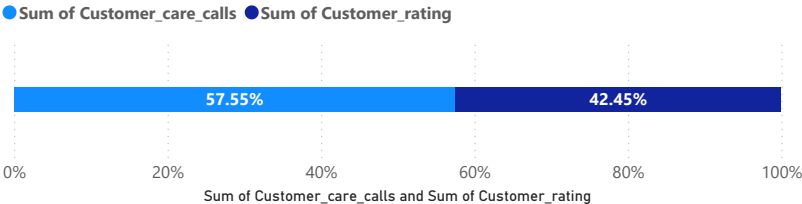


Reach... ● Not on time ● On time

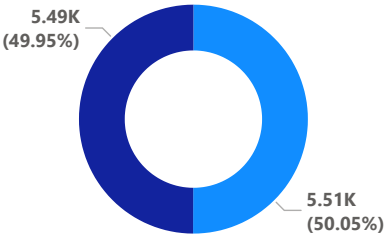
Shipment Mode and Delivery Timeliness



Impact of Customer Care Calls on Ratings



Customer Distribution by Gender



Gender ● Female ● Male