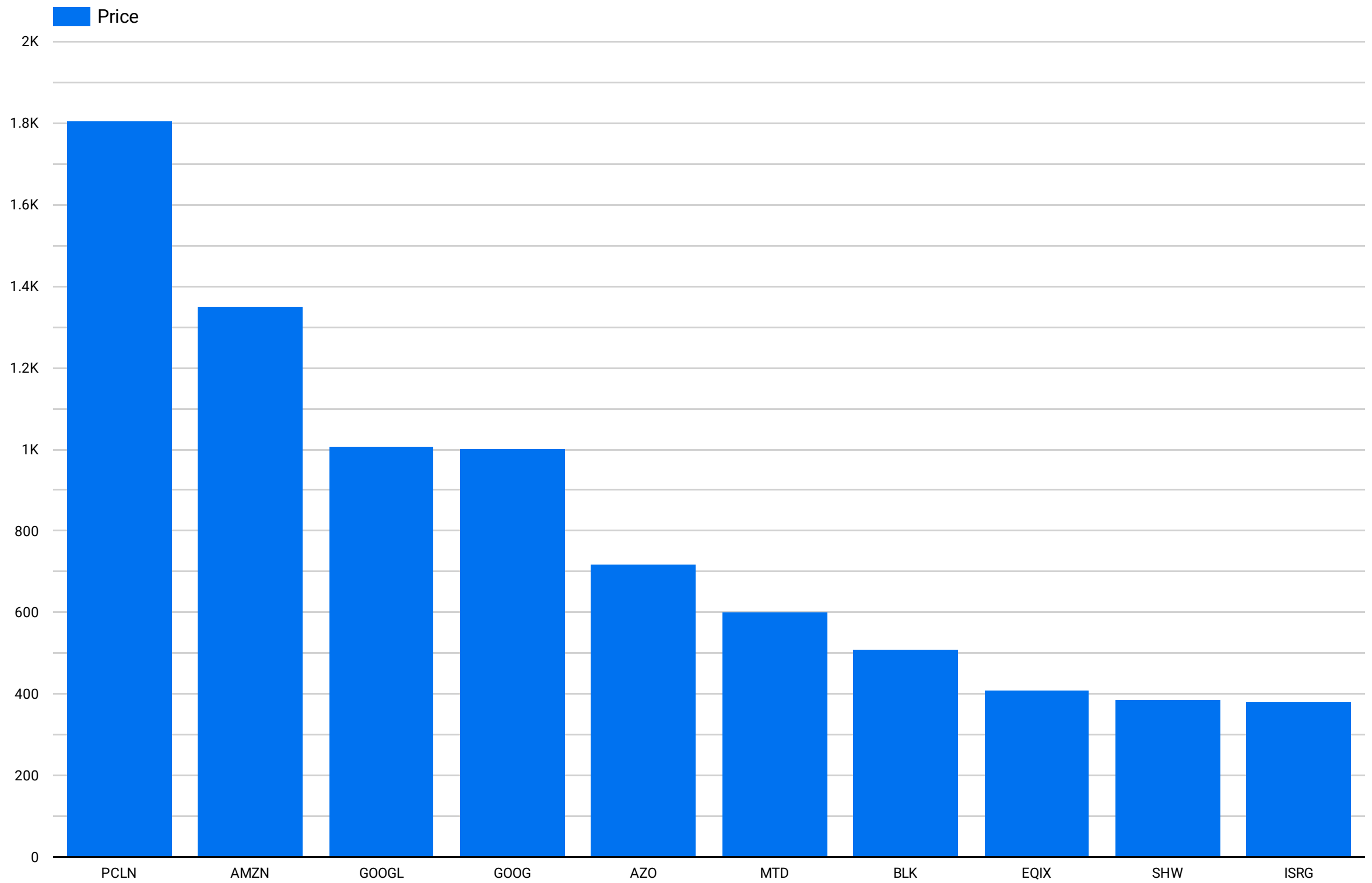
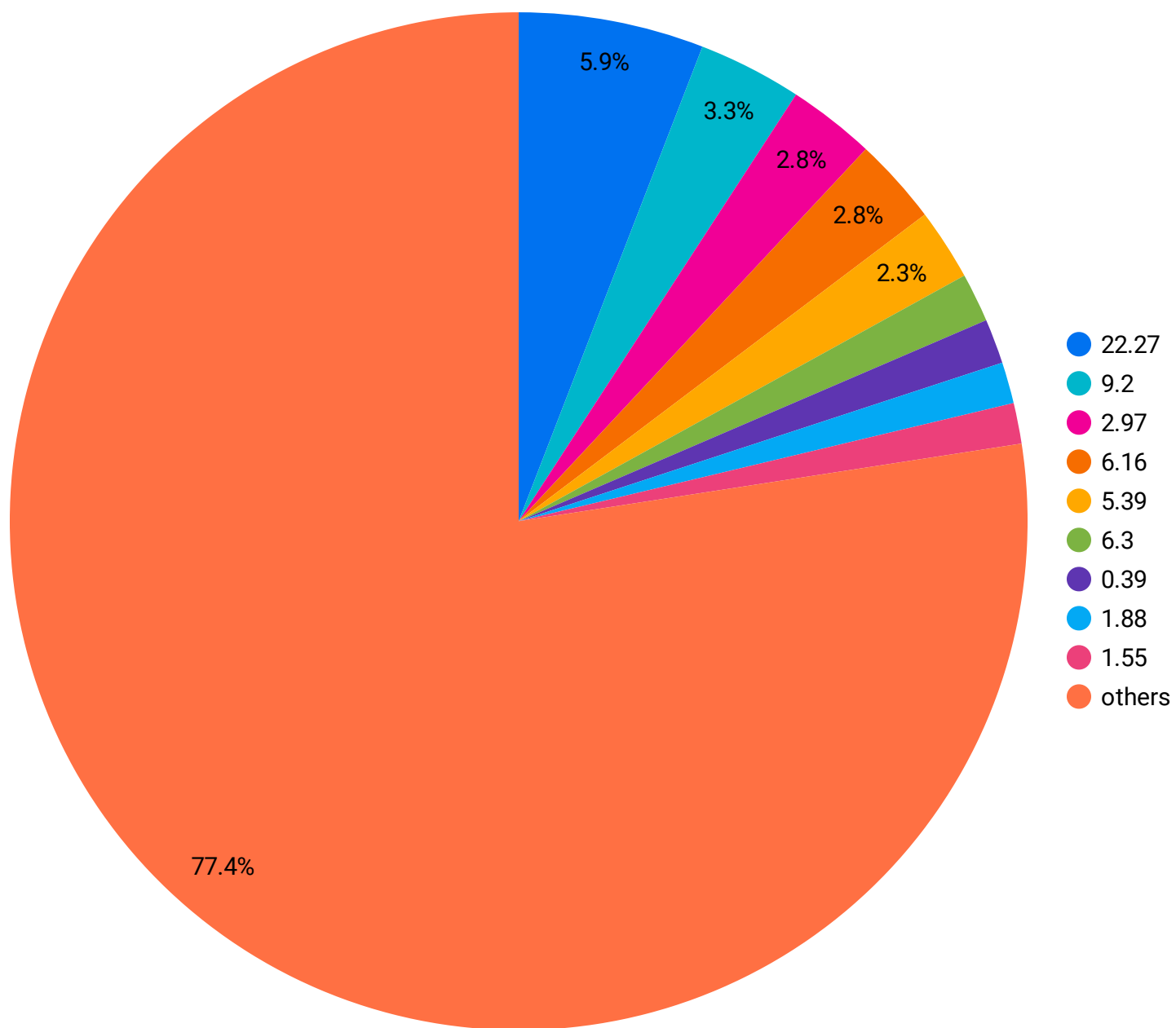
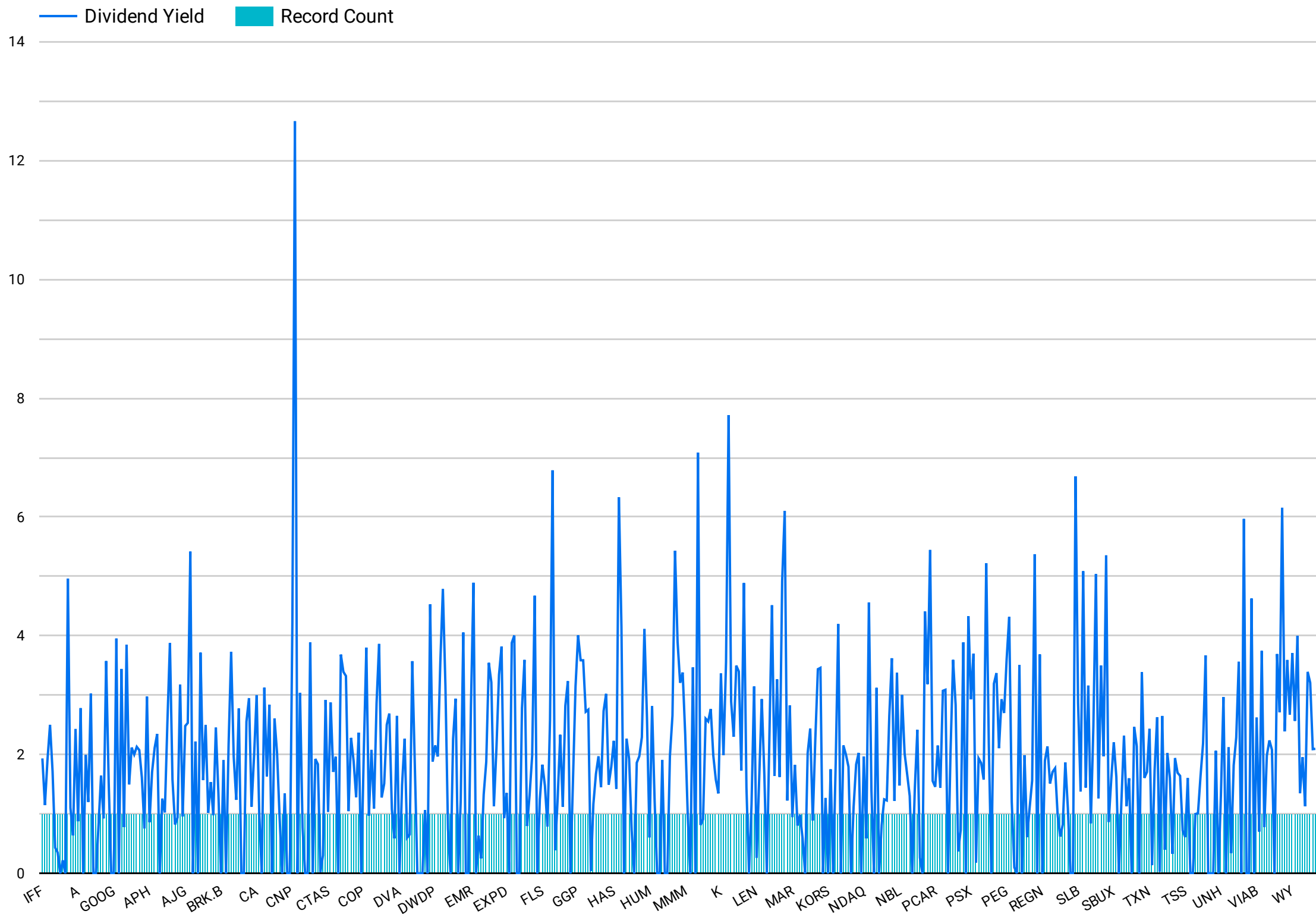


	Symbol	Record Count ▾	52 Week High	52 Week Low
1.	IFF	1	116.3	11.3
2.	AOS	1	48.93	6.0
3.	ABT	1	42.28	1.0
4.	ABBV	1	60.05	12.0
5.	ACN	1	114.82	1.0
6.	ATVI	1	38.93	7.0
7.	AYI	1	142	22.0
8.	ADBE	1	114.45	20.0
9.	AAP	1	78.81	16.0
10.	AMD	1	9.7	1.0
11.	AES	1	10	1.0
12.	AET	1	119.51	1.0
13.	AMG	1	148.81	1.0
14.	AFL	1	68.8	9.0
15.	A	1	49.23	1.0
16.	APD	1	133.63	17.0
17.	AKAM	1	44.65	6.0
18.	ALK	1	59.25	10.0
19.	ALB	1	90.35	14.0
20.	ARE	1	106.89	13.0
21.	ALXN	1	96.18	14.0
22.	ALGN	1	92.61	28.0
23.	ALLE	1	66.72	8.0
24.	AGN	1	160.07	2.0







Name / Record Count									
Price	Earnings/Share	52 Week Low	EBITDA	TechnipFMC	Franklin Re...	Federal Rea...	PACCAR Inc.	T. Rowe Pri...	Quest D
62.49	2.51	68.83	5162000000	-	-	-	-	-	
	1.79	69.56	789517000	-	-	-	-	-	
169.28	7.27	203.63	1501301000	-	-	-	-	-	
	2.94	198.73	478307000	-	-	-	-	-	
127.76	5.33	150.4	1295000000	-	-	-	-	-	
	4.14	140.5	2848600000	-	-	-	-	-	
84.44	2.05	93.62	1671700000	-	-	-	-	-	
	-28.01	95.93	0	-	-	-	-	-	
60.38	4.1	70.48	2648729000	-	-	-	-	-	
	4.5	75.585	0	-	-	-	-	-	
62.82	2.43	72.18	409832000	-	-	-	-	-	
	2.32	77.26	845468000	-	-	-	-	-	
98.54	5.88	121.65	1506642000	-	-	-	-	-	
	5.23	114.27	0	-	-	-	-	-	
96.2	5.15	109.06	1513291000	-	-	-	-	-	
	4.92	108.91	0	-	-	-	-	-	
70.55	2.08	88	305085000	-	-	-	-	-	
	4.91	84	11704000000	-	-	-	-	-	
24	1.98	33.73	2446000000	-	-	-	-	-	
	-2.23	29.78	1774000000	-	-	-	-	-	
51.07	2.73	58.25	0	-	-	-	-	-	
	2.74	55.99	0	-	-	-	-	-	
29.1	0	35	540167833.4	1	-	-	-	-	
38	3	47.65	2711300000	-	1	-	-	-	