

# Coffee Quality Analysis



## Dashboard Display

Average score

83.71

Aroma Average

7.72

Flavor Average

7.74

sample count

207

Country of...

- ☐ Brazil
- ☐ Colombia
- ☐ Costa Rica

Processing Meth...

- ☐ Anaerobico 1000h
- ☐ Double Anaerobic ...

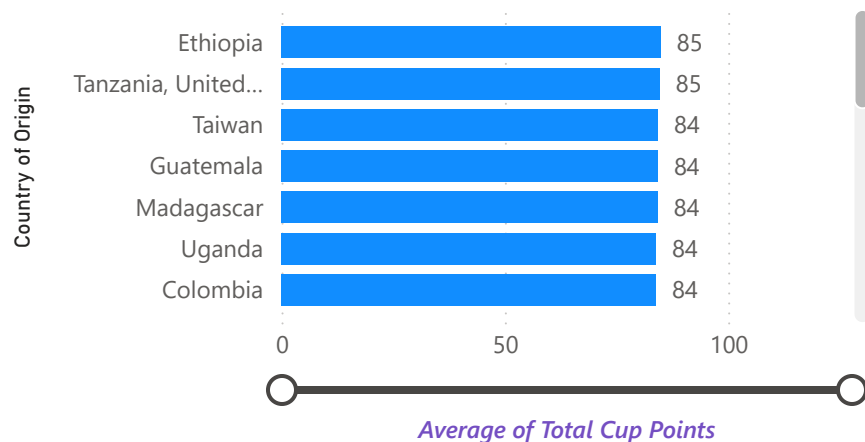
Harvest Year

- ☐ 2017 / 2018
- ☐ 2018 / 2019
- ☐ 2021
- ☐ ---

Variety

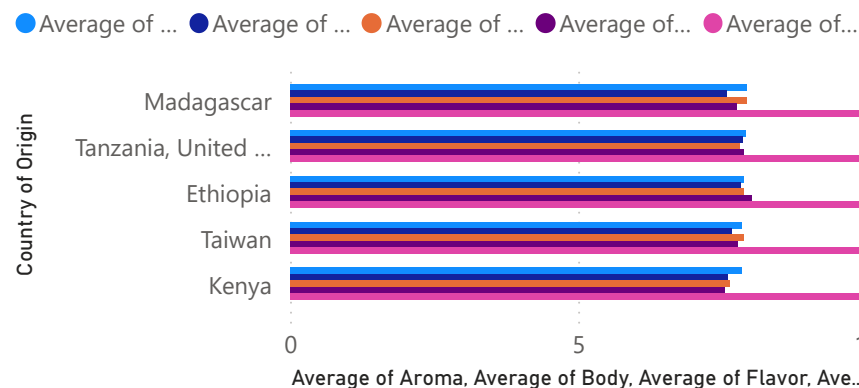
- ☐ Bourbon
- ☐ Bourbon Sidra

## Average of Total Cup Points by Country of Origin



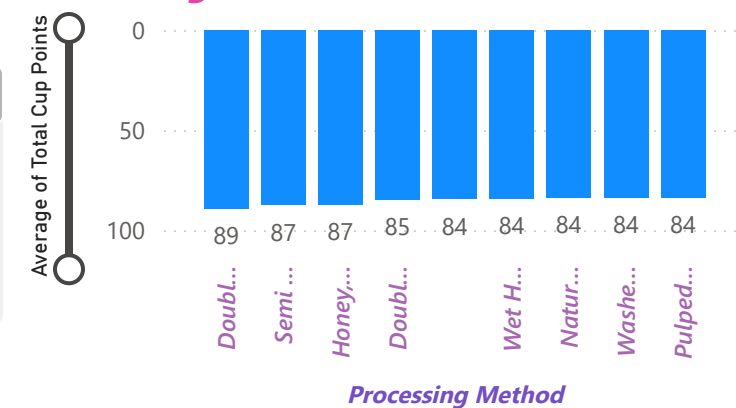
## Coffee Quality by Country

## Average of Aroma, Body, Flavor, Acidity, Sweetness by Country of Origin



## Sensory Scores Comparison

## Average of Total Cup Points by Processing Method



## Processing Method vs Quality

## Defect Impact on Quality

