

Sum of Sales and Sum of Profit by Category

719.05K✓

Goal: 122.49K
(+487.02%)

Profit

122.49K

Sum of Profit

Sales

719.05K

Sum of Sales

Quantity's

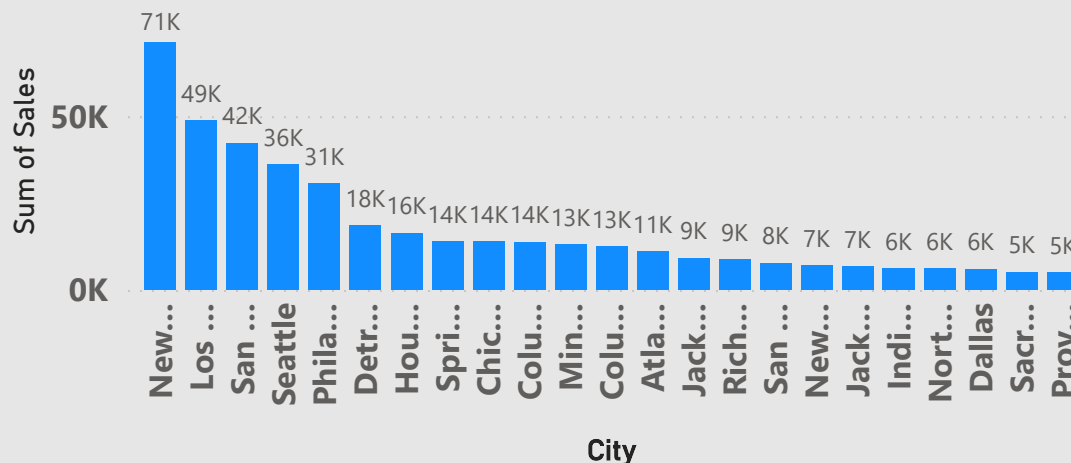
23K

Sum of Quantity



Amazon Sales Data

Sum of Sales by City



Category

Category

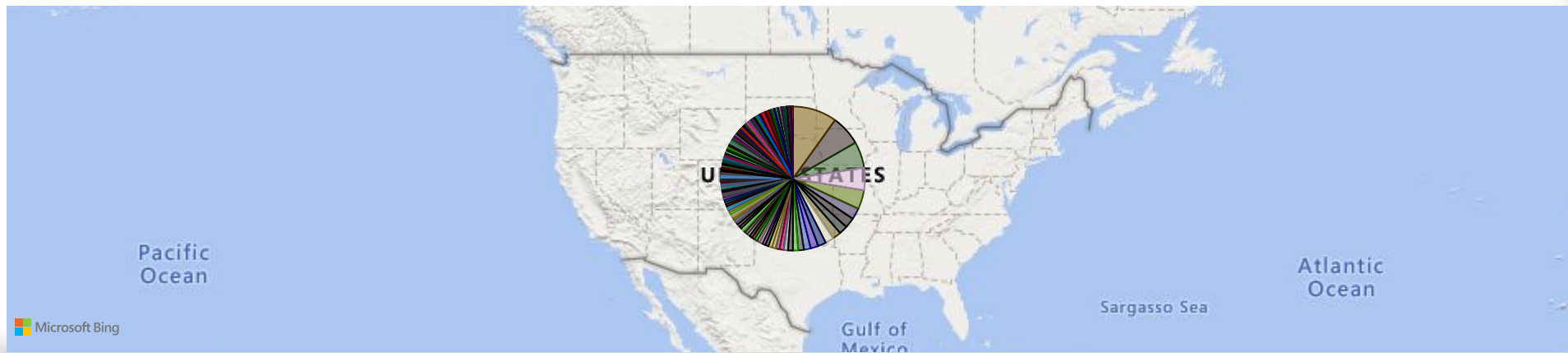
☐ Furniture

☒ Office Supplies

☐ Technology

Sum of Sales by Country/Region and City

City ● Abe... ● Abil... ● Akron ● Alb... ● Alex... ● Allen ● Alle... ● Alto... ● Am... ● Ana... ● And...

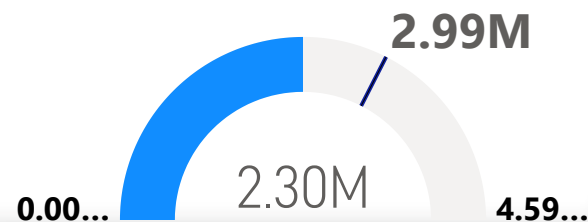




Amazon Sales Data



Sum of Sales and Target value




Sum of Sales and Target value by All Category

836.15K

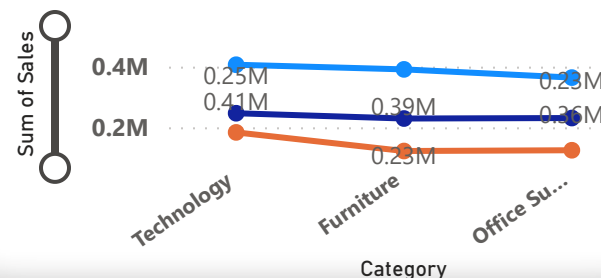
Goal: 1.09M (-23.08%)

Sum of Profit by Product Name

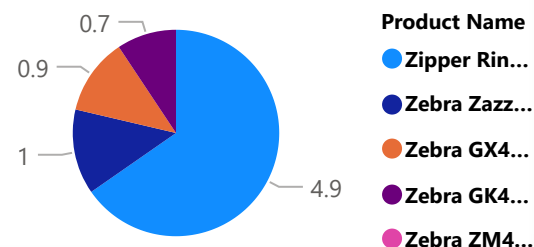


Sum of Sales by Category and Segment

Segment Consumer Corporate Home Office

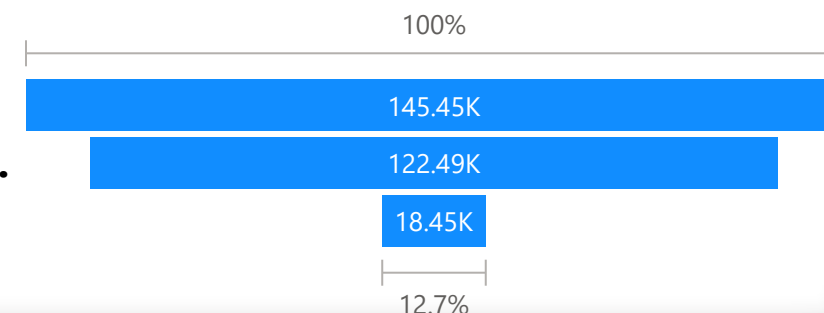


Sum of Discount by Product Name (top 5)

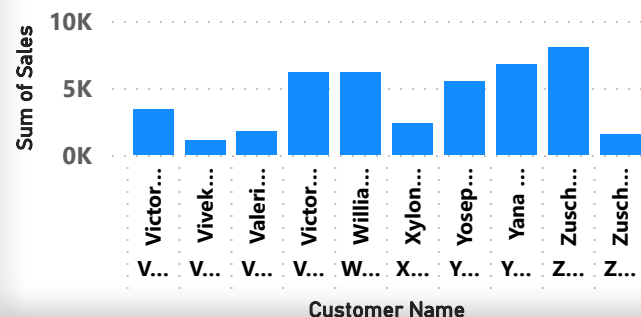


Sum of Profit by Category

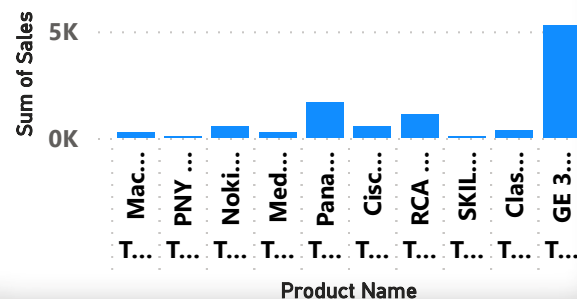
Technology
Office Suppl...
Furniture



Sum of Sales by Customer ID and Customer Name (Top 10)



Sum of Sales by Product ID and Product Name (Top 10)



Sum of Sales by Category

Technology
Furniture
Office Supplies

