

Cucumber Report

19 Dec 2023, 12:05:02

Start : Dec 19, 12:00:08.649 pm

End : Dec 19, 12:04:58.208 pm

Duration : 4 m 49.559 s

Features

Scenarios

Steps

PASSED - 0

FAILED - 3

SKIPPED - 0

PASSED - 2

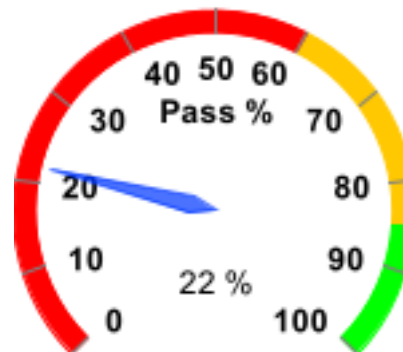
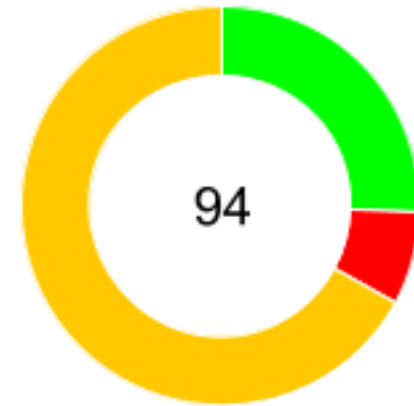
FAILED - 7

SKIPPED - 0

PASSED - 24

FAILED - 7

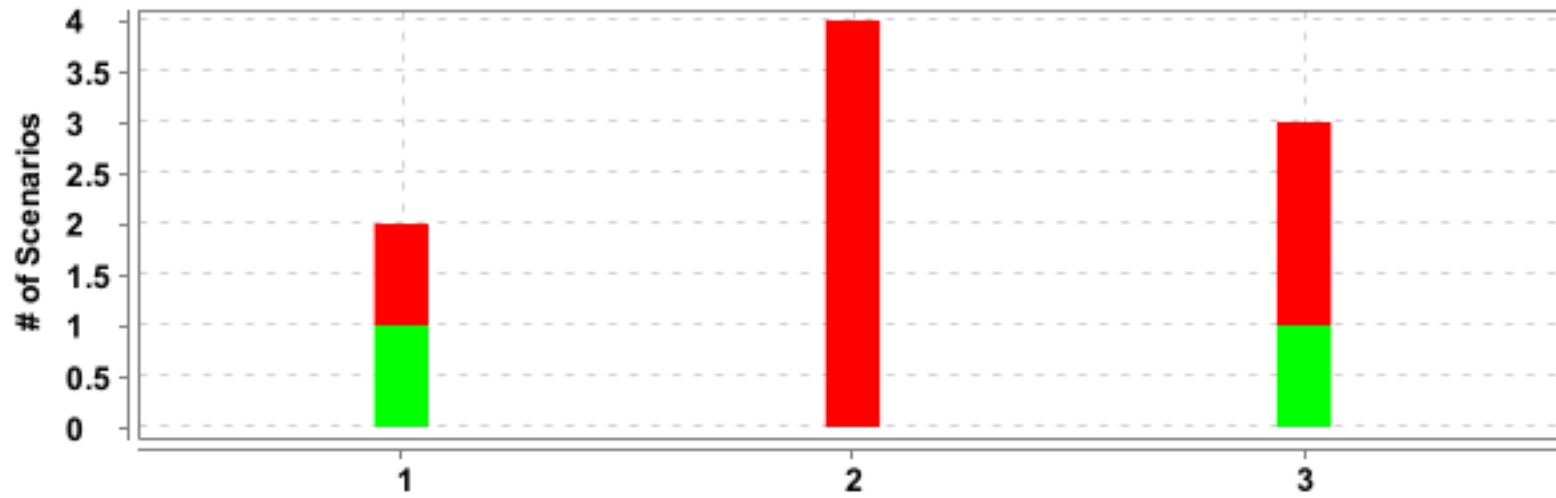
SKIPPED - 63



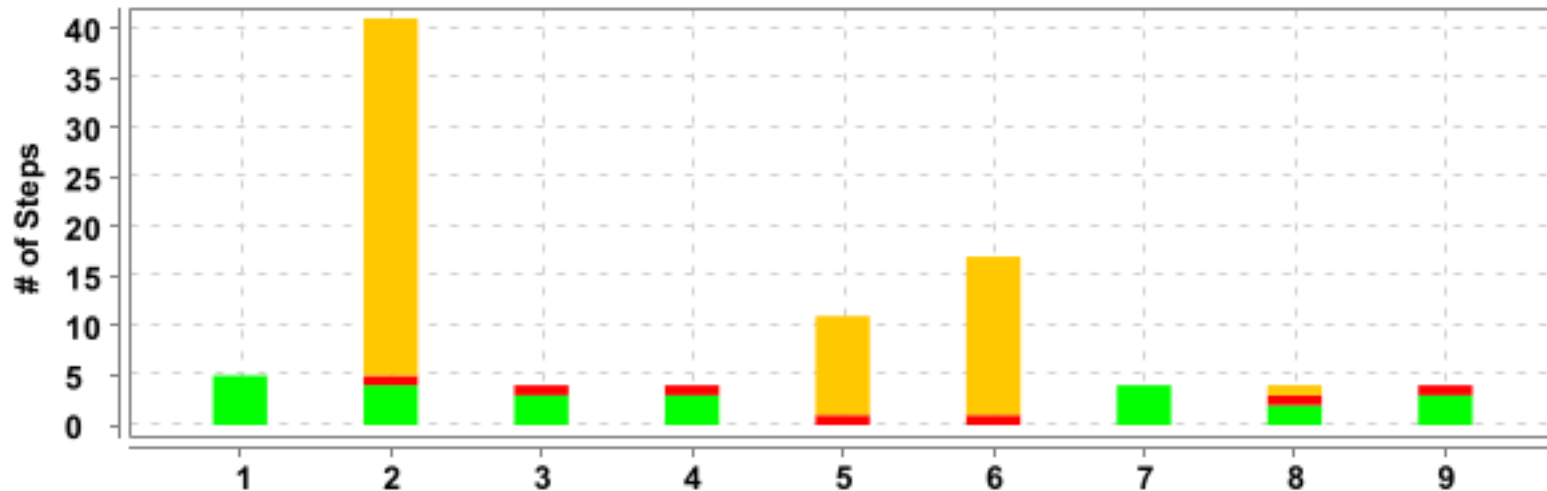
Feature		Scenario				Step			
Name	Duration	T	P	F	S	T	P	F	S
<u>Laptops and Notebook page test cases</u>	44.288 s	2	1	1	0	46	9	1	36
<u>Account Login Page</u>	2 m 44.086 s	4	0	4	0	36	6	4	26
<u>Top Menu Functionality</u>	1 m 21.149 s	3	1	2	0	12	9	2	1

#	Feature Name	Scenario Name
1	<u>Laptops and Notebook page test cases</u>	<u>Verify that user place order successfully</u>
2	<u>Account Login Page</u>	<u>Verify user should navigate to Login Page successfully</u>
3		<u>Verify user should navigate to Login Page successfully</u>
4		<u>Verify That User Should Login And Logout Successfully</u>
5		<u>User should register account successfully</u>
6	<u>Top Menu Functionality</u>	<u>Verify user should navigate to Laptops and Notebooks Page successfully</u>
7		<u>Verify user should navigate to Components Page successfully</u>

TAG	Scenario				Feature			
Name	T	P	F	S	T	P	F	S
@author-Amruta	2	1	1	0	1	0	1	0
@regression	9	2	7	0	3	0	3	0
@sanity	3	2	1	0	3	0	3	0
@Smoke	1	0	1	0	1	0	1	0
@Sanity	1	0	1	0	1	0	1	0
@smoke	4	1	3	0	2	0	2	0
@author_Amruta	7	1	6	0	2	0	2	0


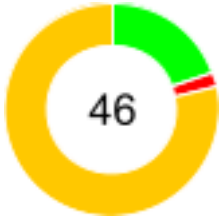


#	Feature Name	T	P	F	S	Duration
1	<u>Laptops and Notebook page test cases</u>	2	1	1	0	44.288 s
2	<u>Account Login Page</u>	4	0	4	0	2 m 44.086 s
3	<u>Top Menu Functionality</u>	3	1	2	0	1 m 21.149 s

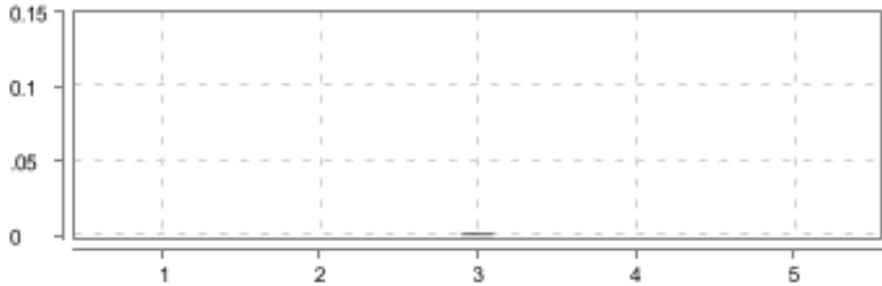



#	Feature Name	Scenario Name	T	P	F	S	Duration
1	<u>Laptops and Notebook page test cases</u>	<u>Verify that products price display High To Low successfully</u>	5	5	0	0	25.434 s
2		<u>Verify that user place order successfully</u>	41	4	1	36	18.798 s
3	<u>Account Login Page</u>	<u>Verify user should navigate to Login Page successfully</u>	4	3	1	0	1 m 0.295 s
4		<u>Verify user should navigate to Login Page successfully</u>	4	3	1	0	1 m 5.594 s
5		<u>Verify That User Should Login And Logout Successfully</u>	11	0	1	10	11.523 s
6		<u>User should register account successfully</u>	17	0	1	16	26.599 s
7	<u>Top Menu Functionality</u>	<u>Verify user should navigate to Desktops Page successfully</u>	4	4	0	0	15.232 s
8		<u>Verify user should navigate to Laptops and Notebooks Page successfully</u>	4	2	1	1	13.772 s
9		<u>Verify user should navigate to Components Page successfully</u>	4	3	1	0	52.115 s

Laptops and Notebook page test cases

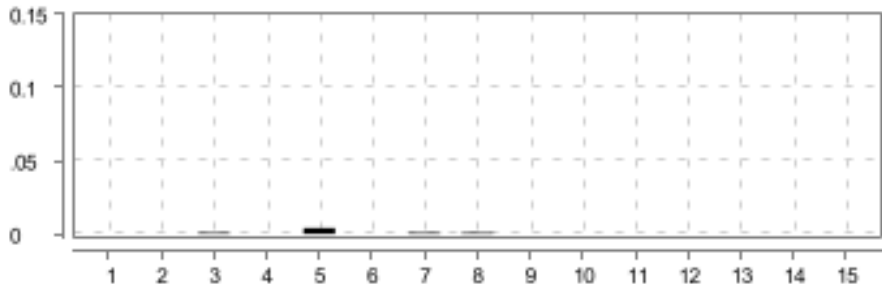
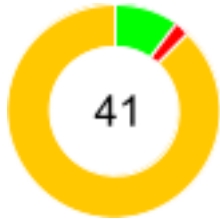
FAILED	DURATION - 44.288 s	Scenarios		Steps	
/ 12:00:08.649 pm // 12:00:52.937 pm /		Total - 2		Total - 46	
		Pass - 1		Pass - 9	
		Fail - 1		Fail - 1	
		Skip - 0		Skip - 36	

Verify that products price display High To Low successfully

PASSED	DURATION - 25.434 s		Steps	
/ 12:00:08.679 pm // 12:00:34.113 pm /			Total - 5	
Laptops and Notebook page test cases			Pass - 5	
@author-Amruta @regression @sanity			Fail - 0	
			Skip - 0	

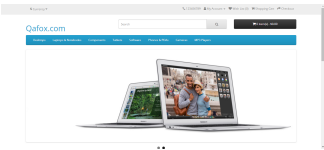
#	Step / Hook Details	Status	Duration
1	Given I am on the homepage	PASSED	0.000 s
2	And I hover on Laptops & Notebooks Tab and click	PASSED	0.000 s
3	And I click on "Show All Laptops & Notebooks"	PASSED	0.001 s
4	And I select Sort By "Price (High > Low)"	PASSED	0.000 s
5	Then I can see the Product price will arrange in High to Low order.	PASSED	0.000 s

Verify that user place order successfully


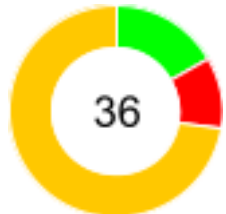
FAILED	DURATION - 18.798 s		Steps	
/ 12:00:34.139 pm // 12:00:52.937 pm /			Total - 41	
Laptops and Notebook page test cases			Pass - 4	
@Smoke @Sanity @author-Amruta @regression			Fail - 1	
			Skip - 36	

#	Step / Hook Details	Status	Duration
1	Given I am on the homepage	PASSED	0.000 s
2	And I hover on Laptops & Notebooks Tab and click	PASSED	0.000 s
3	And I click on "Show All Laptops & Notebooks"	PASSED	0.001 s
4	And I select Sort By "Price (High > Low)"	PASSED	0.000 s
5	And I select Product 'MacBook'	FAILED	0.004 s
	<p>io.cucumber.core.exception.CucumberException: Step [I select Product {string}] is defined with 0 parameters at 'com.tutorialsninja.demo.steps.LaptopsAndNotebooksPage.iSelectProductMacBook()'. However, the gherkin step has 1 arguments: * 'MacBook' Step text: I select Product 'MacBook'</p> <p>at io.cucumber.core.runner.PickleStepDefinitionMatch.arityMismatch(PickleStepDefinitionMatch.java:83) at io.cucumber.core.runner.PickleStepDefinitionMatch.runStep(PickleStepDefinitionMatch.java:42) at io.cucumber.core.runner.ExecutionMode\$1.execute(ExecutionMode.java:10) at io.cucumber.core.runner.TestStep.executeStep(TestStep.java:84) at io.cucumber.core.runner.TestStep.run(TestStep.java:56) at io.cucumber.core.runner.PickleStepTestStep.run(PickleStepTestStep.java:51) at io.cucumber.core.runner.TestCase.run(TestCase.java:84) at io.cucumber.core.runner.Runner.runPickle(Runner.java:75) at io.cucumber.testng.TestNGCucumberRunner.lambda\$runScenario\$1(TestNGCucumberRunner.java:132) at io.cucumber.core.runtime.CucumberExecutionContext.lambda\$runTestCase\$5(CucumberExecutionContext.java:137) at io.cucumber.core.runtime.RethrowingThrowableCollector.executeAndThrow(RethrowingThrowableCollector.java:23) at io.cucumber.core.runtime.CucumberExecutionContext.runTestCase(CucumberExecutionContext.java:137) at io.cucumber.testng.TestNGCucumberRunner.runScenario(TestNGCucumberRunner.java:129) at io.cucumber.testng.AbstractTestNGCucumberTests.runScenario(AbstractTestNGCucumberTests.java:35) at java.base/jdk.internal.reflect.NativeMethodAccessorImpl.invoke0(Native Method) at java.base/jdk.internal.reflect.NativeMethodAccessorImpl.invoke(NativeMethodAccessorImpl.java:77) at java.base/jdk.internal.reflect.DelegatingMethodAccessorImpl.invoke(DelegatingMethodAccessorImpl.java:43) at java.base/java.lang.reflect.Method.invoke(Method.java:568) at org.testng.internal.invokers.MethodInvocationHelper.invokeMethod(MethodInvocationHelper.java:139) at org.testng.internal.invokers.TestInvoker.invokeMethod(TestInvoker.java:664) at org.testng.internal.invokers.TestInvoker.invokeTestMethod(TestInvoker.java:227) at org.testng.internal.invokers.MethodRunner.runInSequence(MethodRunner.java:50) at org.testng.internal.invokers.TestInvoker\$MethodInvocationAgent.invoke(TestInvoker.java:957) at org.testng.internal.invokers.TestInvoker.invokeTestMethods(TestInvoker.java:200) at org.testng.internal.invokers.TestMethodWorker.invokeTestMethods(TestMethodWorker.java:148) at org.testng.internal.invokers.TestMethodWorker.run(TestMethodWorker.java:128) at java.base/java.util.ArrayList.forEach(ArrayList.java:1511) at org.testng.TestRunner.privateRun(TestRunner.java:848) at org.testng.TestRunner.run(TestRunner.java:621) at org.testng.SuiteRunner.runTest(SuiteRunner.java:443) at org.testng.SuiteRunner.runSequentially(SuiteRunner.java:437) at org.testng.SuiteRunner.privateRun(SuiteRunner.java:397)</p>		

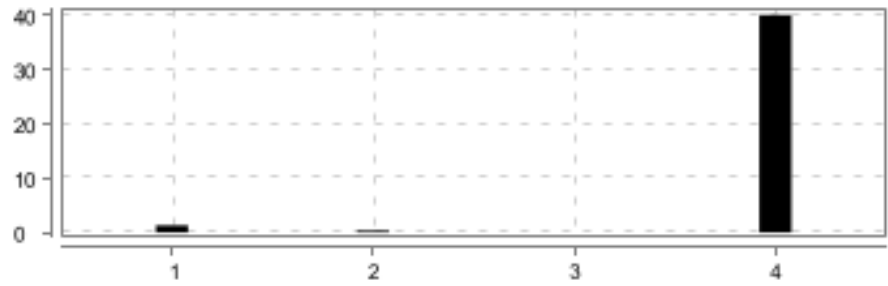

#	Step / Hook Details	Status	Duration
	at org.testng.SuiteRunner.run(SuiteRunner.java:336) at org.testng.SuiteRunnerWorker.runSuite(SuiteRunnerWorker.java:52) at org.testng.SuiteRunnerWorker.run(SuiteRunnerWorker.java:95) at org.testng.TestNG.runSuitesSequentially(TestNG.java:1280) at org.testng.TestNG.runSuitesLocally(TestNG.java:1200) at org.testng.TestNG.runSuites(TestNG.java:1114) at org.testng.TestNG.run(TestNG.java:1082) at com.intellij.rt.testng.IDEARemoteTestNG.run(IDEARemoteTestNG.java:66) at com.intellij.rt.testng.RemoteTestNGStarter.main(RemoteTestNGStarter.java:105)		
6	Then I can see the text 'MacBook'	SKIPPED	0.000 s
7	And I click on 'Add To Cart' button	SKIPPED	0.001 s
8	Then I can see the message 'Success: You have added MacBook to your shopping cart!'	SKIPPED	0.001 s
9	And I click on link 'shopping cart' displayed into success message	SKIPPED	0.000 s
10	Then I can able to see the text "Shopping Cart"	SKIPPED	0.000 s
11	Then I can able to see the Product name "MacBook"	SKIPPED	0.000 s
12	And I change Quantity to 2	SKIPPED	0.000 s
13	And I click on 'Update' Tab	SKIPPED	0.000 s
14	Then I can see the message 'Success: You have modified your shopping cart!'	SKIPPED	0.000 s
15	Then I can see the Total £737.45	SKIPPED	0.000 s
16	And I click on 'Checkout' button	SKIPPED	0.001 s
17	Then I can see the text 'Checkout'	SKIPPED	0.000 s
18	Then I can see the Text 'New Customer'	SKIPPED	0.001 s
19	And I click on 'Guest Checkout' radio button	SKIPPED	0.001 s
20	And I click on 'Continue' tab	SKIPPED	0.001 s
21	And I fill the mandatory fields	SKIPPED	0.000 s
22	And I click on 'Continue' Button	SKIPPED	0.000 s
23	And I add Comments About your order into text area	SKIPPED	0.001 s
24	And I check the Terms & Conditions check box	SKIPPED	0.000 s
25	And I click on 'Continue' button	SKIPPED	0.000 s
26	Then I can see the message 'Warning: Payment method required!'	SKIPPED	0.001 s
27	And I click on new customer continue button	SKIPPED	0.000 s
28	And I enter first name "Abc"	SKIPPED	0.000 s
29	And I enter last name "Xyz"	SKIPPED	0.000 s
30	And I enter email "test123z@gmail.com"	SKIPPED	0.000 s

#	Step / Hook Details	Status	Duration
31	And I enter phone no "0987654321"	SKIPPED	0.000 s
32	And I enter Address "10 Downing Street"	SKIPPED	0.000 s
33	And I enter city name "London"	SKIPPED	0.000 s
34	And I enter postcode "EC1B 2JL"	SKIPPED	0.000 s
35	And I select Country "United Kingdom" from drop down	SKIPPED	0.000 s
36	And I select Region "Greater London" from drop down	SKIPPED	0.000 s
37	And I click on the Continue as Guest button	SKIPPED	0.000 s
38	And I add comments about the order "Thank You"	SKIPPED	0.000 s
39	And I click on Terms and conditions check box	SKIPPED	0.000 s
40	And I click on continue button to proceed to payment	SKIPPED	0.000 s
41	Then I get payment warning message "Warning: Payment method required!"	SKIPPED	0.000 s
	AFTER - com.tutorialsninja.demo.steps.Hooks.tearDown(io.cucumber.java.Scenario)	PASSED	1.843 s
	Verify that user place order successfully		
			

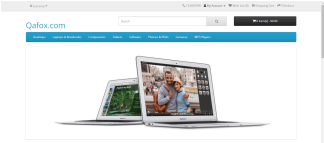
Account Login Page

FAILED / 12:00:52.951 pm // 12:03:37.037 pm /	DURATION - 2 m 44.086 s	Scenarios Total - 4 Pass - 0 Fail - 4 Skip - 0		Steps Total - 36 Pass - 6 Fail - 4 Skip - 26	

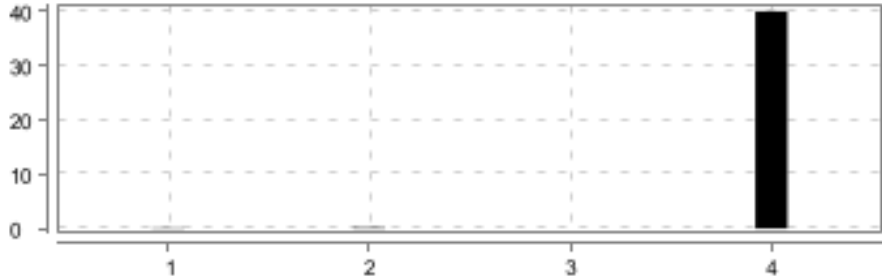

Verify user should navigate to Login Page successfully

<div>FAILED</div> <div>DURATION - 1 m 0.295 s</div>			<div>Steps</div> <div>Total - 4</div> <div>Pass - 3</div> <div>Fail - 1</div> <div>Skip - 0</div>	
/ 12:00:52.951 pm // 12:01:53.246 pm /				
Account Login Page				
@smoke @regression @author_Amruta @sanity				

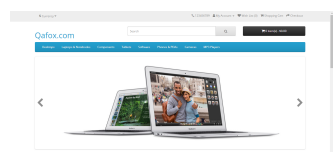
#	Step / Hook Details	Status	Duration
1	When I click on my Account link	PASSED	1.316 s
2	And I select "Register" from my Account options	PASSED	0.340 s
3	Then I am navigated to the Register page successfully	PASSED	0.001 s
4	And I can verify the "Register Account" Text org.openqa.selenium.NoSuchElementException: no such element: Unable to locate element: {"method":"xpath","selector":"//h1[contains(text(),'Register Account')]"} (Session info: chrome=120.0.6099.110) For documentation on this error, please visit: https://www.selenium.dev/documentation/webdriver/troubleshooting/errors#no-such-element-exception Build info: version: '4.16.0', revision: '15400459dd*' System info: os.name: 'Windows 10', os.arch: 'amd64', os.version: '10.0', java.version: '17.0.8' Driver info: org.openqa.selenium.chrome.ChromeDriver Command: [391cc5516a6eb4c2261246ffd2449c76, findElement {using=xpath, value=//h1[contains(text(),'Register Account')]}] Capabilities {acceptInsecureCerts: false, browserName: chrome, browserVersion: 120.0.6099.110, chrome: {chromedriverVersion: 120.0.6099.109 (3419140ab66..., userDataDir: C:\Users\JEET\AppData\Local..., fedcm:accounts: true, goog:chromeOptions: {debuggerAddress: localhost:57998}, networkConnectionEnabled: false, pageLoadStrategy: normal, platformName: windows, proxy: Proxy(), se:cdp: ws://localhost:57998/devtoo..., se:cdpVersion: 120.0.6099.110, setWindowRect: true, strictFileInteractability: false, timeouts: {implicit: 0, pageLoad: 300000, script: 30000}, unhandledPromptBehavior: dismiss and notify, webauthn:extension:credBlob: true, webauthn:extension:largeBlob: true, webauthn:extension:minPinLength: true, webauthn:extension:prf: true, webauthn:virtualAuthenticators: true} Session ID: 391cc5516a6eb4c2261246ffd2449c76 at java.base/jdk.internal.reflect.NativeConstructorAccessorImpl.newInstance0(Native Method) at java.base/jdk.internal.reflect.NativeConstructorAccessorImpl.newInstance(NativeConstructorAccessorImpl.java:77) at java.base/jdk.internal.reflect.DelegatingConstructorAccessorImpl.newInstance(DelegatingConstructorAccessorImpl.java:45) at java.base/java.lang.reflect.Constructor.newInstanceWithCaller(Constructor.java:499) at java.base/java.lang.reflect.Constructor.newInstance(Constructor.java:480) at org.openqa.selenium.remote.codec.w3c.W3CHttpResponseCodec.createException(W3CHttpResponseCodec.java:200) at org.openqa.selenium.remote.codec.w3c.W3CHttpResponseCodec.decode(W3CHttpResponseCodec.java:133) at org.openqa.selenium.remote.codec.w3c.W3CHttpResponseCodec.decode(W3CHttpResponseCodec.java:52) at org.openqa.selenium.remote.HttpCommandExecutor.execute(HttpCommandExecutor.java:191) at org.openqa.selenium.remote.service.DriverCommandExecutor.invokeExecute(DriverCommandExecutor.java:200) at org.openqa.selenium.remote.service.DriverCommandExecutor.execute(DriverCommandExecutor.java:175) at org.openqa.selenium.remote.RemoteWebDriver.execute(RemoteWebDriver.java:523) at org.openqa.selenium.remote.ElementLocation\$ElementFinder\$2.findElement(ElementLocation.java:165) at org.openqa.selenium.remote.ElementLocation.findElement(ElementLocation.java:59)	FAILED	40.092 s

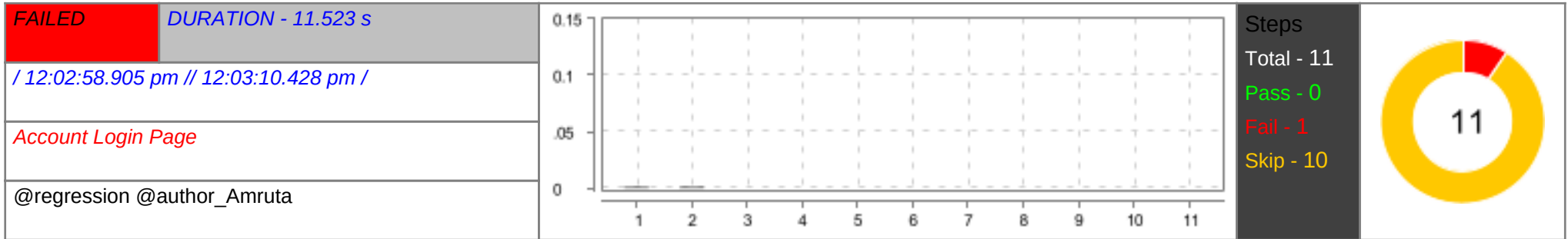
#	Step / Hook Details	Status	Duration
	<pre> at org.openqa.selenium.remote.RemoteWebDriver.findElement(RemoteWebDriver.java:360) at org.openqa.selenium.remote.RemoteWebDriver.findElement(RemoteWebDriver.java:354) at org.openqa.selenium.support.pagefactory.DefaultElementLocator.findElement(DefaultElementLocator.java:68) at org.openqa.selenium.support.pagefactory.internal.LocatingElementHandler.invoke(LocatingElementHandler.java:38) at jdk.proxy2/jdk.proxy2.\$Proxy29.getText(Unknown Source) at com.tutorialsninja.demo.utility.Utility.getTextFromElement(Utility.java:63) at com.tutorialsninja.demo.pages.MyAccountPage.verifyTextRegisterAccount(MyAccountPage.java:108) at com.tutorialsninja.demo.steps.MyAccountSteps.iCanVerifyTheText(MyAccountSteps.java:27) at ?.I can verify the "Register Account" Text(file:///C:/Users/JEET/IdeaProjects/tutorialsninja-sw-6/src/test/resources/features/myaccountstest.feature:12) * Not displayable characters are replaced by '?'. </pre>		
	AFTER - com.tutorialsninja.demo.steps.Hooks.tearDown(io.cucumber.java.Scenario)	PASSED	1.004 s
	Verify user should navigate to Login Page successfully		
			

Verify user should navigate to Login Page successfully

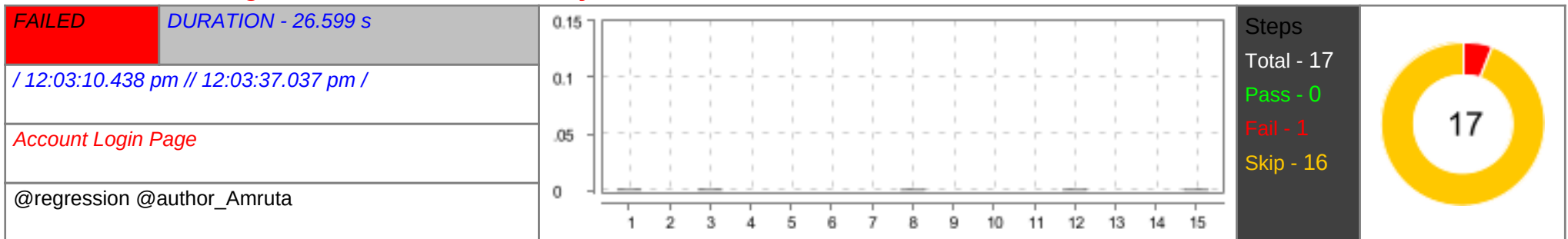
FAILED DURATION - 1 m 5.594 s / 12:01:53.284 pm // 12:02:58.878 pm / Account Login Page @smoke @regression @author_Amruta		Steps Total - 4 Pass - 3 Fail - 1 Skip - 0	
---	---	--	--

#	Step / Hook Details	Status	Duration
1	When I click on my Account link	PASSED	0.110 s
2	And I select "Login" from my Account options	PASSED	0.174 s
3	Then I am navigated to the Login page successfully	PASSED	0.000 s
4	And I can verify the "Returning Customer" Text	FAILED	40.025 s
	<pre> org.openqa.selenium.NoSuchElementException: no such element: Unable to locate element: {"method":"xpath","selector":"//h1[contains(text(),'Register Account')]"} (Session info: chrome=120.0.6099.110) For documentation on this error, please visit: https://www.selenium.dev/documentation/webdriver/troubleshooting/errors#no-such-element-exception Build info: version: </pre>		

#	Step / Hook Details	Status	Duration
	<p>'4.16.0', revision: '15400459dd*' System info: os.name: 'Windows 10', os.arch: 'amd64', os.version: '10.0', java.version: '17.0.8' Driver info: org.openqa.selenium.chrome.ChromeDriver Command: [cb802d895985da97e5127bfaa9d08b19, findElement {using=xpath, value=//h1[contains(text(),'Register Account')]]] Capabilities {acceptInsecureCerts: false, browserName: chrome, browserVersion: 120.0.6099.110, chrome: {chromedriverVersion: 120.0.6099.109 (3419140ab66..., userDataDir: C:\Users\JEET\AppData\Local..., fedcm:accounts: true, goog:chromeOptions: {debuggerAddress: localhost:58026}, networkConnectionEnabled: false, pageLoadStrategy: normal, platformName: windows, proxy: Proxy(), se:cdp: ws://localhost:58026/devtoo..., se:cdpVersion: 120.0.6099.110, setWindowRect: true, strictFileInteractability: false, timeouts: {implicit: 0, pageLoad: 300000, script: 30000}, unhandledPromptBehavior: dismiss and notify, webauthn:extension:credBlob: true, webauthn:extension:largeBlob: true, webauthn:extension:minPinLength: true, webauthn:extension:prf: true, webauthn:virtualAuthenticators: true} Session ID: cb802d895985da97e5127bfaa9d08b19</p> <p>at java.base/jdk.internal.reflect.NativeConstructorAccessorImpl.newInstance0(Native Method) at java.base/jdk.internal.reflect.NativeConstructorAccessorImpl.newInstance(NativeConstructorAccessorImpl.java:77) at java.base/jdk.internal.reflect.DelegatingConstructorAccessorImpl.newInstance(DelegatingConstructorAccessorImpl.java:45) at java.base/java.lang.reflect.Constructor.newInstanceWithCaller(Constructor.java:499) at java.base/java.lang.reflect.Constructor.newInstance(Constructor.java:480) at org.openqa.selenium.remote.codec.w3c.W3CHttpResponseCodec.createException(W3CHttpResponseCodec.java:200) at org.openqa.selenium.remote.codec.w3c.W3CHttpResponseCodec.decode(W3CHttpResponseCodec.java:133) at org.openqa.selenium.remote.codec.w3c.W3CHttpResponseCodec.decode(W3CHttpResponseCodec.java:52) at org.openqa.selenium.remote.HttpCommandExecutor.execute(HttpCommandExecutor.java:191) at org.openqa.selenium.remote.service.DriverCommandExecutor.invokeExecute(DriverCommandExecutor.java:200) at org.openqa.selenium.remote.service.DriverCommandExecutor.execute(DriverCommandExecutor.java:175) at org.openqa.selenium.remote.RemoteWebDriver.execute(RemoteWebDriver.java:523) at org.openqa.selenium.remote.ElementLocation\$ElementFinder\$2.findElement(ElementLocation.java:165) at org.openqa.selenium.remote.ElementLocation.findElement(ElementLocation.java:59) at org.openqa.selenium.remote.RemoteWebDriver.findElement(RemoteWebDriver.java:360) at org.openqa.selenium.remote.RemoteWebDriver.findElement(RemoteWebDriver.java:354) at org.openqa.selenium.support.pagefactory.DefaultElementLocator.findElement(DefaultElementLocator.java:68) at org.openqa.selenium.support.pagefactory.internal.LocatingElementHandler.invoke(LocatingElementHandler.java:38) at jdk.proxy2/jdk.proxy2.\$Proxy29.getText(Unknown Source) at com.tutorialsninja.demo.utility.Utility.getTextFromElement(Utility.java:63) at com.tutorialsninja.demo.pages.MyAccountPage.verifyTextRegisterAccount(MyAccountPage.java:108) at com.tutorialsninja.demo.steps.MyAccountSteps.iCanVerifyTheText(MyAccountSteps.java:27) at ?.I can verify the "Returning Customer" Text(file:///C:/Users/JEET/IdeaProjects/tutorialsninja-sw-6/src/test/resources/features/myaccounttest.feature:19)</p> <p>* Not displayable characters are replaced by '?'. </p>		
	<p>AFTER - com.tutorialsninja.demo.steps.Hooks.tearDown(io.cucumber.java.Scenario)</p> <p>Verify user should navigate to Login Page successfully</p> 	PASSED	1.221 s


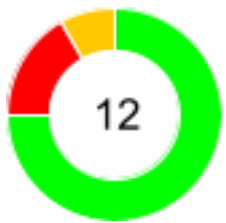
Verify That User Should Login And Logout Successfully

#	Step / Hook Details	Status	Duration
1	When I click on my account link	FAILED	0.001 s
	Step undefined		
2	And I select "Login" option from my account options	SKIPPED	0.001 s
3	And I enter email "tester123@gmail.com"	SKIPPED	0.000 s
4	And I enter password "prime123"	SKIPPED	0.000 s
5	Then I should login successfully	SKIPPED	0.000 s
6	And Verify text "My Account" on the page	SKIPPED	0.000 s
7	And I click on my account link	SKIPPED	0.000 s
8	And I select "Logout" option from my account options	SKIPPED	0.000 s
9	And I am able to see the "Account Logout" text on the page	SKIPPED	0.000 s
10	Then I should logout successfully	SKIPPED	0.000 s
11	And I click on continue button to navigate to Homepage	SKIPPED	0.000 s

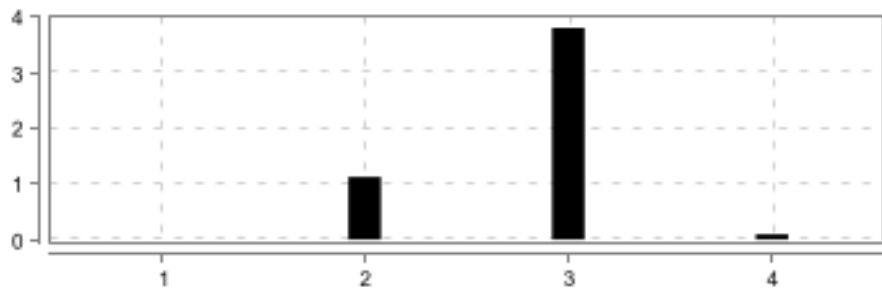

User should register account successfully

#	Step / Hook Details	Status	Duration
1	When I click on my account link	FAILED	0.001 s
	Step undefined		
2	And I select "Register" option from my account options	SKIPPED	0.000 s
3	And I enter first name "prime"	SKIPPED	0.001 s
4	And I enter last name "tester"	SKIPPED	0.000 s
5	And I enter email address "tester123@gmail.com"	SKIPPED	0.000 s
6	And I enter Telephone number "07458547425"	SKIPPED	0.000 s
7	And I enter password "prime123"	SKIPPED	0.000 s
8	And I enter confirm password "prime123"	SKIPPED	0.001 s
9	And I select "Yes" radio button to subscribe	SKIPPED	0.000 s
10	And I click on the privacy policy checkbox	SKIPPED	0.000 s
11	And I click on continue button of registration page	SKIPPED	0.000 s
12	Then I should see account successfully created message "Your Account Has Been Created!"	SKIPPED	0.001 s
13	And I click on continue button	SKIPPED	0.000 s
14	And I click on my account link	SKIPPED	0.000 s
15	And I select "Logout" option from my account options	SKIPPED	0.001 s
16	Then I should logout successfully	SKIPPED	0.000 s
17	And I click on continue button	SKIPPED	0.001 s

Top Menu Functionality

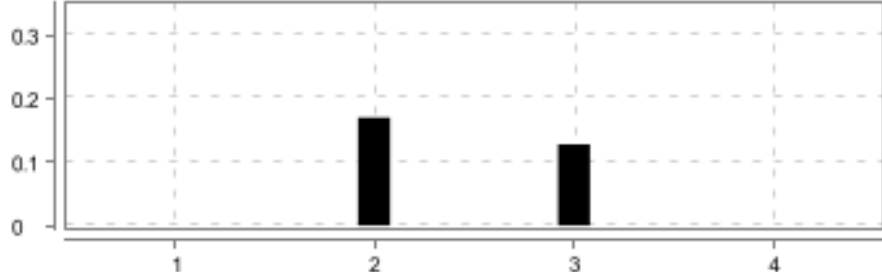

FAILED	DURATION - 1 m 21.149 s	Scenarios		Steps	
/ 12:03:37.059 pm // 12:04:58.208 pm /		Total - 3		Total - 12	
		Pass - 1		Pass - 9	
		Fail - 2		Fail - 2	
		Skip - 0		Skip - 1	

Verify user should navigate to Desktops Page successfully

<div>PASSED</div> <div>DURATION - 15.232 s</div>		<div></div>	<div>Steps</div> <div>Total - 4</div> <div>Pass - 4</div> <div>Fail - 0</div> <div>Skip - 0</div>	<div></div>
/ 12:03:37.059 pm // 12:03:52.291 pm /				
Top Menu Functionality				
@smoke @regression @author_Amruta @sanity				

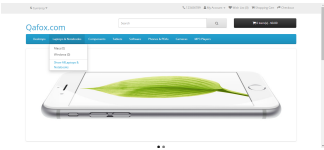
#	Step / Hook Details	Status	Duration
1	Given I am on the homepage	PASSED	0.001 s
2	When I mouse hover on Desktops tab and click on it	PASSED	1.128 s
3	And I select Show All Desktops from Drop down	PASSED	3.804 s
4	Then I can see the text "Desktops" desktop	PASSED	0.092 s

Verify user should navigate to Laptops and Notebooks Page successfully

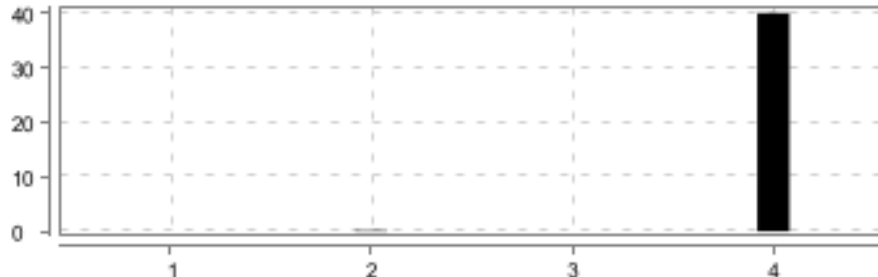

<div>FAILED</div> <div>DURATION - 13.772 s</div>		<div></div>	<div>Steps</div> <div>Total - 4</div> <div>Pass - 2</div> <div>Fail - 1</div> <div>Skip - 1</div>	<div></div>
<div>/ 12:03:52.308 pm // 12:04:06.080 pm /</div>				
<div>Top Menu Functionality</div>				
<div>@smoke @regression @author_Amruta</div>				

#	Step / Hook Details	Status	Duration
1	Given I am on the homepage	PASSED	0.000 s
2	When I mouse hover on Laptops and Notebooks tab and click on it	PASSED	0.170 s
3	And I select Show All Laptops and Notebooks from Drop down <pre>java.lang.ExceptionInInitializerError at com.tutorialsninja.demo.steps.TopMenuSteps.iSelectShowAllLaptopsAndNotebooksFromDropDown(TopMenuSteps.java:38) at ?.I select Show All Laptops and Notebooks from Drop down(file:///C:/Users/JEET/IdeaProjects/tutorialsninja-sw-6/src/test/resources/features/topmenutest.feature:16) Caused by: java.lang.ClassCastException: class org.apache.logging.log4j.core.Logger cannot be cast to class org.apache.log4j.Logger (org.apache.logging.log4j.core.Logger and org.apache.log4j.Logger are in unnamed module of loader 'app') at com.tutorialsninja.demo.pages.LeptopsAndNotebooksPage.<clinit>(LeptopsAndNotebooksPage.java:11) at com.tutorialsninja.demo.steps.TopMenuSteps.iSelectShowAllLaptopsAndNotebooksFromDropDown(TopMenuSteps.java:38)</pre>	FAILED	0.128 s

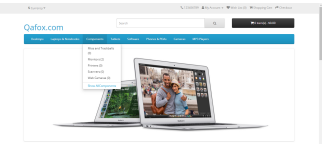
#	Step / Hook Details	Status	Duration
	at java.base/jdk.internal.reflect.NativeMethodAccessorImpl.invoke0(Native Method) at java.base/jdk.internal.reflect.NativeMethodAccessorImpl.invoke(NativeMethodAccessorImpl.java:77) at java.base/jdk.internal.reflect.DelegatingMethodAccessorImpl.invoke(DelegatingMethodAccessorImpl.java:43) at java.base/java.lang.reflect.Method.invoke(Method.java:568) at io.cucumber.java.Invoker.doInvoke(Invoker.java:66) at io.cucumber.java.Invoker.invoke(Invoker.java:24) at io.cucumber.java.AbstractGlueDefinition.invokeMethod(AbstractGlueDefinition.java:47) at io.cucumber.java.JavaStepDefinition.execute(JavaStepDefinition.java:29) at io.cucumber.core.runner.CoreStepDefinition.execute(CoreStepDefinition.java:66) at io.cucumber.core.runner.PickleStepDefinitionMatch.runStep(PickleStepDefinitionMatch.java:63) at io.cucumber.core.runner.ExecutionMode\$1.execute(ExecutionMode.java:10) at io.cucumber.core.runner.TestStep.executeStep(TestStep.java:84) at io.cucumber.core.runner.TestStep.run(TestStep.java:56) at io.cucumber.core.runner.PickleStepTestStep.run(PickleStepTestStep.java:51) at io.cucumber.core.runner.TestCase.run(TestCase.java:84) at io.cucumber.core.runner.Runner.runPickle(Runner.java:75) at io.cucumber.testng.TestNGCucumberRunner.lambda\$runScenario\$1(TestNGCucumberRunner.java:132) at io.cucumber.core.runtime.CucumberExecutionContext.lambda\$runTestCase\$5(CucumberExecutionContext.java:137) at io.cucumber.core.runtime.RethrowingThrowableCollector.executeAndThrow(RethrowingThrowableCollector.java:23) at io.cucumber.core.runtime.CucumberExecutionContext.runTestCase(CucumberExecutionContext.java:137) at io.cucumber.testng.TestNGCucumberRunner.runScenario(TestNGCucumberRunner.java:129) at io.cucumber.testng.AbstractTestNGCucumberTests.runScenario(AbstractTestNGCucumberTests.java:35) at java.base/jdk.internal.reflect.NativeMethodAccessorImpl.invoke0(Native Method) at java.base/jdk.internal.reflect.NativeMethodAccessorImpl.invoke(NativeMethodAccessorImpl.java:77) at java.base/jdk.internal.reflect.DelegatingMethodAccessorImpl.invoke(DelegatingMethodAccessorImpl.java:43) at java.base/java.lang.reflect.Method.invoke(Method.java:568) at org.testng.internal.invokers.MethodInvocationHelper.invokeMethod(MethodInvocationHelper.java:139) at org.testng.internal.invokers.TestInvoker.invokeMethod(TestInvoker.java:664) at org.testng.internal.invokers.TestInvoker.invokeTestMethod(TestInvoker.java:227) at org.testng.internal.invokers.MethodRunner.runInSequence(MethodRunner.java:50) at org.testng.internal.invokers.TestInvoker\$MethodInvocationAgent.invoke(TestInvoker.java:957) at org.testng.internal.invokers.TestInvoker.invokeTestMethods(TestInvoker.java:200) at org.testng.internal.invokers.TestMethodWorker.invokeTestMethods(TestMethodWorker.java:148) at org.testng.internal.invokers.TestMethodWorker.run(TestMethodWorker.java:128) at java.base/java.util.ArrayList.forEach(ArrayList.java:1511) at org.testng.TestRunner.privateRun(TestRunner.java:848) at org.testng.TestRunner.run(TestRunner.java:621) at org.testng.SuiteRunner.runTest(SuiteRunner.java:443) at org.testng.SuiteRunner.runSequentially(SuiteRunner.java:437) at org.testng.SuiteRunner.privateRun(SuiteRunner.java:397) at org.testng.SuiteRunner.run(SuiteRunner.java:336)		

#	Step / Hook Details	Status	Duration
	<pre> at org.testng.SuiteRunnerWorker.runSuite(SuiteRunnerWorker.java:52) at org.testng.SuiteRunnerWorker.run(SuiteRunnerWorker.java:95) at org.testng.TestNG.runSuitesSequentially(TestNG.java:1280) at org.testng.TestNG.runSuitesLocally(TestNG.java:1200) at org.testng.TestNG.runSuites(TestNG.java:1114) at org.testng.TestNG.run(TestNG.java:1082) at com.intellij.rt.testng.IDEARemoteTestNG.run(IDEARemoteTestNG.java:66) at com.intellij.rt.testng.RemoteTestNGStarter.main(RemoteTestNGStarter.java:105) </pre> <p>* Not displayable characters are replaced by '?'. </p>		
4	Then I can see the text "Laptops & Notebooks" laptop and notebook	SKIPPED	0.000 s
	AFTER - com.tutorialsninja.demo.steps.Hooks.tearDown(io.cucumber.java.Scenario)	PASSED	0.796 s
	Verify user should navigate to Laptops and Notebooks Page successfully		
			

Verify user should navigate to Components Page successfully

<div>FAILED</div> <div>DURATION - 52.115 s</div>			<div>Steps</div> <div>Total - 4</div> <div>Pass - 3</div> <div>Fail - 1</div> <div>Skip - 0</div>	
/ 12:04:06.093 pm // 12:04:58.208 pm /				
Top Menu Functionality				
@regression @author_Amruta				

#	Step / Hook Details	Status	Duration
1	Given I am on the homepage	PASSED	0.000 s
2	When I mouse hover on Components tab and click on it	PASSED	0.175 s
3	And I select Show All Components from Drop down	PASSED	0.000 s
4	Then I can see the text "Components" components	FAILED	40.092 s
	<pre> org.openqa.selenium.NoSuchElementException: no such element: Unable to locate element: {"method":"xpath","selector":"/h2[contains(text(),'Components')]"} (Session info: chrome=120.0.6099.110) For documentation on this error, please visit: https://www.selenium.dev/documentation/webdriver/troubleshooting/errors#no-such-element-exception Build info: version: '4.16.0', </pre>		

#	Step / Hook Details	Status	Duration
	<p>revision: '15400459dd*' System info: os.name: 'Windows 10', os.arch: 'amd64', os.version: '10.0', java.version: '17.0.8' Driver info: org.openqa.selenium.chrome.ChromeDriver Command: [db233de6e88dab535597a0aca5e8f489, findElement {using=xpath, value=//h2[contains(text(),'Components')]]] Capabilities {acceptInsecureCerts: false, browserName: chrome, browserVersion: 120.0.6099.110, chrome: {chromedriverVersion: 120.0.6099.109 (3419140ab66..., userDataDir: C:\Users\JEET\AppData\Local..., fedcm:accounts: true, goog:chromeOptions: {debuggerAddress: localhost:58152}, networkConnectionEnabled: false, pageLoadStrategy: normal, platformName: windows, proxy: Proxy(), se:cdp: ws://localhost:58152/devtoo..., se:cdpVersion: 120.0.6099.110, setWindowRect: true, strictFileInteractability: false, timeouts: {implicit: 0, pageLoad: 300000, script: 30000}, unhandledPromptBehavior: dismiss and notify, webauthn:extension:credBlob: true, webauthn:extension:largeBlob: true, webauthn:extension:minPinLength: true, webauthn:extension:prf: true, webauthn:virtualAuthenticators: true} Session ID: db233de6e88dab535597a0aca5e8f489</p> <p>at java.base/jdk.internal.reflect.NativeConstructorAccessorImpl.newInstance0(Native Method) at java.base/jdk.internal.reflect.NativeConstructorAccessorImpl.newInstance(NativeConstructorAccessorImpl.java:77) at java.base/jdk.internal.reflect.DelegatingConstructorAccessorImpl.newInstance(DelegatingConstructorAccessorImpl.java:45) at java.base/java.lang.reflect.Constructor.newInstanceWithCaller(Constructor.java:499) at java.base/java.lang.reflect.Constructor.newInstance(Constructor.java:480) at org.openqa.selenium.remote.codec.w3c.W3CHttpResponseCodec.createException(W3CHttpResponseCodec.java:200) at org.openqa.selenium.remote.codec.w3c.W3CHttpResponseCodec.decode(W3CHttpResponseCodec.java:133) at org.openqa.selenium.remote.codec.w3c.W3CHttpResponseCodec.decode(W3CHttpResponseCodec.java:52) at org.openqa.selenium.remote.HttpCommandExecutor.execute(HttpCommandExecutor.java:191) at org.openqa.selenium.remote.service.DriverCommandExecutor.invokeExecute(DriverCommandExecutor.java:200) at org.openqa.selenium.remote.service.DriverCommandExecutor.execute(DriverCommandExecutor.java:175) at org.openqa.selenium.remote.RemoteWebDriver.execute(RemoteWebDriver.java:523) at org.openqa.selenium.remote.ElementLocation\$ElementFinder\$2.findElement(ElementLocation.java:165) at org.openqa.selenium.remote.ElementLocation.findElement(ElementLocation.java:59) at org.openqa.selenium.remote.RemoteWebDriver.findElement(RemoteWebDriver.java:360) at org.openqa.selenium.remote.RemoteWebDriver.findElement(RemoteWebDriver.java:354) at org.openqa.selenium.support.pagefactory.DefaultElementLocator.findElement(DefaultElementLocator.java:68) at org.openqa.selenium.support.pagefactory.internal.LocatingElementHandler.invoke(LocatingElementHandler.java:38) atjdk.proxy2/jdk.proxy2.\$Proxy29.getText(Unknown Source) at com.tutorialsninja.demo.utility.Utility.getTextFromElement(Utility.java:63) at com.tutorialsninja.demo.pages.TopMenuPage.getComponentsText(TopMenuPage.java:79) at com.tutorialsninja.demo.steps.TopMenuSteps.iCanSeeTheTextComponents(TopMenuSteps.java:58) at ?.I can see the text "Components" components(file:///C:/Users/JEET/IdeaProjects/tutorialsninja-sw-6/src/test/resources/features/topmenutest.feature:24)</p> <p>* Not displayable characters are replaced by '?'. </p>		
	<p>AFTER - com.tutorialsninja.demo.steps.Hooks.tearDown(io.cucumber.java.Scenario)</p> <p>Verify user should navigate to Components Page successfully</p> 	PASSED	1.860 s