


Udemy Course Analysis Dashboard

This dashboard focuses on analyzing Udemy courses to uncover high-demand subjects, assess course popularity and engagement, and determine optimal pricing strategies.

Click any of the subject to filter the dashboard:

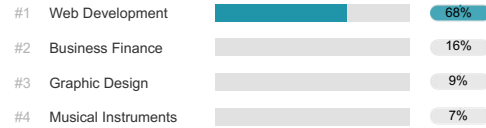
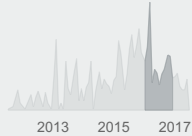


Selected Subject: **Web Development**

STUDENTS ▲|▼

2,161,662

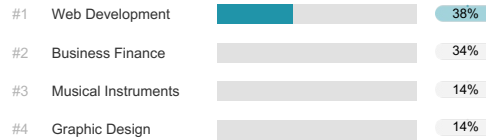
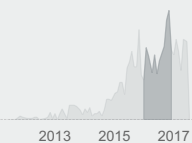
▼11% PY



TOTAL PRICE ▲|▼

\$36,350

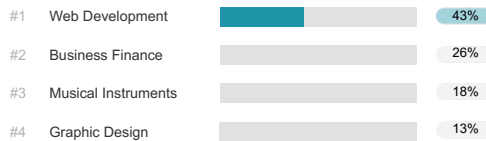
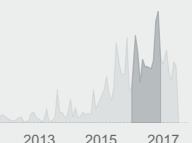
▲42% PY



LECTURES ▲|▼

25,238

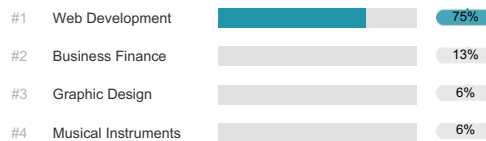
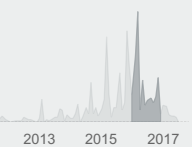
▲47% PY



REVIEWS ▲|▼

162,024

▲3% PY



Design @Maureen Okonkwo

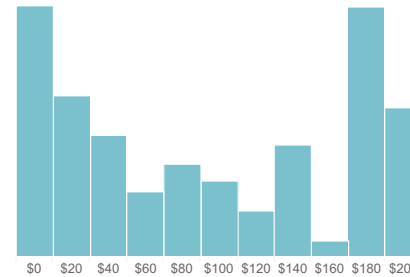
Udemy Student Analysis Dashboard

This section focuses on analyzing courses and students subscription to uncover how students has invested in each courses and also discover how reviews and lectures affects course engagements.



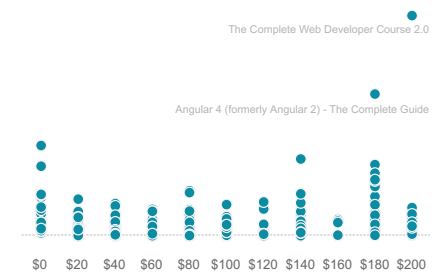
How Much Are Students Willing to Invest?

Subject in view: Web Development



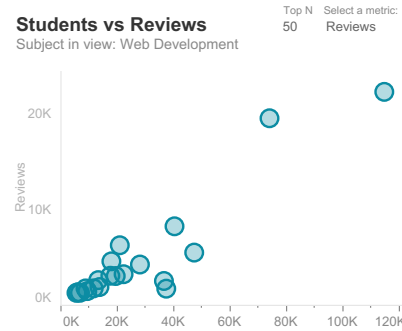
What Courses are Students Investing in?

Subject in view: Web Development



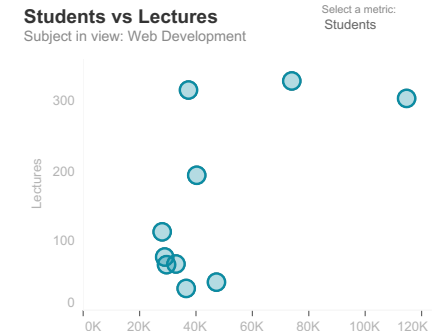
Students vs Reviews

Subject in view: Web Development



Students vs Lectures

Subject in view: Web Development



Data: Onyx Dataset