

Sales Analysis Report

154.57M	68K	96.78M	143.13M
Total Revenue	Order Quantity	Total Cost	Total Profit

Channel

- ☐ Distributor
☐ Export
☐ Wholesale

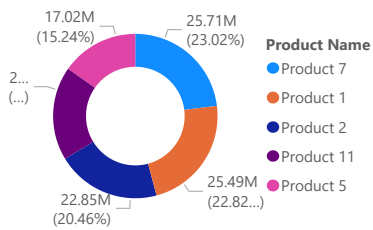
OrderDate

01/01/2017

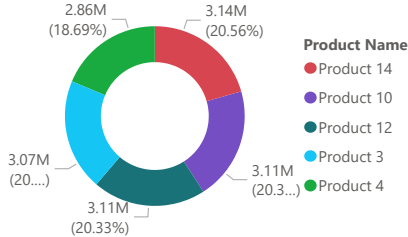
12/12/2019



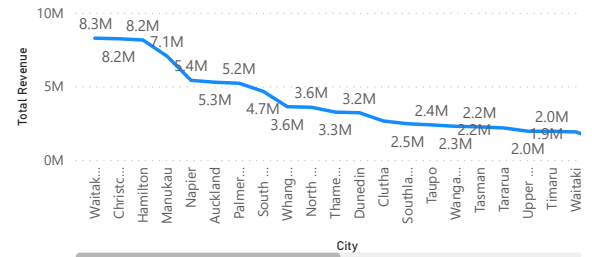
top 5 product



top below 5 product

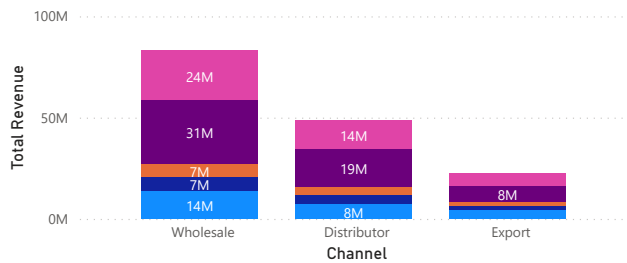


total revenue by City



Total Revenue by Channel

Currency Code AUD EUR GBP NZD USD



Total Revenue by Product

