

ATLIQ HR ANALYTICS

Apr 2022

June 2022

May 2022

91.83%

Presence %

10.00%

WFH %

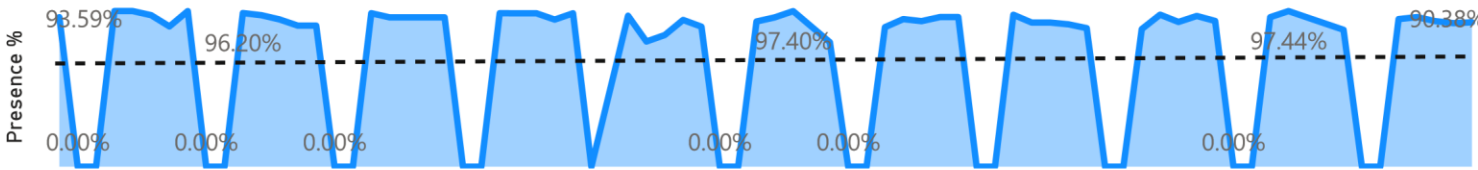
1.10%

SL %

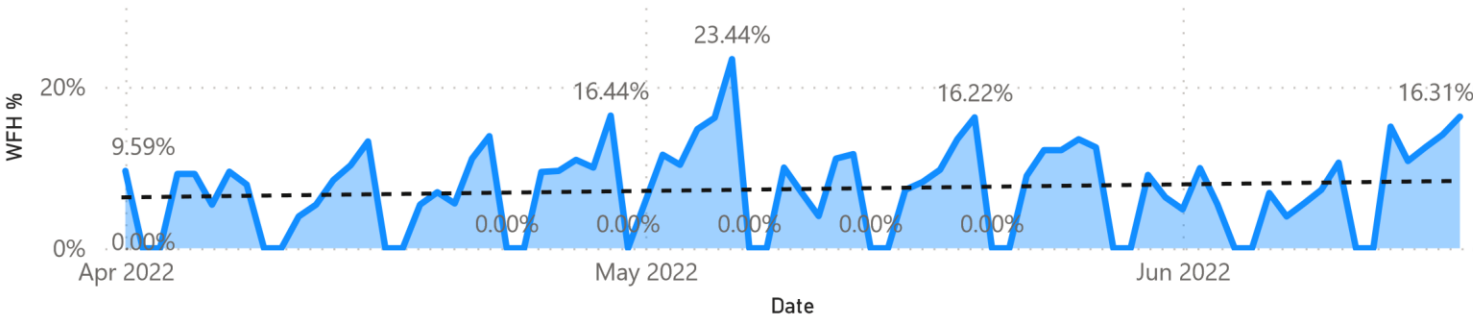
| Name | Presence % | WFH % | SL % |
|---------------------|------------|---------|-------|
| Aditya Walls | 93.33% | 7.14% | 0.00% |
| Adriel Pace | 98.21% | 5.45% | 0.00% |
| Adyson Moyer | 98.21% | 10.91% | 0.00% |
| Alexander Davenport | 100.00% | 100.00% | 0.00% |
| Alyson Huber | 100.00% | 0.00% | 0.00% |
| Ana Little | 76.36% | 0.00% | 1.82% |
| Andrew Cummings | 95.24% | 40.00% | 0.00% |
| April Ayers | 96.43% | 0.00% | 1.79% |
| Athena Rios | 90.00% | 7.41% | 0.00% |
| Total | 91.83% | 10.00% | 1.10% |

| Name | 01 April 2022 | 02 April 2022 | 03 April 2022 |
|---------------------|---------------|---------------|---------------|
| Aditya Walls | | | |
| Adriel Pace | P | WO | WC |
| Adyson Moyer | P | WO | WC |
| Alexander Davenport | | | |
| Alyson Huber | | | |
| Ana Little | P | WO | WC |
| Andrew Cummings | P | WO | WC |
| April Ayers | P | WO | WC |
| Athena Rios | | | |
| Ayanna Atkins | WFH | WO | WC |
| Total | HML | WO | WC |

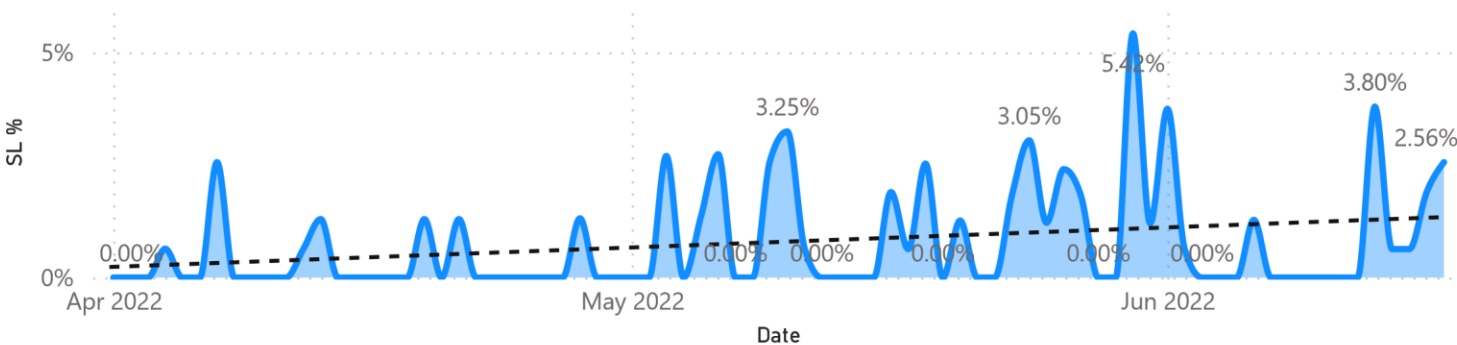
Presence % by Date



WFH % by Date



SL % by Date



Day of Week Presence %

| | |
|-------|--------|
| Mon | 93.21% |
| Tue | 93.03% |
| Wed | 92.11% |
| Thu | 90.72% |
| Fri | 90.19% |
| Sat | 0.00% |
| Sun | 0.00% |
| Total | 91.83% |

Day of Week WFH %

| | |
|-------|--------|
| Fri | 13.01% |
| Thu | 11.51% |
| Mon | 8.77% |
| Wed | 8.43% |
| Tue | 8.11% |
| Sat | 0.00% |
| Total | 10.00% |

Day of Week SL %

| | |
|-------|-------|
| Mon | 1.62% |
| Tue | 1.22% |
| Thu | 1.05% |
| Wed | 0.93% |
| Fri | 0.70% |
| Sat | 0.00% |
| Sun | 0.00% |
| Total | 1.10% |