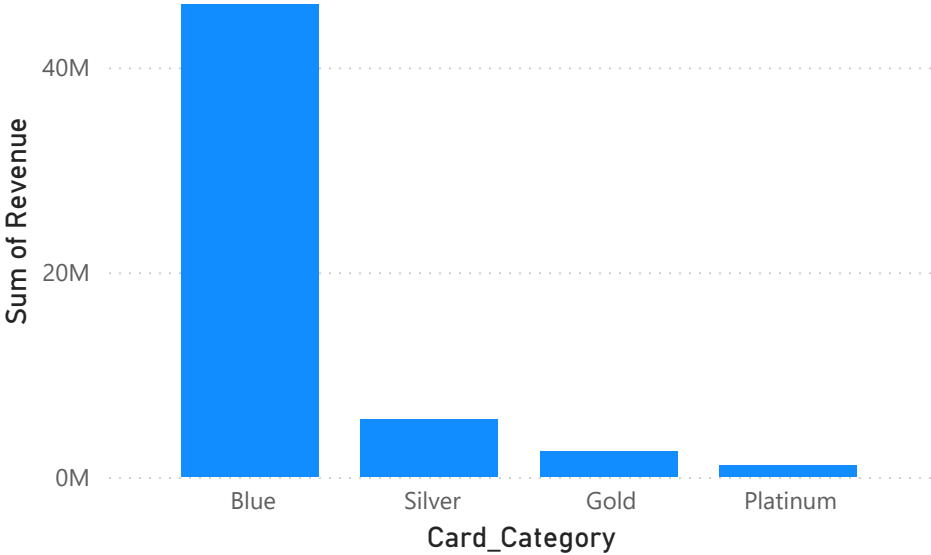


Sum of Revenue by Card_Category



Week_Num	Week number 2	Sum of Revenue	Current Week Revenue
Week-9	9	1093502	1093502
Week-8	8	1071542	1071542
Week-7	48	1099909	2108686
Week-6	18	1121745	3173306
Week-52	52	933134	933134
Week-51	51	1070439	1070439
Week-50	41	1026549	2123952
Week-5	5	1064578	2068422
Week-49	11	980152	980152
Week-48	48	1008777	2108686
Week-47	47	1047120	1047120
Week-46	50	1078915	1078915
Week-45	19	1094927	1094927
Week-44	44	1063063	1063063
Week-43	43	934631	934631
Week-42	42	1080205	1080205

CREDIT CRAD TRANSACTION REPORT

Revenue

55M

Transaction_Amount

45M

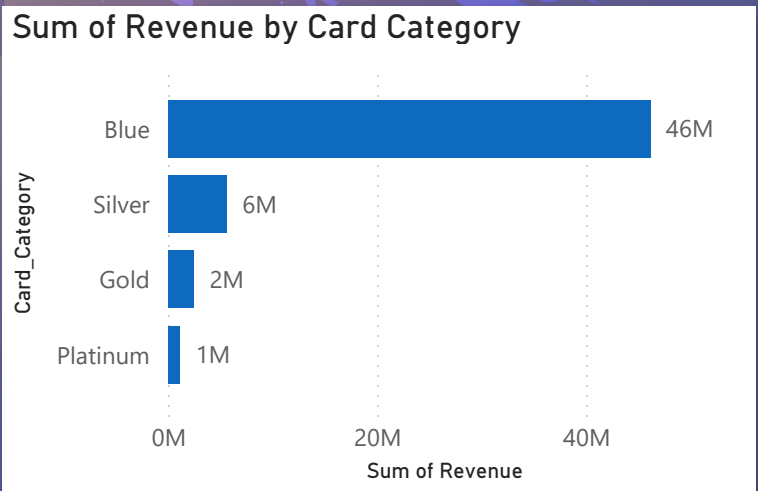
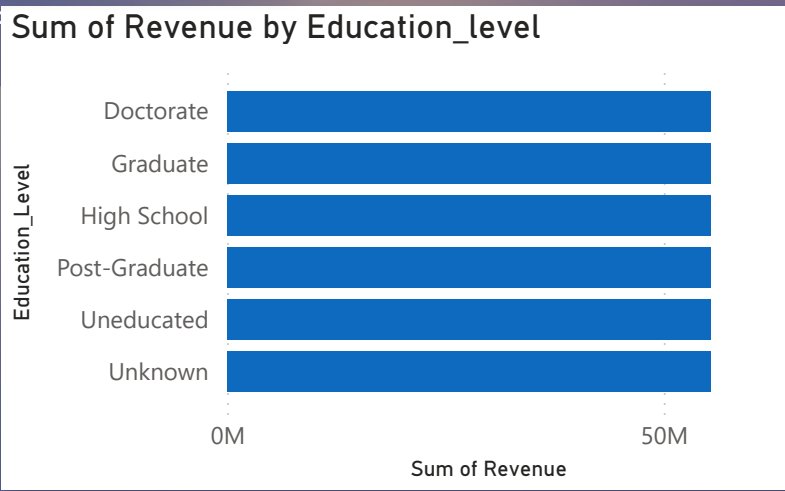
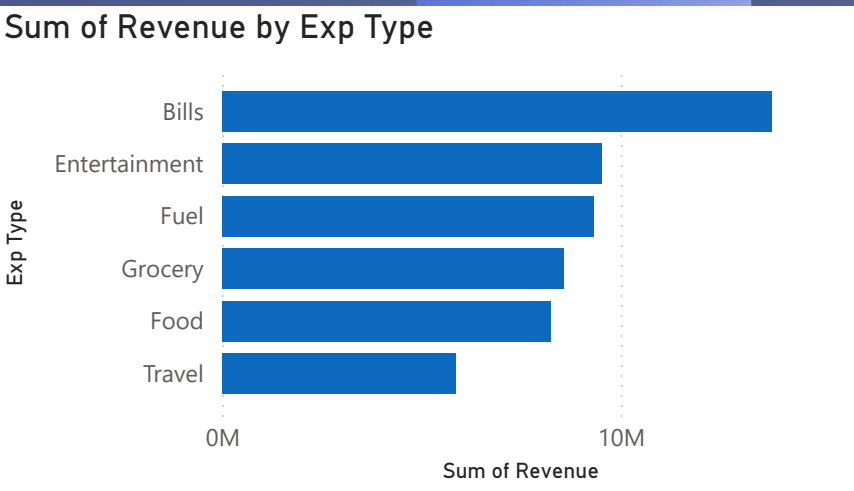
INTREST

7.84M

Transaction_v ol

656K

Card_Category	Sum of Total_Trans_Amt	Sum of Revenue	Sum of Interest_Earned
Blue	36957875	46139398	64,95,887.74
Gold	2024078	2454072	3,73,784.16
Platinum	953314	1135608	1,61,629.05
Silver	4586746	5586332	8,12,081.28
Total	44522013	55315410	78,43,382.23



Q4

Q3

Q2

Q1

Sum of Revenue and Sum of Total_Trans_Vol by Qtr

Qtr	Sum of Revenue	Sum of Total_Trans_Vol
Q1	14M	163K
Q2	14M	165K
Q3	15M	167K
Q4	13.5M	162K

Week_Start_Date

01-01-...	01-10-...	02-04-...
02-07-...	03-09-...	03-12-...
04-06-...	05-02-...	05-03-...

F

M

HIGH

LOW

MID