

# Pizza Sales Store Report

Pizza Category

All

01/01/2015

31/12/2015

Home page

Best/Worse Seller page

Busiest Day and Time

## Days

orders are high on **Friday** and **Thursday** most busiest two days of the week

## Monthly

**July** and **May** get their maximum number of orders through the year

## Sales Performance

### Category

**Classic Category** is the most ordered category and have the highest revenue

### Size

**Large Pizza Size** is the most ordered size which have the highest sales

Avg Order Value

38.31

AVG Pizza Per Order

2.32

Total Orders

21350

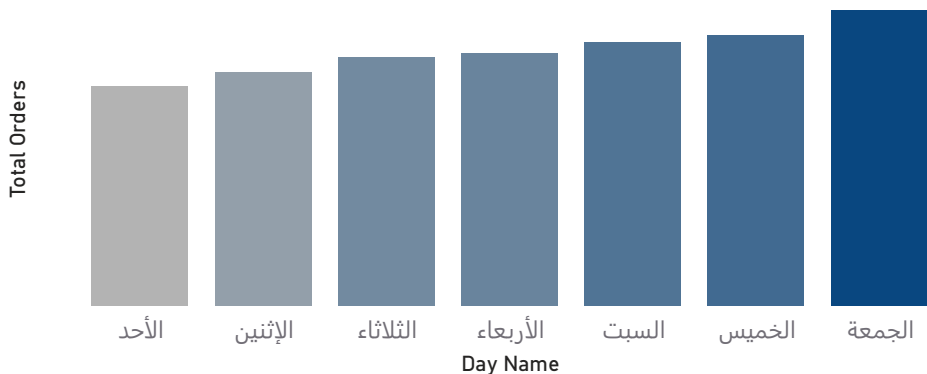
Total Pizza Sold

49,574....

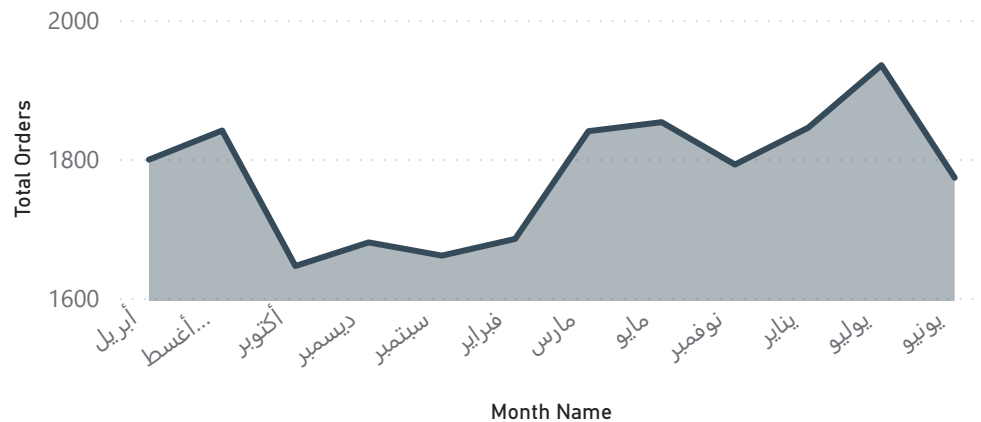
TotalRevenue

817.86K

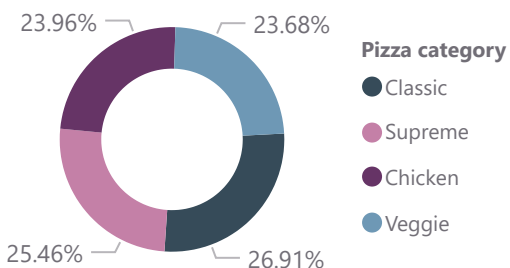
Total Orders by Day Name



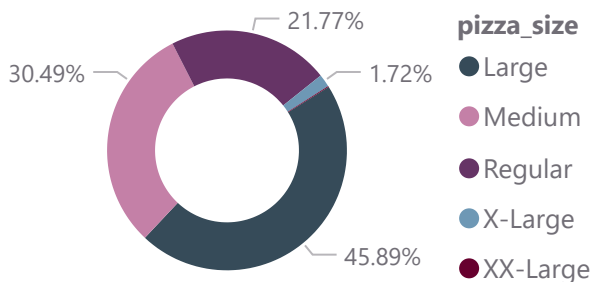
Total Orders by Month Name




Total Revenu by pizza\_category



TotalRevenue by pizza\_size



Total Pizza Sold by pizza\_category



# Pizza Sales Store Report

Pizza Category

All

01/01/2015

31/12/2015

Home page

Best/Worse Seller page

Best Sellers

Revenue

**The Thai Chicken Pizza** has the best seller

Quantity

**The Classic Deluxe Pizza** has the maximum number of pizza quantities ordered

Total Orders

**The Classic Deluxe Pizza** has the maximum number of ordered pizza

Worst Sellers

Revenue

**The Spanish Pesto Pizza** has the worst seller

Quantity

**The Soppressata Pizza** has the minimum number of pizza quantities ordered

Total Orders

**The Chicken Pesto Pizza** has the minimum number of ordered pizza

Avg Order Value

38.31

AVG Pizza Per Order

2.32

Total Orders

21350

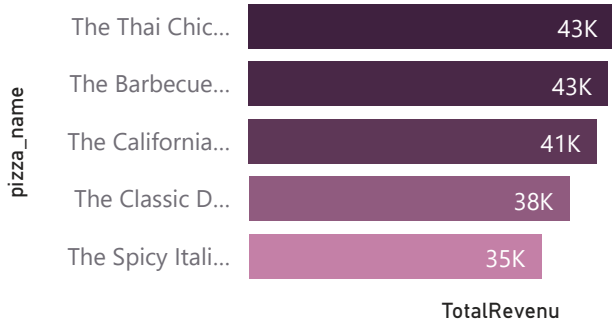
Total Pizza Sold

49,574....

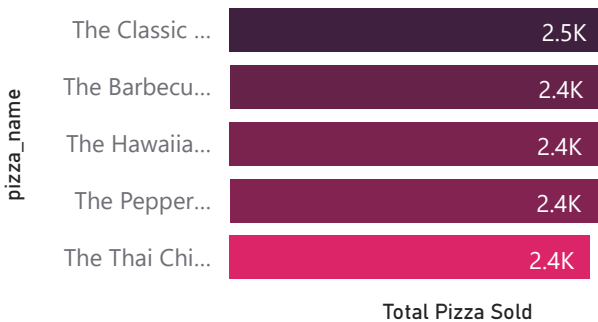
TotalRevenue

817.86K

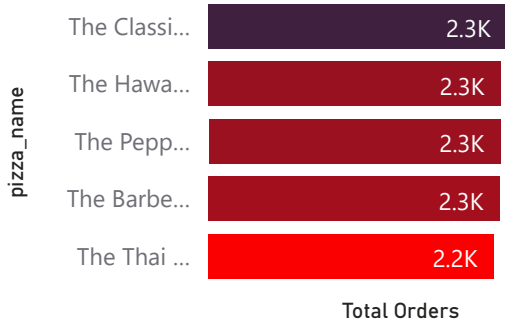
Top 5 pizza by revenu



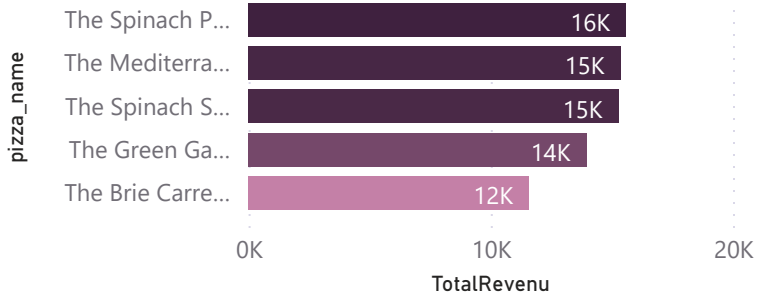
Top 5 Pizza Sold by quantity



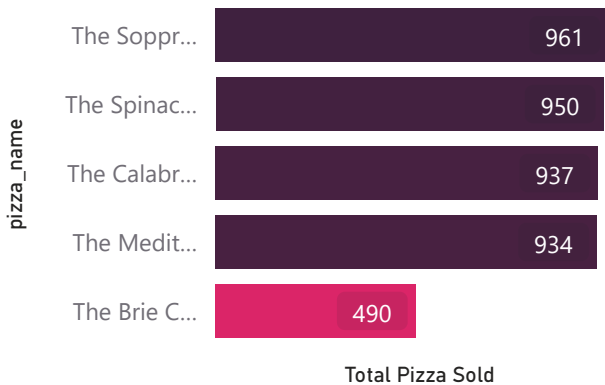
Top 5 Pizza Sold by total orders



Bottom 5 pizza by revenu



Bottom 5 Pizza Sold by quantity



Top 5 Pizza Sold by total orders

