



Year

All



JHARKHAND



433.4

Million



7.61

GDP Growth



0.32M

Total_Budget



68.40

Avg_Literacy Rate (%)



102.06K

Avg_Per Capita Income
(₹)

UNEMPLOYMENT

6.23

Avg_Unemployment
Rate %

UTTARPRADESH



2,464.9

Million



8.19

GDP Growth



1.08M

Total_Budget



72.07

Avg_Literacy Rate %



120.47K

Avg_PerCapitaIncome (₹)



UNEMPLOYMENT

5.40

Avg_Unemployment
Rate (%)

HOME

Economic

Social

Infrastructure





7.61

GDP Growth



102.06K

Average of Per Capita Income (₹)



120.47K

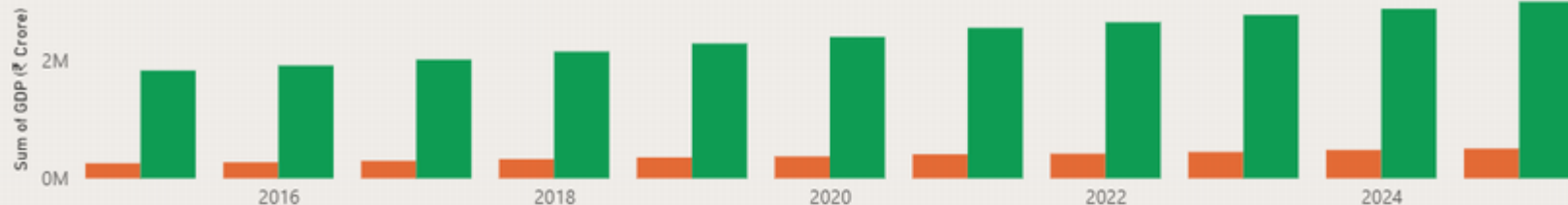
Average of Per Capita Income (₹)



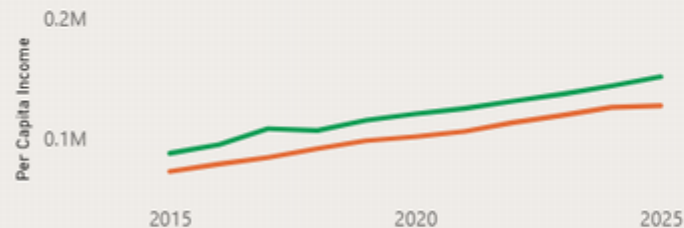
8.19

GDP Growth

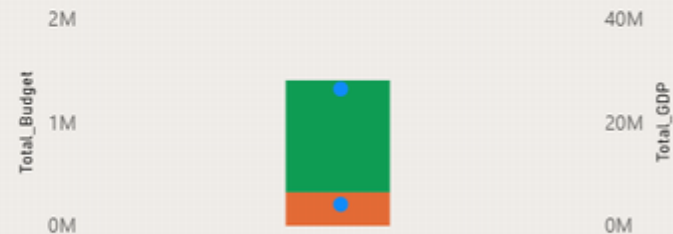
State ● Jharkhand ● Uttar Pradesh



State ● Jharkhand ● Uttar Pradesh



State ● Jharkhand ● Uttar Pradesh ● Total_GDP



HOME

Economic ^x

Social

Infrastructure





68.40

Average Literacy R...



5.82

Average of Unemp...



72.07

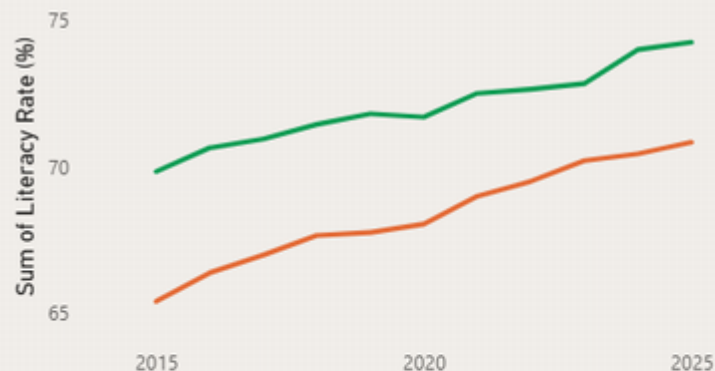
Average Literacy Rate



5.40

Average of Unemp...

State ● Jharkhand ● Uttar Pradesh



Jharkhand

Uttar Pradesh

Sum of Unemployment Rate (%)



380.48K

Health Budget (₹ Crore)

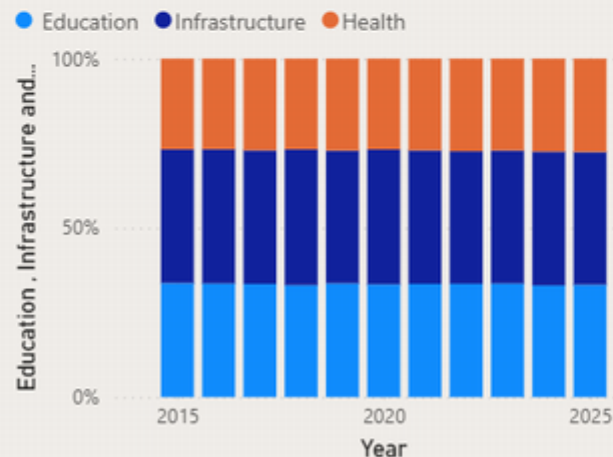
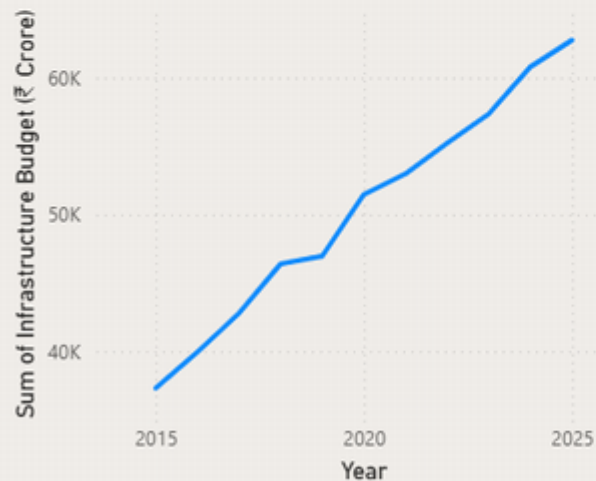


468.12K

Sum of Education Budget ...



554.04K

Infrastructure Budget (₹
Crore)

- Education
- Health
- Infrastructure

