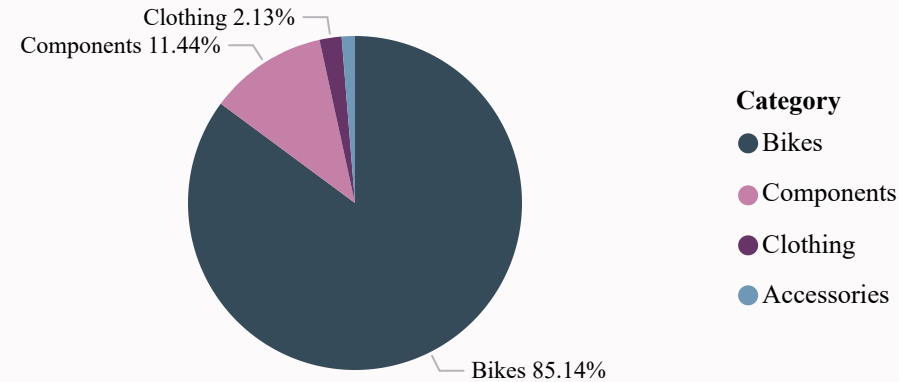
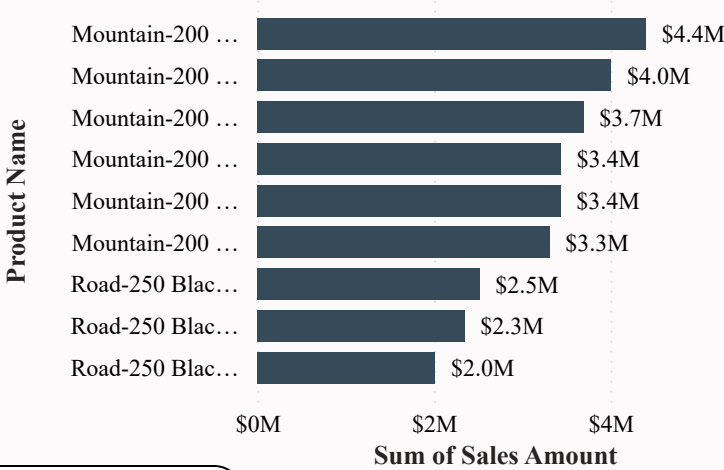


VISUALS GALLERY

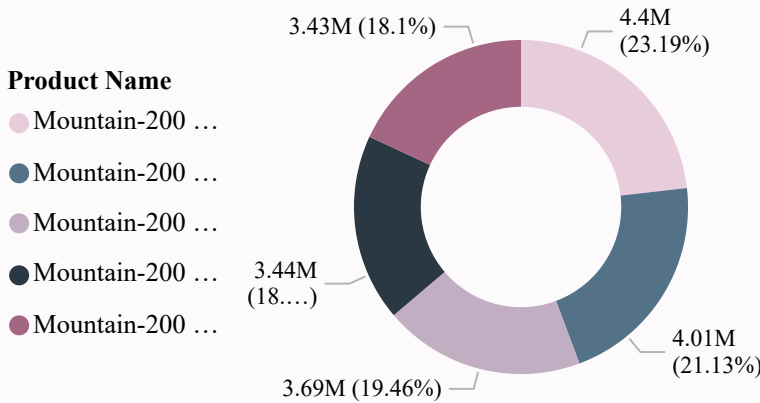
Sum of Sales Amount by Category



Sum of Sales Amount and Sum of Profit by Product Name



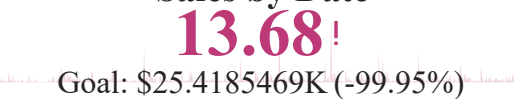
Top 5 Products by Running Total Sales



Total Sales and Sales Target by Date

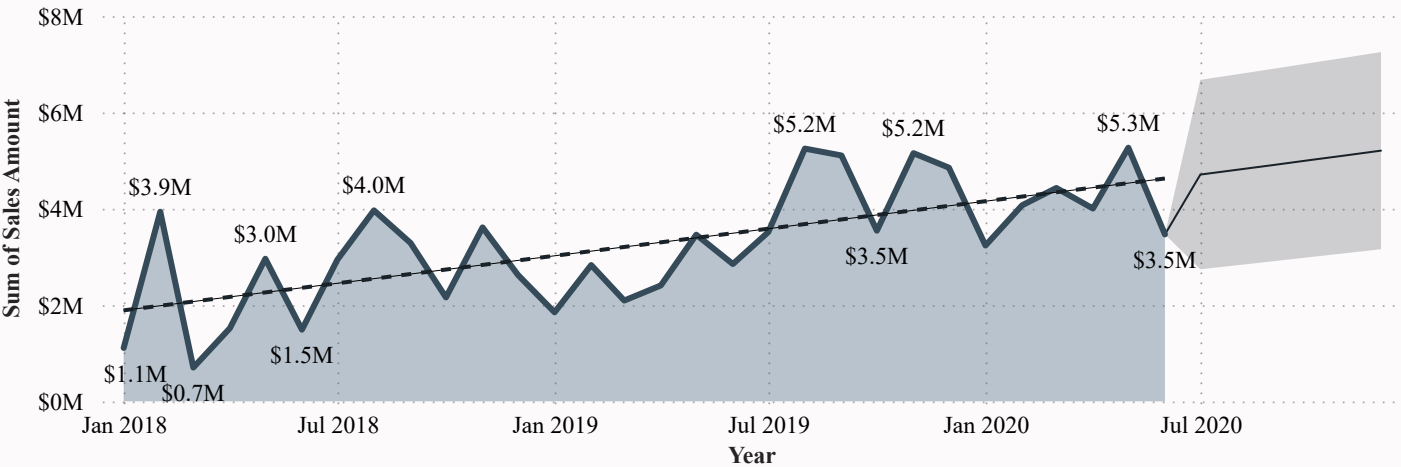


YoY Growth and Previous Year Sales by Date

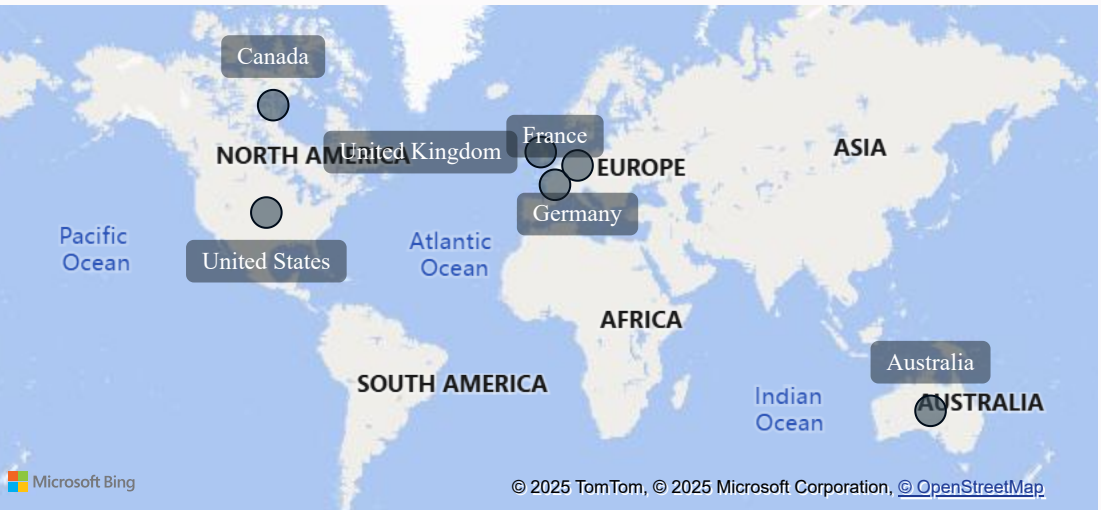


Next Page

Sum of Sales Amount by Year and Month



Sum of Order Quantity by Country-Region



NAVIGATION PAGE

Sales Overview

Product Analysis

Customer Insights

Region

All

Year

All

SALES OVERVIEW

\$97.66M

Sum of Sales Amount

\$107.43M

Sales Target

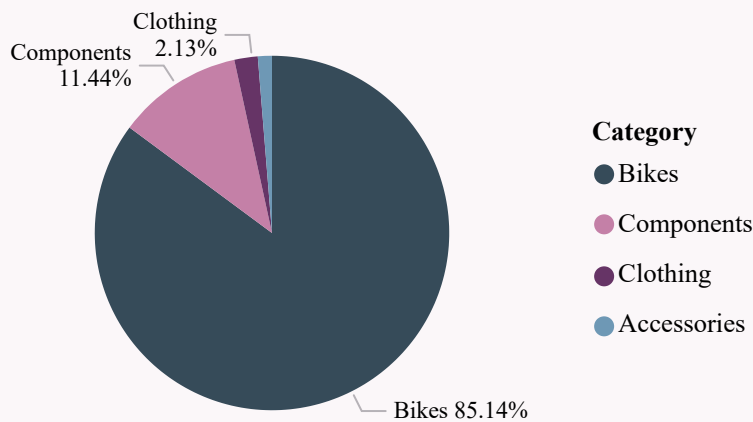
8.10K

Sales 99th Percentile

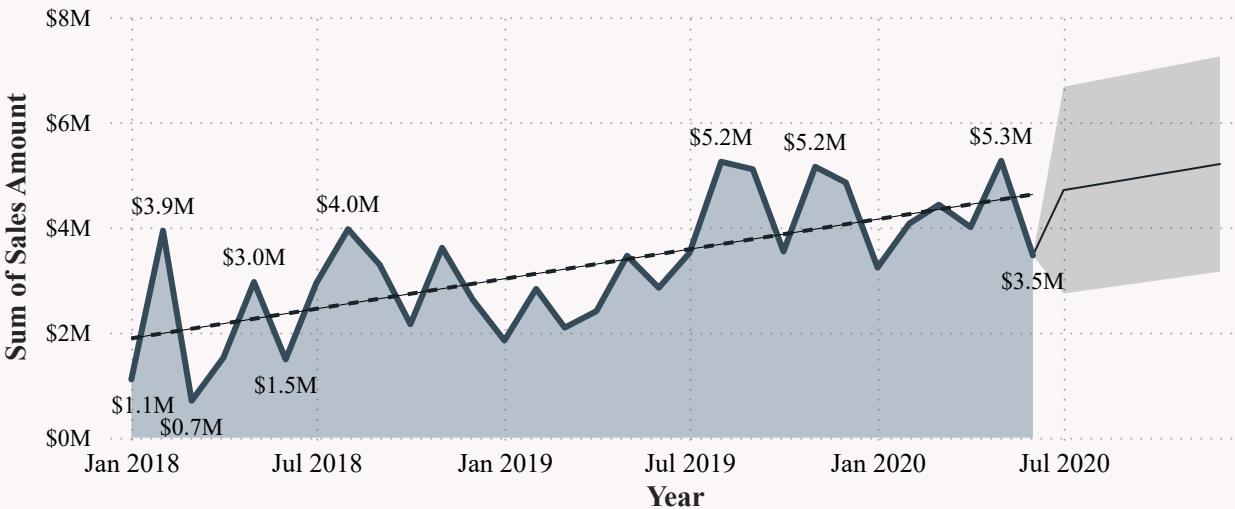
(\$9.77M)

Sales Variance

Sum of Sales Amount by Category



Sum of Sales Amount by Year and Month



Sum of Order Quantity by Country-Region



Total Sales and Sales Target by Date

373.02K!

Goal: \$410.3237621K (-9.09%)

YoY Growth and Previous Year Sales by Date

13.68!

Goal: \$25.4185469K (-99.95%)

NAVIGATION PAGE

Sales Overview

Product Analysis

Customer Insights

Category

All

Product Name

All

PRODUCT ANALYSIS

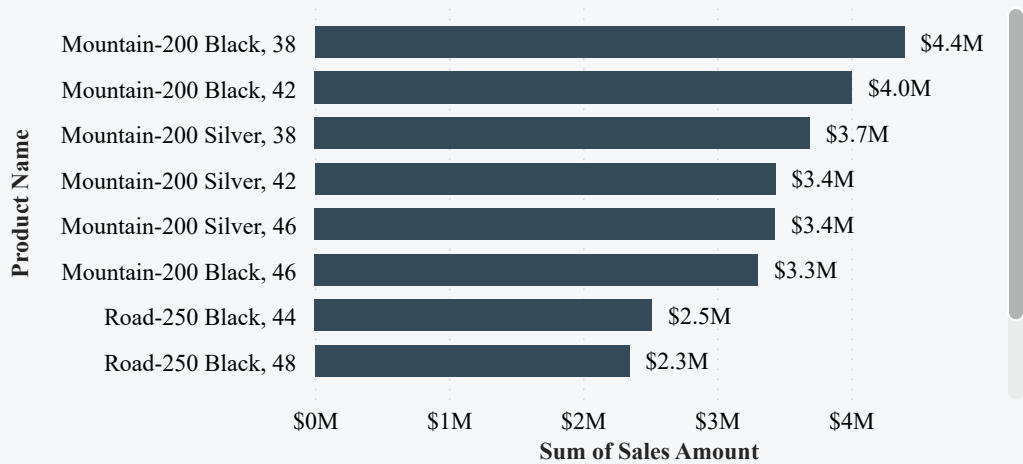
Accessories
First Category

Bib-Shorts
First Subcategory

Black
First Color

298.19K
Sum of List Price

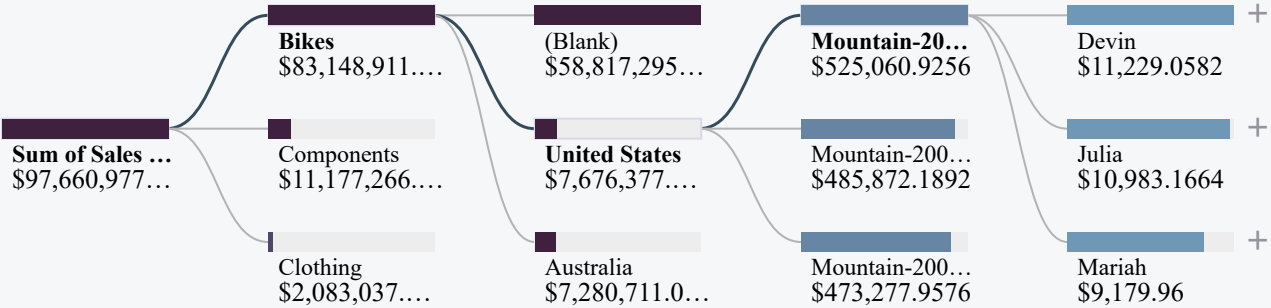
Sum of Sales Amount and Sum of Profit by Product Name



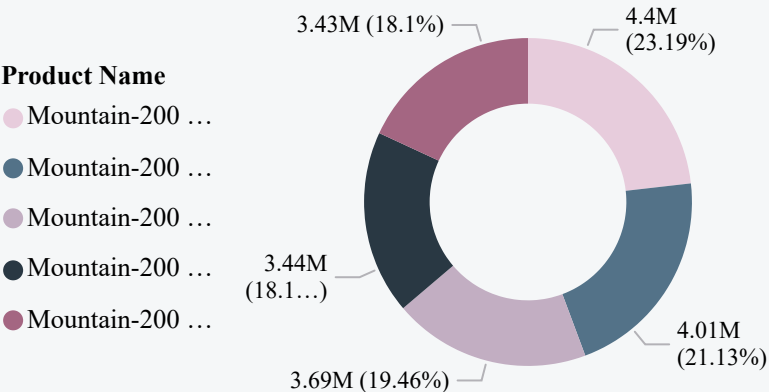
Sum of Order Quantity and Sum of Profit by Sales Category and Year



Category	Country-...	Product N...	First Name
Bikes	United States	Mountain-200...	



Top 5 Products by Running Total Sales



NAVIGATION PAGE

Sales Overview

Product Analysis

Customer Insights

Region

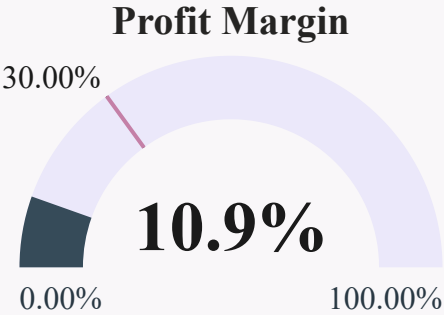
All

State-Province

All

CUSTOMER INSIGHTS

Total Sales, Budget and Total Cost



\$97,660,977.1802	\$10,616,616.3467	262594
Sum of Sales Amount	Sum of Profit	Sum of Order Quantity

Customer ID	First Name	Last Name	Sum of Sales Amount	Profit Margin	Sum of Profit
AW00019439	Franklin	Xu	\$4,349.8882	42.59%	\$1,852.8102
AW00013420	Jordan	Turner	\$4,798.33	41.70%	\$2,000.8378
AW00017103	Franklin	Xu	\$6,935.0825	41.13%	\$2,852.6313
AW00013263	Kate	Anand	\$10,872.06	39.77%	\$4,323.7181
AW00012655	Larry	Vazquez	\$10,899.62	39.83%	\$4,340.9707
AW00011242	Larry	Munoz	\$11,068.0082	41.45%	\$4,588.1801
AW00011420	Jordan	Turner	\$11,200.7696	41.68%	\$4,668.3191
AW00011417	Lacey	Zheng	\$11,248.4582	41.80%	\$4,701.8699
AW00011241	Lisa	Cai	\$11,469.1882	41.98%	\$4,815.1065
AW00011439	Janet	Munoz	\$12,489.1696	40.64%	\$5,075.8875
AW00011433	Maurice	Shan	\$12,909.6682	40.25%	\$5,196.5982
			\$72,288,828.5667	0.19%	\$137,034.7289
Total			\$72,397,068.8094	0.25%	\$181,451.6583