

Super Store Sales Dashboard

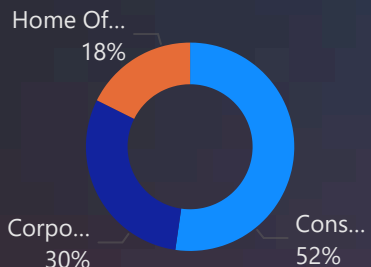
Central

East

South

West

Sum of Sales by Segment



Profit

10K

Sales

101K

Orders

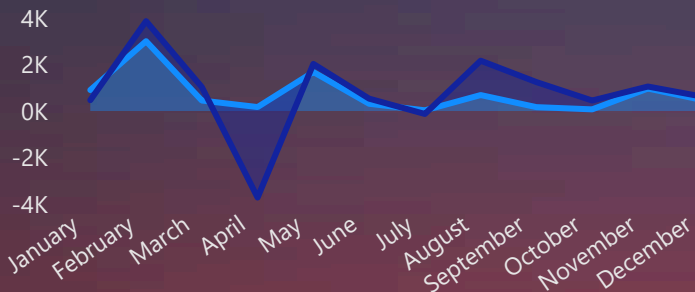
377

Quantity

1379

Monthly Profit by Year

Year ● 2019 ● 2020



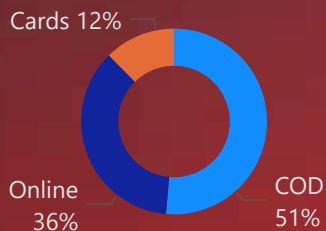
Sales by Ship Mode

Standard Class	47419.2
Second Class	24135.3
First Class	19624.8
Same Day	10054.3

Sum of Sales by Region

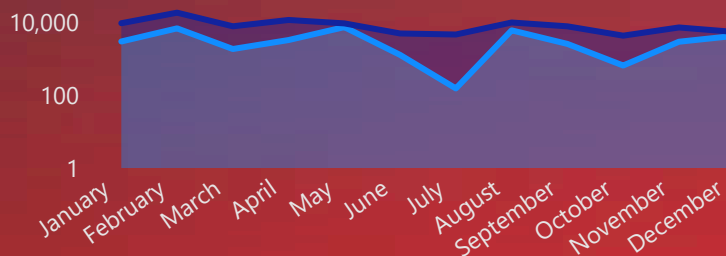


Sum of Sales by Payment Mode



Monthly Sales by Year

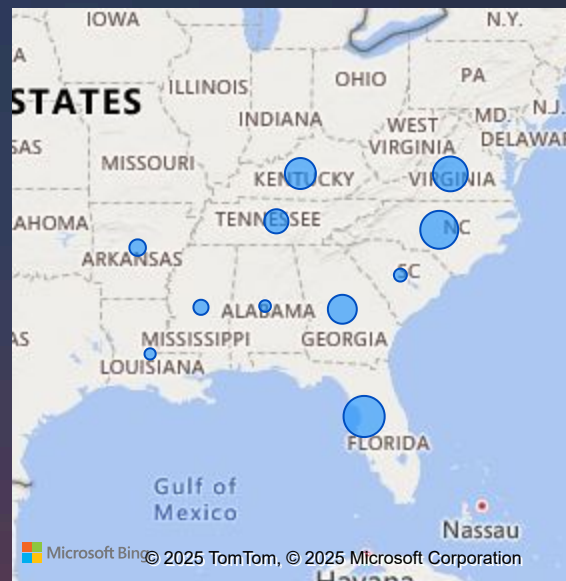
Year ● 2019 ● 2020



Sales by Category

Office Supplies	36968.1
Technology	35712.9
Furniture	28552.7

Sum of Sales and Sum of Profit by State



Sales by Sub Category

Tables	12.37K
Phones	12.26K
Machines	9.83K