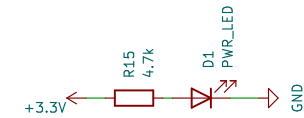
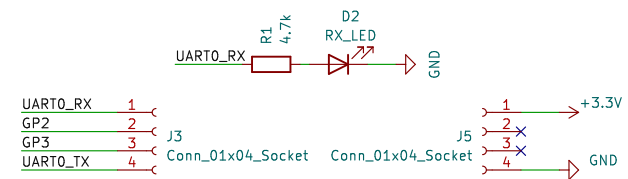


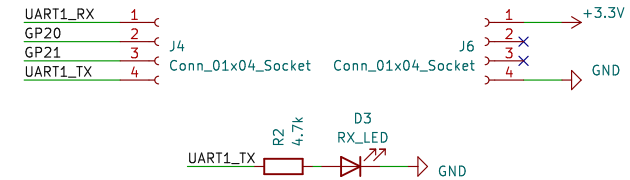
Pwr indicatie



DMX



E32



- H1 MountingHole
- H2 MountingHole
- H3 MountingHole
- H4 MountingHole

