

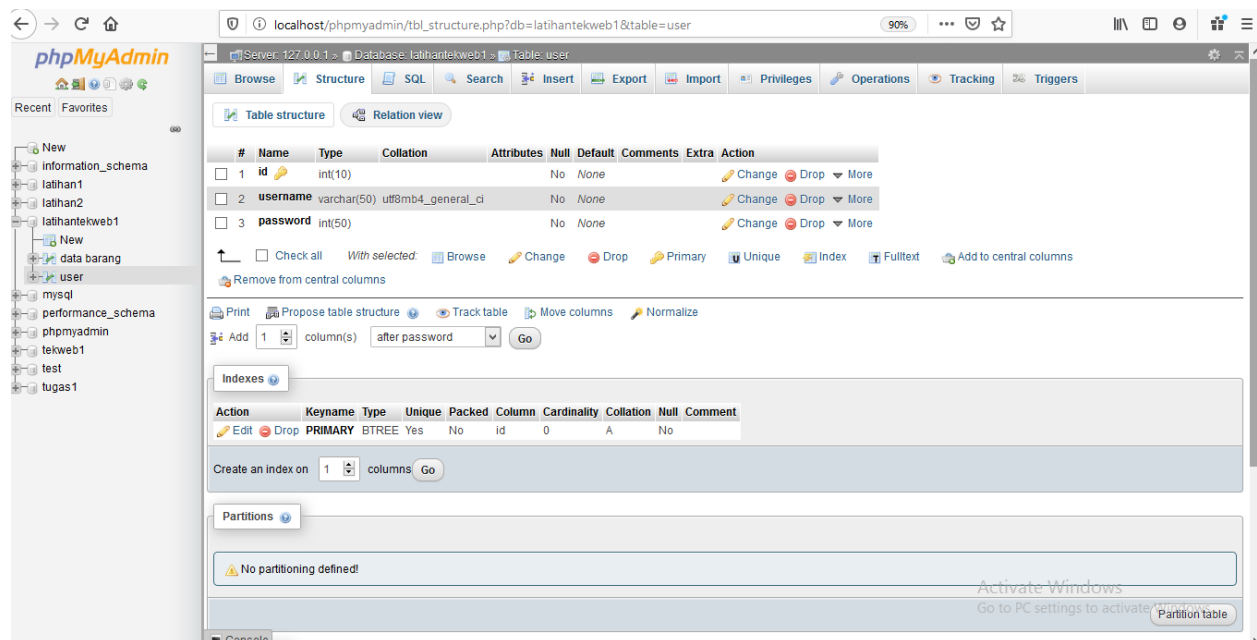
Nama : GRACSELLA TIANA

Kelas : TI.18.D6

Nim : 311810226

TUGAS PERTEMUAN KE-14 (Teknologi Web)

1. Table user



The screenshot displays the phpMyAdmin web interface. The browser address bar shows the URL: `localhost/phpmyadmin/tbl_structure.php?db=latihantekweb1&table=user`. The interface is divided into several sections:

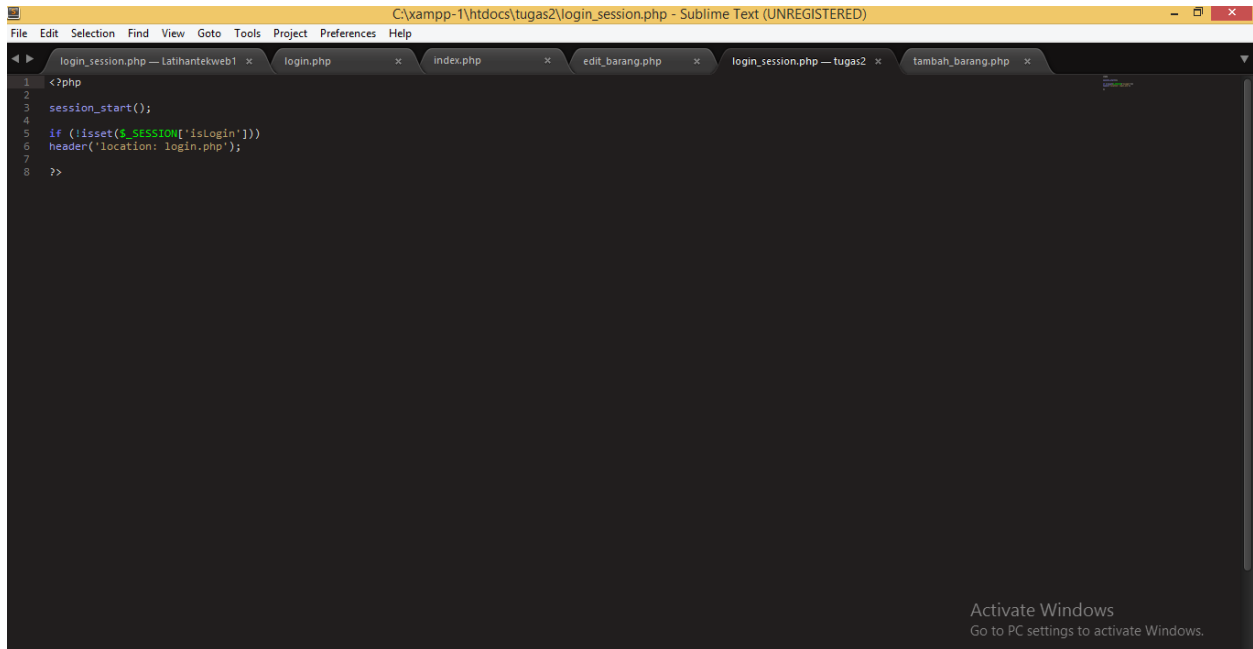
- Left Sidebar:** A tree view showing the database structure. The selected database is `latihantekweb1`, and the selected table is `user`.
- Top Navigation Bar:** Contains tabs for `Browse`, `Structure` (active), `SQL`, `Search`, `Insert`, `Export`, `Import`, `Privileges`, `Operations`, `Tracking`, and `Triggers`.
- Main Content Area:**
 - Table structure tab:** Shows the table's columns and their attributes.

#	Name	Type	Collation	Attributes	Null	Default	Comments	Extra	Action
1	id	int(10)			No	None			Change Drop More
2	username	varchar(50)	utf8mb4_general_ci		No	None			Change Drop More
3	password	int(50)			No	None			Change Drop More
 - Indexes tab:** Shows the primary key index for the 'id' column.

Action	Keyname	Type	Unique	Packed	Column	Cardinality	Collation	Null	Comment
Edit Drop	PRIMARY	BTREE	Yes	No	id	0	A	No	
 - Partitions tab:** Shows a message: "No partitioning defined!"

2. Login_session.php

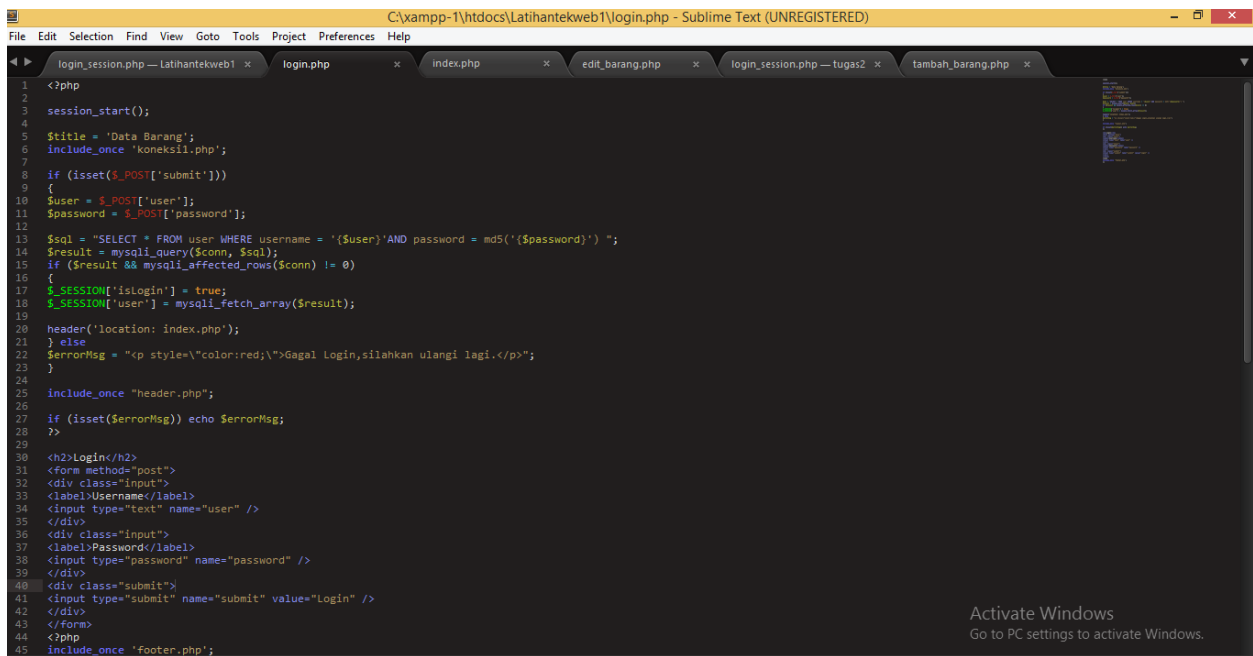
Input :



```
1 <?php
2
3 session_start();
4
5 if (!isset($_SESSION['islogin']))
6 header('location: login.php');
7
8 ?>
```

3. Login.php

Input :



```
1 <?php
2
3 session_start();
4
5 $title = 'Data Barang';
6 include_once 'koneksi.php';
7
8 if (isset($_POST['submit']))
9 {
10 $user = $_POST['user'];
11 $password = $_POST['password'];
12
13 $sql = "SELECT * FROM user WHERE username = '{$user}' AND password = md5('{$password}') ";
14 $result = mysqli_query($conn, $sql);
15 if ($result && mysqli_affected_rows($conn) != 0)
16 {
17 $_SESSION['islogin'] = true;
18 $_SESSION['user'] = mysqli_fetch_array($result);
19
20 header('location: index.php');
21 } else
22 $errorMsg = "<p style='color:red;'>Gagal login, silahkan ulangi lagi.</p>";
23 }
24
25 include_once "header.php";
26
27 if (isset($errorMsg)) echo $errorMsg;
28 ?>
29
30 <h2>Login</h2>
31 <form method="post">
32 <div class="input">
33 <label>Username</label>
34 <input type="text" name="user" />
35 </div>
36 <div class="input">
37 <label>Password</label>
38 <input type="password" name="password" />
39 </div>
40 <div class="submit">
41 <input type="submit" name="submit" value="Login" />
42 </div>
43 </form>
44 <?php
45 include_once 'footer.php';
```

Output :

← → ↻ 🏠 | 🛡️ ⓘ localhost/latihantekweb1/login.php | 90% | ⋮ 📄 ⌚ 🧑‍🚀 ☰

<

Data Barang

Login

Username

Password

Activate Windows
Go to PC settings to activate Windows.

Input username dan password :

← → ↻ 🏠 | 🛡️ ⓘ localhost/latihantekweb1/login.php | 90% | ⋮ 📄 ⌚ 🧑‍🚀 ☰

<

Data Barang

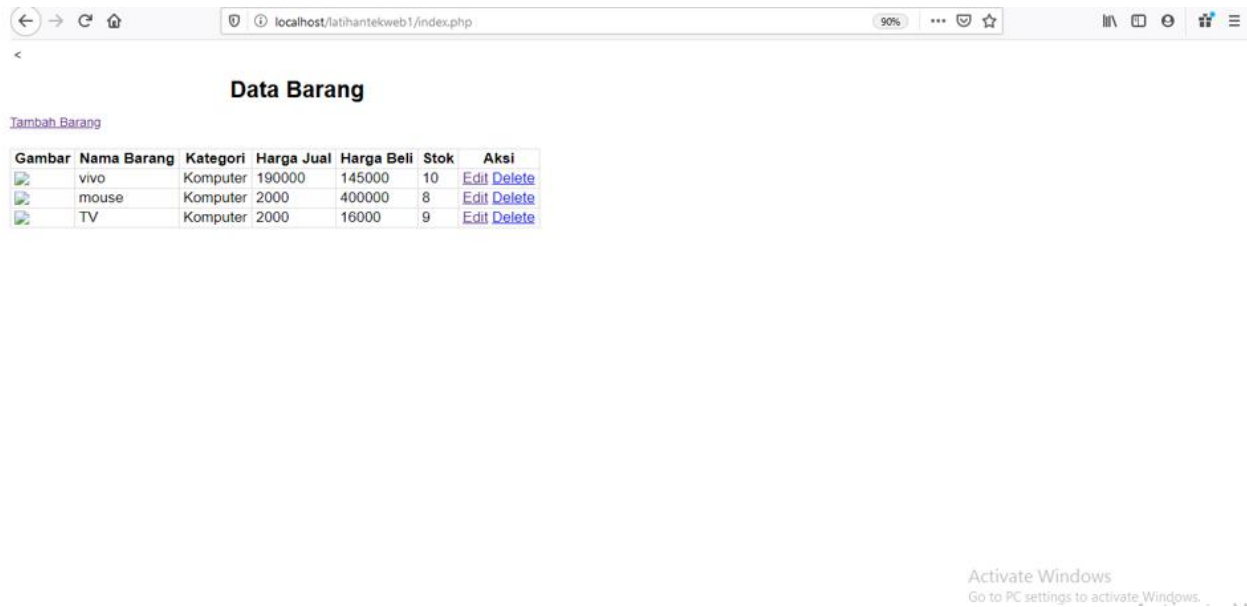
Login

Username

Password




Activate Windows
Go to PC settings to activate Windows.

Setelah input username dan password :



Data Barang

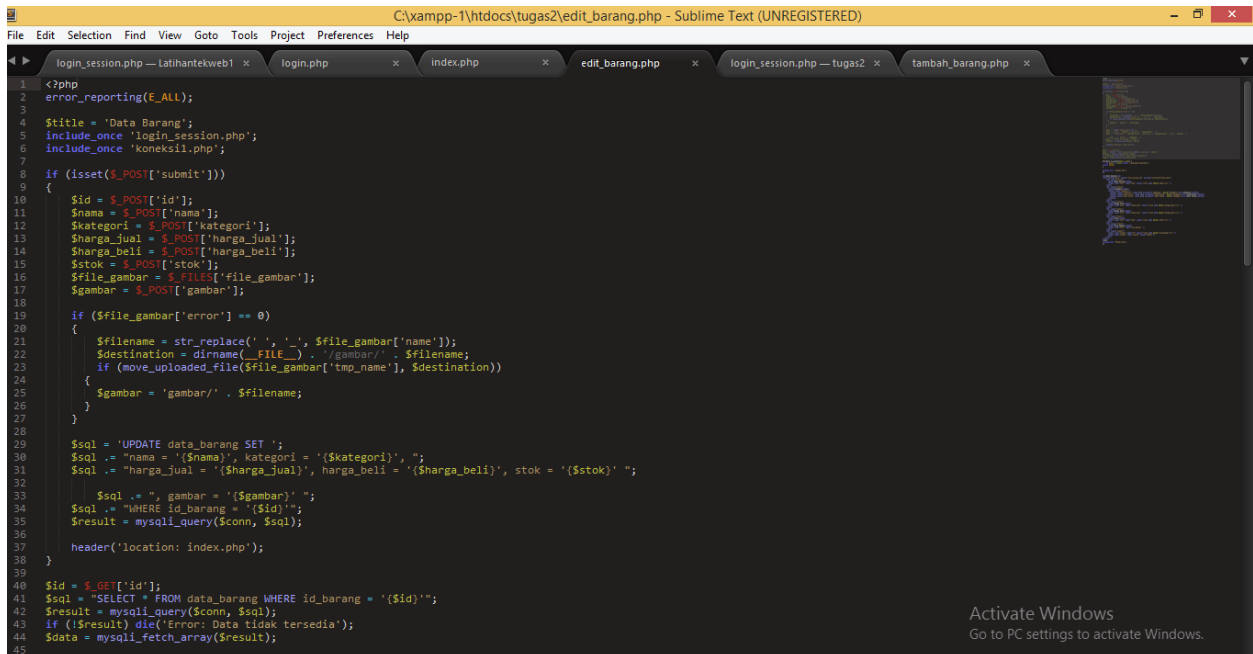
[Tambah Barang](#)

Gambar	Nama Barang	Kategori	Harga Jual	Harga Beli	Stok	Aksi
	vivo	Komputer	190000	145000	10	Edit Delete
	mouse	Komputer	2000	400000	8	Edit Delete
	TV	Komputer	2000	16000	9	Edit Delete

Activate Windows
Go to PC settings to activate Windows.

4. Edit_barang.php

Input :



```
<?php
error_reporting(E_ALL);

$title = 'Data Barang';
include_once 'login_session.php';
include_once 'koneksi.php';

if (isset($_POST['submit']))
{
    $id = $_POST['id'];
    $nama = $_POST['nama'];
    $kategori = $_POST['kategori'];
    $harga_jual = $_POST['harga_jual'];
    $harga_beli = $_POST['harga_beli'];
    $stok = $_POST['stok'];
    $file_gambar = $_FILES['file_gambar'];
    $gambar = $_POST['gambar'];

    if ($file_gambar['error'] == 0)
    {
        $filename = str_replace(' ', '-', $file_gambar['name']);
        $destination = dirname($_FILE_) . '/gambar/' . $filename;
        if (move_uploaded_file($file_gambar['tmp_name'], $destination))
        {
            $gambar = 'gambar/' . $filename;
        }
    }

    $sql = 'UPDATE data_barang SET ' ;
    $sql .= "nama = '{$nama}', kategori = '{$kategori}', " ;
    $sql .= "harga_jual = '{$harga_jual}', harga_beli = '{$harga_beli}', stok = '{$stok}' " ;
    $sql .= ", gambar = '{$gambar}' " ;
    $sql .= "WHERE id_barang = '{$id}'";
    $result = mysqli_query($conn, $sql);

    header('location: index.php');
}

$id = $_GET['id'];
$sql = "SELECT * FROM data_barang WHERE id_barang = '{$id}'";
$result = mysqli_query($conn, $sql);
if (!$result) die('Error: data tidak tersedia');
$data = mysqli_fetch_array($result);
```

Activate Windows
Go to PC settings to activate Windows.

Output :

localhost/latihantekweb1/edit_barang.php

Data Barang

Ubah Barang

Nama Barang

Kategori

Harga Jual

Harga Beli

Stok

File Gambar No file chosen




Activate Windows
Go to PC settings to activate Windows.

Before edit :

localhost/latihantekweb1/index.php

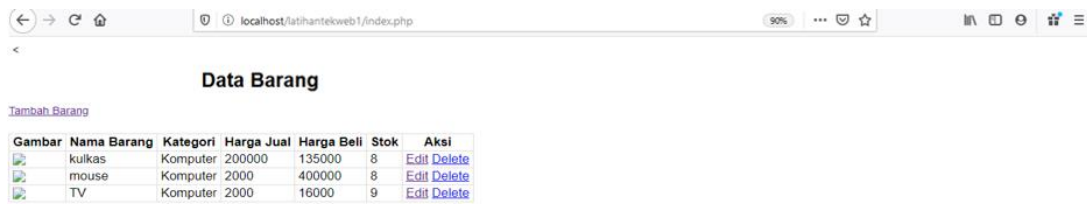
Data Barang




[Tambah Barang](#)

Gambar	Nama Barang	Kategori	Harga Jual	Harga Beli	Stok	Aksi
	vivo	Komputer	190000	145000	10	Edit Delete
	mouse	Komputer	2000	400000	8	Edit Delete
	TV	Komputer	2000	16000	9	Edit Delete

Activate Windows
Go to PC settings to activate Windows.

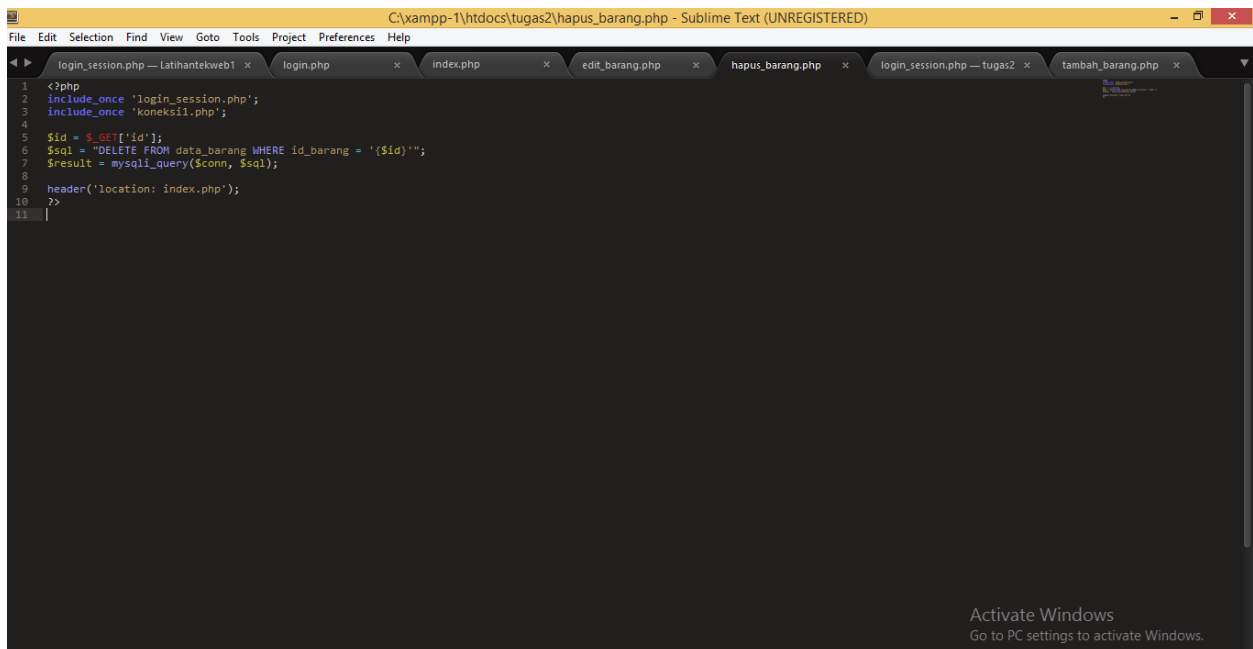
After edit :



Gambar	Nama Barang	Kategori	Harga Jual	Harga Beli	Stok	Aksi
	kulkas	Komputer	200000	135000	8	Edit Delete
	mouse	Komputer	2000	400000	8	Edit Delete
	TV	Komputer	2000	16000	9	Edit Delete

5. Hapus_barang.php

Input :



```
1 <?php
2 include_once 'login_session.php';
3 include_once 'koneksi1.php';
4
5 $id = $_GET['id'];
6 $sql = "DELETE FROM data_barang WHERE id_barang = '{$id}'";
7 $result = mysqli_query($conn, $sql);
8
9 header('location: index.php');
10 ?>
11
```

Before hapus barang :

Data Barang

[Tambah Barang](#)

Gambar	Nama Barang	Kategori	Harga Jual	Harga Beli	Stok	Aksi
	kulkas	Komputer	200000	135000	8	Edit Delete
	mouse	Komputer	2000	400000	8	Edit Delete

Activate Windows
Go to PC settings to activate Windows.

After hapus barang :

Data Barang

[Tambah Barang](#)

Gambar	Nama Barang	Kategori	Harga Jual	Harga Beli	Stok	Aksi
	kulkas	Komputer	200000	135000	8	Edit Delete

Activate Windows
Go to PC settings to activate Windows.