



TWILIGHT IMPERIUM[®]

FOURTH EDITION

LIVING RULES REFERENCE



Version 1.3

Fourth Edition Credits

FANTASY FLIGHT GAMES

FOURTH EDITION DEVELOPMENT	Dane Beltrami with Corey Konieczka
ORIGINAL GAME DESIGN AND TWILIGHT IMPERIUM SETTING AND FICTION	Christian T. Petersen
PRODUCER	Jason Walden
TECHNICAL WRITING	Adam Baker
EDITING AND PROOFREADING	Mark Pollard
BOARD GAME MANAGER	James Kniffen
TWILIGHT IMPERIUM STORY REVIEW	Matt Newman, Katrina Ostrander, and Sam Stewart
GRAPHIC DESIGN	Christopher Hosch with Wil Springer
GRAPHIC DESIGN MANAGER	Brian Schomburg
COVER ART	Scott Schomburg
MAP TILE ART	Stephen Somers
INTERIOR ART	Cristi Balanescu, Anders Finér, Tomasz Jedruszek, Alex Kim, and David Auden Nash
ART DIRECTION	Andy Christensen
SCULPTING	Neil Hagre, with Bexley Andrajack and Akshay Pathak
SCULPTING COORDINATOR	Niklas Norman
MANAGING ART DIRECTOR	Melissa Shetler
QUALITY ASSURANCE COORDINATOR	Zach Tewalthomas
SENIOR PROJECT MANAGER	John Franz-Wichlacz
SENIOR MANAGER OF PRODUCT DEVELOPMENT	Chris Gerber
CREATIVE DIRECTOR	Andrew Navaro

ASMODEE NORTH AMERICA

PRODUCTION COORDINATION	Marcia Colby, Jason Glawe, Liza Lundgren, and Johanna Whiting
PRODUCTION MANAGEMENT	Megan Duehn and Jason Beaudoin

PLAYTESTERS: Jason Aiken, Maxwell Andersen, Victor Andrade, Michael Beck, Tyler Beckett, Thomas Black, Zach Blomme, Brandon Bockhold, Michael Bomholt, JS Bragg, Ben Burch, Jonathan Bush, Stefano Carlino, Andrew Carr, Matt Carter, Federico Castelo, Kara Centell-Dunk, Roy Chartier, Daniel Lovat Clark, John Clarke, Kevin Collins, Rebecca Cofner, Glenn Cullen, Hayden Cunningham, Caterina D'Agostini, Stuart Day, Chris J Davis, Andrea Dell'Agnese & Julia Faeta, Pablo Densen, Ariel Dominelli, Tony Fanchi, Andrew Fischer, Simon Forsbrook, Alix Talbot Gagner, David Gagner, Ian Gillings, Molly Glover, Tino Gouvras, Chris Hardin, Alex Hartman, Ben Hodgson, Grace Holdinghaus, Chris Huter, Nate Kaplan, Daniel Keith, Erik Kemnitz, Jason Kerr, Jewel Kerr, Kees-jan Kleef, Lawrence Keohane, Ben Kline, Oli Lan, Jamie Lewis, Josh Lewis, Scott Lewis, Mark Larson, Ty Lunch, Kenneth Mackinhon, Greg Mahlum, Federico Martinez, Pim Mauve, Chris Mayfield, Michael McFadgen, Sam McGrath, Max McLaughlin-Callan, Sawyer Meegan, Mihai Georgescu, Troy Miller, Peter Leo Minor, Glenn Mondro, Riley Mullins, Will Mundy, Nathan Neeson, Ken Nelson, Eli Ninnemann, Ciaran O'Sullivan, Spencer Palmer, Robert Parkinson, Ryan Peck, Brandon Perdue, Ben Pletcher, Alex Porter, Jeremy Rainbow, Kendra Rainbow, Scott Randolph, Mike Reynolds, Daniel Smith, Joshua Stocks, Kramer Straube, Taylor Swain, AJ Swanson, Zach Tedford, Zeb Tedford, James Thorne, Jake Tighe, Regine Mualla Tighe, Aaron Uchytel, Jan-ees Voogd, Joris Voogd, Mark Wilkie, and Brandon Williams

Special thanks to all of our beta testers.

★ *A special thank you to Michael Bomholt, Scott Lewis, Matt Martens, Mark Miltenburg, Jorgen Peddersen, Matt Provisor, Dustin Shunta, and Clayton Threadgill for your assistance, and an additional thank you to everyone who submitted questions and suggestions for the FAQ.*



**FANTASY
FLIGHT
GAMES**

Fantasy Flight Games
1995 West County Road B2
Roseville, MN 55113
USA

Changelog

LIVING RULES REFERENCE VERSION 1.3 05/04/20

ERRATA

- ◆ Diplomacy Strategy Card

ADDITIONS, CLARIFICATIONS, AND CORRECTIONS

- ◆ Capacity 16.3
- ◆ Invasion 44.4
- ◆ Rerolls 63.3
- ◆ Space Combat 67.5

LIVING RULES REFERENCE VERSION 1.2 06/12/19

ERRATA

- ◆ Bribery Action Card
- ◆ Direct Hit Action Card
- ◆ Harrow L1Z1X Faction Ability
- ◆ Hegemonic Trade Policy Winnu Technology
- ◆ Political Favor Xxcha Promissory Note

CORRECTIONS

- ◆ Space Combat 67.4, 67.7
- ◆ Victory Points 87.7
- ◆ Fleet Pool 34.1, 34.3
- ◆ Gravity Rift 37.2
- ◆ Victory Points 87.7

ADDITIONS AND CLARIFICATIONS

- ◆ Abilities 1.11, 1.15
- ◆ Agenda Phase 8.19
- ◆ Anti-Fighter Barrage (Unit Ability) 10
- ◆ Attach 12.2
- ◆ Capacity 16.3
- ◆ Command Tokens 19.6
- ◆ Component Limitations 22.4
- ◆ Deals 27.3
- ◆ Elimination 31.5–31.10
- ◆ Exhausted 32.4
- ◆ Initiative 43.1
- ◆ Movement 49.6
- ◆ Objective Cards 52.7
- ◆ Space Cannon 66.2, 66.3, 66.5
- ◆ Space Combat 67.9
- ◆ Speaker 69.7
- ◆ Transport 84.1

LIVING RULES REFERENCE VERSION 1.1 02/03/18

ERRATA

- ◆ Devotion Yin Faction Ability
- ◆ Diplomacy Strategy Card
- ◆ Hyper Metabolism Technology
- ◆ Matriarch Naalu Flagship
- ◆ Unstable Planet Action Card
- ◆ Veto Action Card

CORRECTIONS

- ◆ Timing Moved to Abilities
- ◆ Complete Setup step 12, substep iii
- ◆ Action Cards 2.9, 2.10
- ◆ Commodities 20.2, 20.3
- ◆ Movement 49.4
 - ◆ Space Combat 67.5, 67.7
 - ◆ Warfare 88.3

ADDITIONS AND CLARIFICATIONS

- ◆ Abilities 1.12
- ◆ Action Cards 2.6, 2.7
- ◆ Action Phase 3.3
- ◆ Adjacency 6.2, 6.3
- ◆ Command Tokens 19.3, 19.6
- ◆ Component Limitations 22.4
- ◆ Control 24.5
- ◆ Fleet Pool 34.1
- ◆ Gravity Rift 37.2
- ◆ Ground Combat 38.4
- ◆ Producing Units 58.6
- ◆ Production 59.1
- ◆ Space Combat 67.9
- ◆ Valefar Assimilator 79.16–79.21
- ◆ Trade 81.4
- ◆ Transactions 83.6
- ◆ Victory Points 87.7

USING THIS REFERENCE

This document is the definitive source for all *Twilight Imperium: Fourth Edition* rules. The Living Rules Reference will occasionally be updated with additions, clarifications, errata, and an FAQ, changes to which are listed on page 3. Additionally, the related topics of each entry can be clicked to navigate to the associated section.

This reference includes two main sections: advanced concepts and the glossary. The advanced concepts section contains general rules that players should learn after playing their first game, including the complete setup rules.

The glossary provides players with detailed rules and clarifications listed in alphabetical order by topic. Players are encouraged to use the index on page 32 to find specific topics within the glossary.

GOLDEN RULES

The golden rules are fundamental game concepts on which all other game rules are built.

- If information in this Rules Reference contradicts the Learn to Play booklet, the Rules Reference takes precedence.
- If a card ability contradicts information in the Rules Reference, the card takes precedence. If both the card and the rules can be followed at the same time, they should be.
- If a card or faction ability uses the word “cannot,” it is absolute and cannot be overridden by other abilities.

COMPLETE SETUP

This section describes how to set up a game using all of the advanced rules. Note that some of these steps vary slightly from the “First-Game Setup” rules.

STEP 1—DETERMINE SPEAKER: Randomly determine one player to gain the speaker token; that player is the speaker.

STEP 2—CHOOSE FACTIONS: Each player chooses one faction sheet; this is their faction for the game. Each player places their faction sheet in their play area.

STEP 3—GATHER FACTION COMPONENTS: Each player takes the following components that have their faction’s icon:

- 1 home system tile
- 1 faction promissory note
- 17 control tokens
- 2 faction technology cards
- 16 command tokens
- faction-specific tokens

Each player places each of their faction components near their faction sheet. Players return all unused faction components to the game box.

NOTE: Only the Naalu Collective, the Nekro Virus, and the Ghosts of Creuss have faction-specific tokens:

STEP 4—CHOOSE COLOR: Each player chooses one color and takes the following components that correspond to that color.

- 59 plastic units
- 25 technology cards
- 1 command sheet
- 4 promissory notes

Each player combines their color-specific and faction technology cards into one technology deck and their color-specific and faction promissory note cards into one promissory note deck. Then, each player places their decks in their play area along with their command sheet and plastic units.

STEP 5—DISTRIBUTE STARTING PLANET CARDS: Each player takes the planet cards that correspond to the planets in their home system and places those cards faceup in their play area.

STEP 6—CREATE GAME BOARD: Place the Mecatol Rex system tile in the center of the common play area—this is the center of the galaxy. The galaxy will consist of three rings around Mecatol Rex. Each player’s home systems will be in a set position in the third ring. Use the “Game Board Setup” diagram to estimate where players’ home systems will be placed based on each player’s position around the game area. Then, create the game board following these steps:

- SEPARATE SYSTEMS:** Separate the system tiles into two piles using the color on the back of each tile: one pile of blue-backed system tiles and one pile of red-backed system tiles. Green-backed system tiles are home systems and are not separated into piles in this way.
- DEAL SYSTEM TILES:** Shuffle each pile of system tiles facedown. Then, deal facedown system tiles to each player according to player count:
 - **THREE-PLAYER:** Six blue and two red tiles are dealt to each player.
 - **FOUR-PLAYER:** Five blue and three red tiles are dealt to each player.
 - **FIVE-PLAYER:** Four blue and two red tiles are dealt to each player.
 - **SIX-PLAYER:** Three blue and two red tiles are dealt to each player.

NOTE: For a five-player game, one additional system tile will be needed. Before placing system tiles, the speaker draws one random red-backed system tile and places it faceup in any space adjacent to Mecatol Rex.

iii. **PLACE SYSTEM TILES:** First, players place their home systems in the approximate positions where they will connect to the galaxy. Then, starting with the speaker and proceeding clockwise, each player places one system tile faceup in the first ring around Mecatol Rex. After the last player has placed their first tile, they place a second tile. Then, the order of tile placement reverses and proceeds counterclockwise, until it reaches the speaker again, who places two tiles. Then, tile placement reverses again and proceeds clockwise. This process repeats until players have placed all of their tiles.

Each ring around Mecatol Rex must be fully built before any tile can be placed in the next ring. Anomaly system tiles **cannot** be placed next to one another unless there is no other option. Additionally, system tiles that contain the same type of wormhole **cannot** be placed next to one another unless there is no other option. After placing all of the dealt system tiles, players attach their home systems to the rest of the galaxy.

NOTE: During a five-player game, three players will be at a slight disadvantage based on their home systems' starting positions on the game board. After creating the game board, those players receive trade goods based on their positions. Use the diagram to the right to determine how many trade goods each of those players receives.

STEP 7—PLACE CUSTODIANS TOKEN: Place the custodians token in the center of the game board on Mecatol Rex.

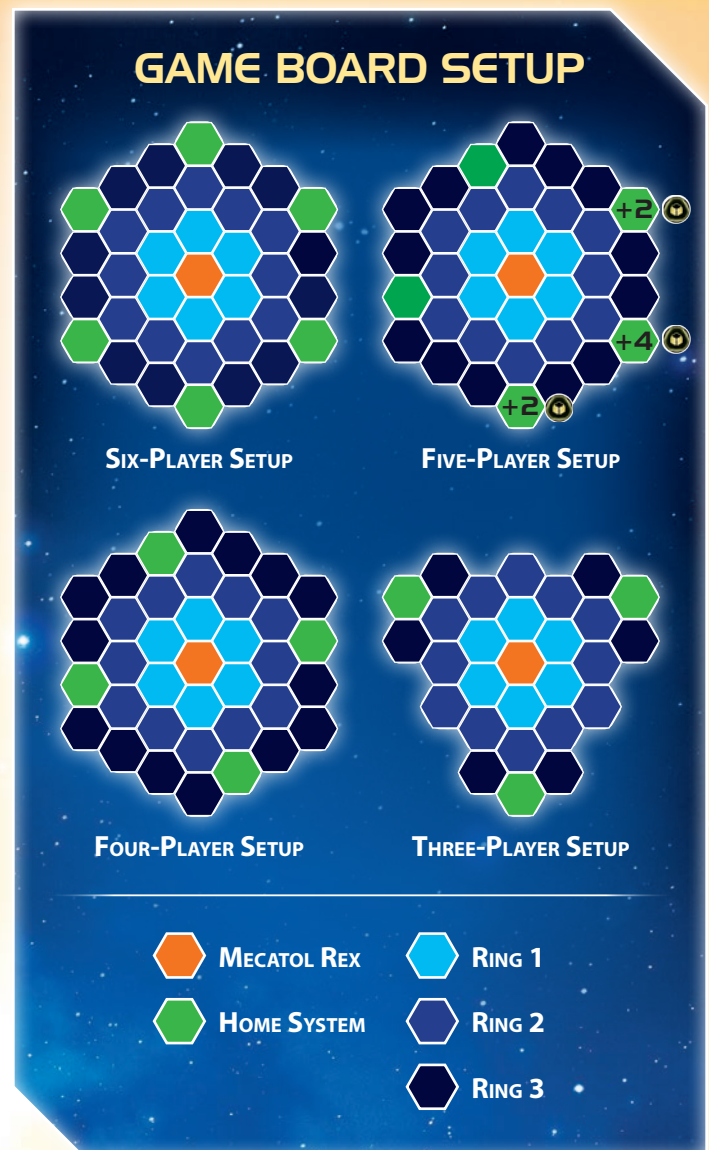
STEP 8—SHUFFLE COMMON DECKS: Shuffle the action card, agenda, stage I objective, stage II objective, and secret objective decks separately and place them in the common play area.

STEP 9—CREATE SUPPLY: Gather and create separate piles in the common play area for trade good tokens, fighter tokens, and infantry tokens.

STEP 10—GATHER STRATEGY CARDS: Place each of the eight strategy cards faceup in the common play area within reach of the speaker.

STEP 11—GATHER STARTING COMPONENTS: Each player gains the starting technologies and starting units listed on the back of their faction sheet. Each player places the technology cards faceup near their faction sheet and the starting units in their home system.

Each player places three command tokens in their tactic pool, three command tokens in their fleet pool, and two command tokens in their strategy pool.



STEP 12—PREPARE OBJECTIVES: Prepare objectives as follows:

- i. Each player draws two secret objectives and chooses one to keep. Shuffle the unchosen secret objectives back into the secret objective deck without revealing them.
- ii. Place the victory point track near the game board. As a group, players decide whether to play with the 10- or 14-space side of the victory point track faceup. Each player places one of their control tokens on the "0" space of the track.
- iii. The speaker deals five facedown stage I objectives and places them in a row above the victory point track. Then, the speaker deals five facedown stage II objectives and places them in a row below the victory point track.
- iv. The speaker reveals the first two stage I objectives.

GLOSSARY

This glossary provides players with detailed rules for *Twilight Imperium: Fourth Edition*, organized by topic. Players are encouraged to use the index on page 32 to find specific topics within the glossary.

I ABILITIES

Cards and faction sheets each have abilities that players can resolve to trigger various game effects.

- 1.1 Each ability describes when and how a player can resolve it.
 - If an ability with a specified duration is resolved, the effect of the ability remains through that duration, even if the component that caused the ability is removed.
- 1.2 If a card has multiple abilities, each ability is presented as its own paragraph.
- 1.3 If an ability contains the word “Action,” a player must use a component action during the action phase to resolve that ability.
- 1.4 If an ability uses the word “cannot,” that effect is absolute.
- 1.5 When a player resolves an ability, they must resolve the ability in its entirety. Any parts of the ability preceded by the word “may” are optional, and the player resolving the ability may choose not to resolve those parts.
- 1.6 Abilities on components that remain in play are mandatory unless those abilities use the word “may.”
- 1.7 If an ability has multiple effects separated by the word “and,” a player must resolve as many of the ability’s effects as possible. However, if the player cannot resolve all of its effects, that player is allowed to resolve as many as they can.

1.8 COSTS

- 1.9 Some abilities have a cost that is followed by an effect. The cost of an ability is separated from the effect by the word “to” or by a semicolon. A player cannot resolve the effect of such an ability if they cannot resolve that ability’s cost.
- 1.10 Some examples of an ability’s cost include spending resources, spending trade goods, spending command tokens, exhausting cards, and activating specific systems.

1.11 TIMING

- 1.12 If the timing of an ability uses the word “before” or “after,” the ability’s effect occurs immediately before or after the described timing event, respectively.
 - For example, if an ability is resolved “after a ship is destroyed,” the ability must be resolved as soon as the ship is destroyed and not later during that turn or round.
- 1.13 If the timing of an ability uses the word “when,” the ability’s effect occurs at the moment of the described timing event.

- Such an ability typically modifies or replaces the timing event in some way.

- 1.14 Effects that occur “when” an event happens take priority over effects that occur “after” an event happens.
- 1.15 If an ability uses the word “then,” a player must resolve the effect that occurs before the word “then” or they cannot resolve the effect that occurs after the word “then.”
- 1.16 Each ability can be resolved once for each occurrence of that ability’s timing event. For example, if an ability is resolved “At the start of combat,” it can be resolved at the start of each combat.
- 1.17 If there are multiple abilities that players wish to resolve at the same time during the **action phase**, each player takes a turn resolving an ability in initiative order, beginning with the active player. This process continues until each player has resolved each ability that they wish to resolve during that window.
- 1.18 If there are multiple abilities that players wish to resolve at the same time during the **strategy** or **agenda phases**, players take turns resolving abilities starting with the speaker and proceeding clockwise. This process continues until each player has resolved each ability that they wish to resolve during that window.

1.19 COMPONENT-SPECIFIC RULES

- 1.20 The opening paragraph of each ability found on an action card describes when a player can resolve that card’s ability.
- 1.21 The opening paragraph of most abilities found on promissory notes describes when a player can resolve that card’s ability.
 - Some promissory notes have abilities that trigger as soon as a player receives the card.
- 1.22 Abilities on agenda cards correspond to an outcome. Players resolve these abilities during the agenda phase after players vote for a particular outcome.
- 1.23 Each faction has faction abilities presented on its faction sheet. Each faction’s flagship has one or more unique abilities. Some abilities provide players with perpetual effects.
- 1.24 Some units have unit abilities. These abilities are named and presented above a unit’s attributes on a player’s faction sheet or on a unit upgrade card. Each unit ability has unique rules for when a player can resolve that ability. The following abilities are unit abilities:

• Anti-Fighter Barrage	• Production
• Bombardment	• Space Cannon
• Planetary Shield	• Sustain Damage
- 1.25 If a unit’s ability uses the phrase “this system” or “this planet,” the ability is referring to the system or planet that contains that unit.

RELATED TOPICS: [Action Cards](#), [Promissory Notes](#), [Strategy Card](#), [Technology](#)

2 ACTION CARDS

Action cards provide players with various abilities that they can resolve as described on the cards.



- 2.1 Each player draws one action card during each status phase.
- 2.2 Players can draw action cards by resolving the primary and secondary abilities of the “Politics” strategy card.
- 2.3 When a player draws an action card, they take the top card from the action card deck and add it to their hand of action cards.
- 2.4 Each player’s hand can have a maximum of **seven action cards**. If a player ever has more than seven action cards, that player must choose seven cards to keep and discard the rest.
 - A game effect can increase or decrease the number of cards a player’s hand can have.
- 2.5 A player’s action cards remain hidden from other players until those cards are played.
- 2.6 The first paragraph of each action card is presented in bold text and describes the timing of when that card’s ability can be resolved.
 - If an action card contains the word “Action,” a player must use a component action during the action phase to resolve the ability. A player cannot resolve a component action if they cannot completely resolve its ability.
 - Multiple action cards with the **same** name cannot be played during a single timing window to affect the same units or game effect. Canceled cards are not treated as being played.
- 2.7 To play an action card, a player reads and resolves the card’s ability text, making any decisions as prompted by the card. Then, that player discards the card, placing it in the action discard pile.
- 2.8 If an action card is canceled, that card has no effect and is discarded.

RELATED TOPICS: [Abilities](#), [Component Action](#), [Politics](#), [Status Phase](#)

3 ACTION PHASE

During the action phase, each player takes a turn in initiative order. During a player’s turn, they perform a single action. After each player has taken a turn, player turns begin again in initiative order. This process continues until all players have passed.

- 3.1 During a player’s turn, they may perform one of the following three types of actions: a strategic action, a tactical action, or a component action.
- 3.2 If a player cannot perform an action, they must pass.
- 3.3 After a player has passed, they have no further turns and cannot perform additional actions during that action phase.
 - During a turn that a player passes, they can resolve transactions and “at the start of your turn” abilities.
 - A player that has passed can still resolve the secondary ability of other players’ strategy cards.
 - It is possible for a player to perform multiple, consecutive actions during an action phase if all other players have passed during that action phase.
- 3.4 A player cannot pass until they have performed a strategic action.
 - During a three-player or four-player game, a player cannot pass until they have exhausted both of their strategy cards.
- 3.5 After all players have passed, play proceeds to the status phase.

RELATED TOPICS: [Component Action](#), [Game Round](#), [Status Phase](#), [Strategic Action](#), [Tactical Action](#)

4 ACTIVE PLAYER

The active player is the player taking a turn during the action phase.

- 4.1 During the action phase, the player who is first in initiative order is the first active player.
- 4.2 After the active player takes a turn, the next player in initiative order becomes the active player.
- 4.3 After the last player in initiative order takes a turn, the player who is first in initiative order becomes the active player again, and turns begin again in initiative order, ignoring any players who have already passed.

RELATED TOPICS: [Action Phase](#), [Initiative Order](#)

5 ACTIVE SYSTEM

The active system is the system that is activated during a tactical action.

- 5.1 When a player performs a tactical action, they activate a system by placing a command token from their tactic pool in that system. That system is the active system.

- 5.2 A player **cannot** activate a system that already contains one of their command tokens.
- 5.3 A player **can** activate a system that contains command tokens that match other players' factions.
- 5.4 A system remains the active system for the duration of the tactical action during which it was activated.

RELATED TOPICS: [Movement](#), [Tactical Action](#)

6 ADJACENCY

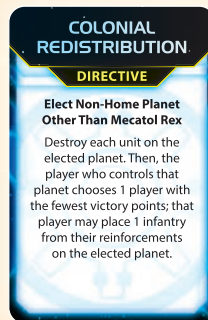
Two system tiles are adjacent to each other if any of the tiles' sides are touching each other.

- 6.1 A system that has a wormhole is treated as being adjacent to a system that has a matching wormhole.
- 6.2 A unit or planet is adjacent to all system tiles that are adjacent to the system tile that contains that unit or planet.
 - A system is not adjacent to itself.
- 6.3 A planet is treated as being adjacent to the system that contains that planet.

RELATED TOPICS: [Movement](#), [Neighbors](#), [Wormholes](#)

7 AGENDA CARD

Agenda cards represent galactic laws and policies. During each agenda phase, players cast votes for specific outcomes on two agenda cards.



- 7.1 There are two types of agenda cards: laws and directives.
- 7.2 Laws can permanently change the rules of the game.
- 7.3 When resolving a law, if a "For" outcome received the most votes, or if the law requires an election, the law's ability becomes a permanent part of the game. Players resolve the outcome and place the agenda card either in the common play area or in a player's play area, as dictated by the card.
- 7.4 If a law is in a player's play area as opposed to the common play area, that player owns that law.
- 7.5 If a law is discarded from play, that law's ability is no longer in effect. Place that card on the top of the agenda card discard pile.

- 7.6 If an "Against" outcome of a law received the most votes, players resolve the outcome and discard the agenda.
- 7.7 Directives provide one-time game effects.
- 7.8 When resolving a directive, players resolve the outcome that received the most votes and discard the agenda card.

RELATED TOPICS: [Agenda Phase](#), [Attach](#), [Victory Points](#)

8 AGENDA PHASE

During the agenda phase, players can cast votes on agendas that can change the rules of the game.

- 8.1 Players skip the agenda phase during the early portion of each game. After the custodians token is removed from Mecatol Rex, the agenda phase is added to each game round. To resolve the agenda phase, players perform the following steps:
- 8.2 **STEP 1—FIRST AGENDA:** Players resolve the first agenda by following these steps in order:
 - i. **REVEAL AGENDA:** The speaker draws one agenda card from the top of the agenda deck and reads it aloud to all players, including all of its possible outcomes.
 - ii. **VOTE:** Each player, starting with the player to the left of the speaker and continuing clockwise, can cast votes for an outcome of the current agenda.
 - iii. **RESOLVE OUTCOME:** Players tally each vote that was cast and resolve the outcome that received the most votes.
- 8.3 **STEP 2—SECOND AGENDA:** Players repeat the "First Agenda" step of this phase for a second agenda.
- 8.4 **STEP 3—READY PLANETS:** Each player readies each of their exhausted planets. Then, a new game round begins starting with the strategy phase.
- 8.5 **VOTING**
When voting during the agenda phase, a player can cast votes for a specific outcome of an agenda.
 - 8.6 To cast votes, a player exhausts any number of their planets and chooses an outcome. The number of votes cast for that outcome is equal to the combined influence values of the planets that the player exhausts.
 - When a player exhausts a planet to cast votes, that player must cast the full amount of votes provided by that planet.
 - 8.7 A player cannot cast votes for multiple outcomes of the same agenda. Each vote a player casts must be for the same outcome.
 - 8.8 Some agendas have "For" and "Against" outcomes. When a player casts votes on such an agenda, that player must cast their votes either "For" or "Against."

- 8.9 Some agendas instruct players to elect either a player or a planet. When a player casts votes for such an agenda, that player must cast their vote for an eligible player or planet as described on the agenda.
- 8.10 When electing a player, a player can cast votes for themselves.
- When resolving these agendas, the “elected player” is the player for whom the most votes are cast.
- 8.11 When electing a planet, a player must cast votes for a planet that is controlled by a player.
- When resolving these agendas, the “elected planet” is the planet that had the most votes cast for it.
- 8.12 When casting votes, a player must declare aloud the outcome for which their votes are being cast.
- 8.13 Trade goods cannot be spent to cast votes.
- 8.14 A player may choose to abstain by not casting any votes.
- 8.15 Some game effects allow a player to cast additional votes for an outcome. These votes cannot be cast for a different outcome than other votes cast by that player.
- 8.16 If a player cannot vote on an agenda because of a game effect, that player cannot cast votes for that agenda by exhausting planets or through any other game effect.

8.17 OUTCOMES


- 8.18 To resolve an outcome, the speaker follows the instructions on the agenda card.
- 8.19 If there is a tie for the outcome that received the most votes, or if no outcome receives any votes, the speaker decides which of the tied outcomes to resolve.
- The speaker’s decision is not a vote.
- 8.20 If an “Elect” or “For” outcome of a law was resolved, that card remains in play and permanently affects the game.
- 8.21 If a directive or an “Against” outcome of a law was resolved, that card is placed in the agenda discard pile.
- 8.22 Some game effects instruct a player to predict an outcome. To predict an outcome, a player declares aloud the outcome they think will receive the most votes. That player must make this prediction after the agenda is revealed but before any votes have been cast.
- A predicted outcome must be a possible outcome of the revealed agenda.
 - After resolving the outcome of the agenda, any abilities that were dependent upon predicting the outcome are resolved.

RELATED TOPICS: [Custodians Token](#), [Game Round](#), [Influence](#)


9 ANOMALIES

An anomaly is a system tile that has unique rules.


- 9.1 An anomaly is identified by a red border located on the tile’s corners.
- 9.2 There are four types of anomalies: asteroid fields, nebulae, supernovas, and gravity rifts.
- 9.3 Each type of anomaly is identified by its art, as follows:



Asteroid Field



Nebula



Supernova



Gravity Rift

RELATED TOPICS: [Asteroid Field](#), [Gravity Rift](#), [Movement](#), [Nebula](#), [Supernova](#), [System Tiles](#)

10 ANTI-FIGHTER BARRAGE (UNIT ABILITY)

A unit with the “Anti-Fighter Barrage” ability may be able to destroy an opponent’s fighters at the onset of a space battle. During the “Anti-Fighter Barrage” step of the first round of space combat, players perform the following steps:

- 10.1 **STEP 1**—Each player rolls dice for each of their units in the combat that has the “Anti-Fighter Barrage” ability; this is called an anti-fighter barrage roll. A hit is produced for each die roll that is equal to or greater than the unit’s anti-fighter barrage value.
- A unit’s “Anti-Fighter Barrage” ability is presented along with a unit’s attributes on faction sheets and unit upgrade technology cards.
 - The “Anti-Fighter Barrage” ability is displayed as “Anti-Fighter Barrage X (xY).” The X is the minimum value needed for a die to produce a hit, and Y is the number of dice rolled.
 - Game effects that reroll, modify, or otherwise affect combat rolls do not affect anti-fighter barrage rolls.
- 10.2 **STEP 2**—Each player must choose and destroy one of their fighters in the active system for each hit their opponent’s anti-fighter barrage roll produced.
- If a player has to assign more hits than they have fighters in the active system, the excess hits have no effect.

RELATED TOPICS: [Destroyed](#), [Space Combat](#)

11 ASTEROID FIELD

An asteroid field is an anomaly that affects movement.

- 11.1 A ship cannot move through or into an asteroid field.

RELATED TOPICS: [Anomalies](#)

12 ATTACH

Some game effects instruct a player to attach a card to a planet card. The attached card modifies that planet card in some way.

- 12.1 To attach a card to a planet card, a player places the card with the attach effect partially underneath the planet card.
- 12.2 If a player gains or loses control of planet that contains a card with an attach effect, the attached card stays with that planet.
- The attached card maintains its exhausted or readied state.

RELATED TOPICS: [Agenda Card](#), [Control](#), [Planets](#)

13 ATTACKER

During combat, the active player is the attacker.

RELATED TOPICS: [Defender](#), [Invasion](#), [Space Combat](#)

14 BLOCKADED

A player's unit with "Production" is blockaded if it is in a system that does not contain any of their ships and contains other players' ships.

- 14.1 A player cannot use a blockaded unit to produce ships; that player can still use a blockaded unit to produce ground forces.

RELATED TOPICS: [Producing Units](#), [Ships](#)

15 BOMBARDMENT (UNIT ABILITY)

A unit with the "Bombardment" ability may be able to destroy another player's ground forces during an invasion. During the "Bombardment" step, players perform the following steps:

- 15.1 **STEP 1—** The active player chooses which planet each of their units that has a "Bombardment" ability will bombard. Then, that player rolls dice for each of those units; this is called a bombardment roll. A hit is produced for each die roll that is equal to or greater than the unit's "Bombardment" value.
- A unit's "Bombardment" ability is presented along with a unit's attributes on faction sheets and unit upgrade technology cards.
 - The "Bombardment" ability is displayed as "Bombardment X (xY)." The X is the minimum value needed for a die to produce a hit, and Y is the number of dice rolled. Not all "Bombardment" abilities have a (Y) value; a bombardment roll for such a unit consists of one die.
 - Game effects that reroll, modify, or otherwise affect combat rolls do not affect bombardment rolls.

- Multiple planets in a system may be bombarded, but a player must declare which planet a unit is bombarding before making a bombardment roll.
 - The L1Z1X's "Harrow" ability does not affect the L1Z1X player's own ground forces.
 - Planets that contain a unit with the "Planetary Shield" ability cannot be bombarded.
- 15.2 **STEP 2—** The player who controls the planet that is being bombarded chooses and destroys one of their ground forces on that planet for each hit result the bombardment roll produced.
- If a player has to assign more hits than that player has ground forces, the excess hits have no effect.

RELATED TOPICS: [Invasion](#), [Planetary Shield](#)

16 CAPACITY (ATTRIBUTE)

Capacity is an attribute of some units that is presented on faction sheets and unit upgrade technology cards.

- 16.1 A unit's capacity value indicates the maximum combined number of fighters and ground forces that it can transport.
- 16.2 The combined capacity values of a player's ships in a system determine the number of fighters and ground forces that player can have in that system's space area.
- 16.3 If a player has more fighters and ground forces in the space area of a system than the total capacity of that player's ships in that system, that player must remove the excess units.
- A player can choose which of their excess units to remove.
 - Ground forces on planets do not count against capacity.
 - A player's fighters and ground forces do not count against capacity during combat. At the end of combat, any excess units are removed and returned to that player's reinforcements.
- 16.4 Fighters and ground forces are not assigned to specific ships, except while they are being transported.

RELATED TOPICS: [Movement](#), [Capacity](#), [Transport](#)

17 COMBAT (ATTRIBUTE)

Combat is an attribute of some units that is presented on faction sheets and unit upgrade technology cards.

- 17.1 During combat, if a unit's combat roll produces a result equal to or greater than its combat value, it produces a hit.
- 17.2 If a unit's combat value contains two or more burst icons, instead of rolling a single die, the player rolls one die for each burst icon when making that unit's combat rolls.

RELATED TOPICS: [Ground Combat](#), [Invasion](#), [Space Combat](#)

18 COMMAND SHEET

Each player has a command sheet that contains a strategy pool, a tactic pool, a fleet pool, a trade good area, and a quick reference.

- 18.1 The pools on the command sheet are where players place their command tokens. Command tokens in a player's pools are used by that player to perform strategic and tactical actions and to increase the number of ships that player can have in each system.
- 18.2 The trade good area on the command sheet is where a player places their trade good tokens; trade tokens in a player's trade good area can be spent by that player as resources, influence, or to resolve certain game effects that require trade goods.
- 18.3 Players who are familiar with the game can hide the quick reference by placing that portion of the command sheet under their faction sheets.



RELATED TOPICS: [Command Tokens](#), [Fleet Pool](#), [Strategic Action](#), [Tactical Action](#), [Trade Goods](#)

19 COMMAND TOKENS

Command tokens are a currency that players use to perform actions and expand their fleets.



- 19.1 Each player begins the game with eight tokens on their command sheet: three in their tactic pool, three in their fleet pool, and two in their strategy pool.
- Command tokens in the strategy and tactic pool are placed with the faction symbol faceup.
 - Command tokens in the fleet pool are placed with the ship silhouette faceup.
- 19.2 When a player gains a command token, they choose which of their three pools to place it in.
- 19.3 A player is limited by the amount of command tokens in their reinforcements.
- If a player would gain a command token but has none available in their reinforcements, that player cannot gain that command token.

- If a game effect would place a player's command token from their reinforcements and none are available, that player must take a token from a pool on their command sheet, unless the token would be placed into a system that already contains one of their command tokens.

- 19.4 During the action phase, a player can perform a tactical action by spending a command token from their tactic pool; they place the command token in a system.
- 19.5 After a player performs a strategic action during the action phase, each other player can resolve the secondary ability of that strategy card by spending a command token from their strategy pool.
- A player does not spend a command token to resolve the secondary ability of the "Leadership" strategy card.
- 19.6 If a game effect would place a player's command token in a system where they already have one, they place the token in their reinforcements instead. Any effects that resolve by placing that token are resolved as normal.

RELATED TOPICS: [Fleet Pool](#), [Leadership](#), [Reinforcements](#), [Strategic Action](#), [Tactical Action](#)

20 COMMODITIES

Commodities represent goods that are plentiful for their own faction and are desired by other factions. A commodity has no inherent game effects, but converts into a trade good if given to or received from another player.



- 20.1 Commodities and trade goods are represented by opposite sides of the same token.
- 20.2 The commodity value on a player's faction sheet indicates the maximum number of commodities that player can have.
- 20.3 When an effect instructs a player to replenish commodities, that player takes the number of commodity tokens necessary so that the amount of commodities that player has equals the commodity value on their faction sheet. Then, those tokens are placed faceup in the commodity area of that player's faction sheet.
- 20.4 When a player replenishes commodities, that player takes the commodity tokens from the supply.
- 20.5 Players can trade commodities following the rules for transactions. When a player receives a commodity from another player, the player who received that token converts it into a trade good by placing it in the trade good area of their command sheet with the trade good side faceup.
- That token is no longer a commodity token; it is a trade good token.
 - A player can trade commodity tokens before resolving a game effect that allows them to replenish commodities.

- 20.6 Any game effect that instructs a player to give a commodity to another player causes that commodity to be converted into a trade good.
- 20.7 A player cannot spend commodities; a player can only trade them during a transaction.
- 20.8 Commodity tokens come in values of one and three. A player can swap between these tokens as necessary.

RELATED TOPICS: [Deals](#), [Trade Goods](#), [Transactions](#)

21 COMPONENT ACTION

A component action is a type of action that a player can perform during their turn of an action phase.

- 21.1 Component actions can be found on various game components, including action cards, technology cards, and faction sheets. Each component action is indicated by an “Action” header.
- 21.2 To perform a component action, a player reads the action’s text and follows the instructions as described.
- 21.3 A component action cannot be performed if its ability cannot be completely resolved.
- 21.4 If a component action is canceled, it does not use that player’s action.

RELATED TOPICS: [Abilities](#), [Action Cards](#), [Action Phase](#), [Technology](#)

22 COMPONENT LIMITATIONS

If a component type is depleted during the game, players obey the following rules:

- 22.1 **DICE:** Dice are limitless. If a player needs to roll more dice than the game provides, that player should roll as many as possible, record the results, and then reroll dice as necessary.
- 22.2 **TOKENS:** Tokens are limited to those included in the game, except for the following:
 - Control Tokens
 - Trade Good Tokens
 - Fighter Tokens
 - Infantry Tokens
- 22.3 If any of the above tokens are depleted, players can use a suitable substitute, such as a coin or bead.
- 22.4 **UNITS:** Units are limited to those included in the game, except for fighters and ground forces.
 - When a player would place a unit, if there are none of that type left in their reinforcements, that player can remove a unit from any system that does not contain one of their command tokens and place that unit in their reinforcements. A player can remove any number of their units in this way; however, any units that are removed must be placed immediately. Abilities cannot force a player to remove and place a unit in this manner.

- When producing a fighter or infantry unit, a player can use a fighter or infantry token, as appropriate, from the supply instead of a plastic piece. These tokens must be accompanied by at least one plastic piece of the same type; players can swap infantry and fighter tokens for plastic pieces at any time.

- 22.5 **CARDS:** When a deck is depleted, players shuffle the deck’s discard pile and place it facedown to create a new deck.

RELATED TOPICS: [Producing Units](#), [Units](#)

23 CONSTRUCTION (STRATEGY CARD)

The “Construction” strategy card allows players to construct structures on planets they control. This card’s initiative value is “4.”

- 23.1 During the action phase, if the active player has the “Construction” strategy card, they can perform a strategic action to resolve that card’s primary ability.
- 23.2 To resolve the primary ability on the “Construction” strategy card, the active player may place either one PDS or one space dock on a planet they control. Then, that player may place an additional PDS on a planet they control.
 - The structures can be placed on the same planet or different planets.
 - The structures can be placed in any systems, regardless of whether the player has a command token in the system or not.
- 23.3 After the active player resolves the primary ability of the “Construction” strategy card, each other player, beginning with the player to the left of the active player and proceeding clockwise, may spend one command token from their strategy pool and place that command token in any system. If that player already has a command token in that system, the spent token is returned to their reinforcements instead. Then, that player places either one PDS or one space dock on a planet they control in that system.
- 23.4 When a player places either a PDS or space dock using the “Construction” strategy card, they take that PDS or space dock from their reinforcements.
 - If a player does not have the unit in their reinforcements, that player can remove a unit from any system that does not contain one of their command tokens and place that unit in their reinforcements. Then, that player must place the unit on the game board as instructed by the effect that is placing the unit.

RELATED TOPICS: [Initiative Order](#), [Strategic Action](#), [Strategy Card](#), [Structures](#)

24 CONTROL

Each player begins the game with control of each planet in their home system. During the game, players can gain control of additional planets.

- 24.1 When a player gains control of a planet, they take the planet card that corresponds to that planet and place it in their play area; that card is exhausted.
- If a player is the first player to control a planet, they take the planet card from the planet card deck.
 - If another player controls the planet, they take that planet's card from the other player's play area.
- 24.2 A player cannot gain control of a planet that they already control.
- 24.3 While a player controls a planet, that planet's card remains in their play area until they lose control of that planet.
- 24.4 A player can control a planet that they do not have any units on; that player places a control token on that planet to mark that they control it.
- 24.5 A player loses control of a planet if they no longer have units on it **and** another player has units on it.
- The player that placed units on the planet gains control of that planet.
 - During the invasion step of a tactical action, control is determined during the "Establish Control" step instead.
- 24.6 A player can lose control of a planet through some game effects.
- 24.7 If a player loses control of a planet that contains their control token, they remove their control token from the planet.

RELATED TOPICS: [Attach](#), [Exhausted](#), [Invasion](#), [Planets](#)

25 COST (ATTRIBUTE)

Cost is an attribute of some units that is presented on faction sheets and unit upgrade technology cards. A unit's cost determines the number of resources a player must spend to produce that unit.

- 25.1 To produce a unit, a player must spend a number of resources equal to or greater than the cost of the unit they are producing.
- 25.2 If the cost is accompanied by two icons—typically for fighters and ground forces—a player produces two of that unit for that cost.
- 25.3 If a unit does not have a cost, it cannot be produced.
- Structures do not have costs and are usually placed by resolving the "Construction" strategy card.

RELATED TOPICS: [Producing Units](#), [Resources](#)

26 CUSTODIANS TOKEN

The custodians token begins each game on Mecatol Rex. The token represents the caretakers that safeguard the seat of the empire until such time as the galactic council can be reconvened.



- 26.1 Units can move into the system that contains Mecatol Rex following normal rules; however, players cannot commit ground forces to land on Mecatol Rex until the custodians token is removed from the planet.
- 26.2 Before the "Commit Ground Forces" step of an invasion, the active player can remove the custodians token from Mecatol Rex by spending six influence. Then, that player must commit at least one ground force to land on the planet.
- If a player cannot commit ground forces to land on Mecatol Rex, they cannot remove the custodians token.
- 26.3 When a player removes the custodians token from Mecatol Rex, they take the token from the game board and place it in their play area. Then, they gain one victory point.
- 26.4 After a player removes the custodians token from Mecatol Rex, the agenda phase is added to all subsequent game rounds, including the game round during which the custodians token was removed from Mecatol Rex.

RELATED TOPICS: [Agenda Phase](#), [Influence](#), [Victory Points](#)

27 DEALS

A deal is an agreement between two players that may or may not include a transaction that involves physical components.

- 27.1 Players can make deals with each other at any time, even if they are not neighbors. However, deals that include a transaction must follow the rules for transactions, including that the players be neighbors.
- 27.2 Deals are binding or non-binding according to the conditions of the deal.
- 27.3 If the terms of a deal can be resolved immediately, it is a binding deal. When a deal is binding, a player must adhere to the terms of the agreement and whatever transactions, if any, were agreed upon.
- The results of playing an action card, including the act of successfully resolving a card, are not instantaneous and cannot be guaranteed. They cannot be part of a binding deal.
- 27.4 If the terms of a deal cannot be resolved immediately, it is a non-binding deal. When a deal is non-binding, a player does not have to adhere to any part of the agreement.

RELATED TOPICS: [Promissory Notes](#), [Trade Goods](#)

28 DEFENDER

During either a space or ground combat, the player who is not the active player is the defender.

RELATED TOPICS: [Attacker](#), [Invasion](#), [Nebula](#), [Space Combat](#)

29 DESTROYED

Various game effects can cause a unit to be destroyed. When a player's unit is destroyed, it is removed from the game board and returned to their reinforcements.

- 29.1 When a player assigns hits that were produced against their units, that player chooses a number of their units to be destroyed equal to the number of hits produced against those units.
- 29.2 If a player's unit is removed from the board by a game effect, it is not treated as being destroyed; effects that trigger when a unit is destroyed are not triggered.

RELATED TOPICS: [Anti-Fighter Barrage](#), [Bombardment](#), [Space Cannon](#), [Space Combat](#), [Sustain Damage](#)

30 DIPLOMACY (STRATEGY CARD)

The "Diplomacy" strategy card can be used to preemptively prevent other players from activating a specific system. It can also be used to ready planets. This card's initiative value is "2."

- 30.1 During the action phase, if the active player has the "Diplomacy" strategy card, they can perform a strategic action to resolve that card's primary ability.
- 30.2 To resolve the primary ability on the "Diplomacy" strategy card, the active player chooses a system that contains a planet they control other than the Mecatol Rex system; each other player places one command token from their reinforcements in that system. Then, the active player readies any two of their exhausted planets.
 - If a player has no command tokens in their reinforcements, that player places one command token of their choice from their command sheet.
 - If a player already has a command token in the chosen system, they do not place a command token there.
- 30.3 After the active player resolves the primary ability of the "Diplomacy" strategy card, each other player, beginning with the player to the left of the active player and proceeding clockwise, may spend one command token from their strategy pool to ready up to two exhausted planets they control.

RELATED TOPICS: [Active System](#), [Command Tokens](#), [Initiative Order](#), [Planets](#), [Readied](#), [Strategic Action](#), [Strategy Card](#)

31 ELIMINATION

A player who is eliminated is no longer part of the game.

- 31.1 A player is eliminated when they meet **all** of the following three conditions:
 - The player has no ground forces on the game board.
 - The player has no unit that has "Production."
 - The player does not control any planets.

- 31.2 When a player becomes eliminated, all of the units, command tokens, control tokens, promissory notes, technologies, command sheets, and the faction sheet that matches that player's faction or color are returned to the game box, including those in their reinforcements.
- 31.3 When a player becomes eliminated, all agenda cards they own are discarded.
- 31.4 When a player becomes eliminated, each promissory note they have that matches another player's faction or color is returned to that player.
 - Promissory notes that match the eliminated player are returned to the game box, even if another player has them.
- 31.5 When a player becomes eliminated, each action card in their hand is discarded.
- 31.6 When a player becomes eliminated, their strategy cards are returned to the common play area whether those cards have been exhausted or not.
- 31.7 When a player becomes eliminated, their secret objectives are shuffled back into the secret objective deck whether those secret objectives have been completed or not.
- 31.8 If the speaker becomes eliminated, the speaker token passes to the player to the speaker's left.
- 31.9 If a game that started with five or more players becomes a game with four or fewer players due to elimination, the players continue to select only one strategy card during the strategy phase.
- 31.10 When players are eliminated, faction-specific tokens interact with the game as follows:
 - If a player becomes eliminated and the Nekro Virus' assimilator "X" or assimilator "Y" token is placed on one of their faction technologies, that technology remains in play.
 - If the Ghost of Creuss player becomes eliminated, their wormhole tokens remain on the game board for the remainder of the game.
 - If the Naalu player becomes eliminated while another player has the Naalu player's "0" token, that token remains with its current player until the end of the status phase, and then it is removed from play.

RELATED TOPICS: [Agenda Card](#), [Control](#), [Ground Forces](#), [Production](#), [Promissory Notes](#)

32 EXHAUSTED

Some cards can be exhausted. A player cannot resolve abilities or spend the resources or influence of an exhausted card.

- 32.1 To exhaust a card, a player flips the card facedown.
- 32.2 During the "Ready Cards" step of the status phase, each player readies all of their exhausted cards by flipping those cards faceup.

- 32.3 A player exhausts their planet cards to spend **either** the resources or influence on that card.
- 32.4 Abilities, including some found on technology cards, may instruct a player to exhaust a card to resolve those abilities. If a card is already exhausted, it cannot be exhausted again.
- Passive abilities on an exhausted card are still in effect while that card is exhausted.
- 32.5 After a player performs a strategic action, they exhaust the strategy card that corresponds to that action.

RELATED TOPICS: [Influence](#), [Planets](#), [Resources](#), [Status Phase](#)

33 FIGHTER TOKENS

A fighter token functions as a plastic fighter unit for all game purposes.



- 33.1 When producing a fighter unit, a player can use a fighter token from the supply instead of a plastic piece.
- 33.2 Players can replace their plastic fighters with tokens at any time.
- 33.3 If a player ever has a fighter token in a system that does not contain one of their plastic fighters, that player must replace it with a plastic fighter from their reinforcements.
- If the player cannot replace the token, the unit is destroyed.
- 33.4 Fighter tokens come in values of one and three. A player can swap between these tokens as necessary.

RELATED TOPICS: [Infantry Tokens](#), [Producing Units](#)

34 FLEET POOL

The fleet pool is an area of a player's command sheet.

- 34.1 The number of command tokens in a player's fleet pool indicates the maximum number of non-fighter ships that a player can have in a system.
- Units that are on planets or that count against a player's capacity do not count against that player's fleet pool.
 - Units that are being transported through systems do not count against a player's fleet pool in those systems.
- 34.2 Players place command tokens in their fleet pools with the ship silhouette faceup.
- 34.3 If at any time the number of a player's non-fighter ships in a system exceeds the number of tokens in that player's fleet pool, they choose and remove excess ships in that system, returning those units to their reinforcements.
- 34.4 Players do not spend command tokens from this pool unless a game effect specifically allows it.

RELATED TOPICS: [Capacity](#), [Command Sheet](#), [Command Tokens](#), [Ships](#), [System Tiles](#)

35 GAME BOARD

The game board consists of all system tiles in play.

- 35.1 The game board consists of all system tiles that were placed during setup, even if the sides of those tiles do not touch any other system tiles, such as the Ghosts of Creuss' home system.
- 35.2 A system tile is on the edge of the game board if any of its sides aren't touching another system tile.

RELATED TOPICS: [System Tiles](#)

36 GAME ROUND

A game round consists of the following four phases:

- | | |
|-------------------|-----------------|
| 1. Strategy Phase | 3. Status Phase |
| 2. Action Phase | 4. Agenda Phase |

- 36.1 Players skip the agenda phase during the early portion of each game. After the custodians token is removed from Mecatol Rex, the agenda phase is added to each game round.
- 36.2 Player turns occur during the action phase.
- 36.3 Abilities that last until the end of a player's turn do not persist for the duration of a game round or into the other phases of that game round. Those effects end at the end of that player's turn, before the next player's turn begins.

RELATED TOPICS: [Action Phase](#), [Agenda Phase](#), [Custodians Token](#), [Status Phase](#), [Strategy Phase](#)

37 GRAVITY RIFT

A gravity rift is an anomaly that affects movement.

- 37.1 A ship that will move out of or through a gravity rift at any time during its movement, applies +1 to its move value.
- This can allow a ship to reach the active system from farther away than it normally could.
- 37.2 For each ship that would move out of or through a gravity rift, one die is rolled immediately before it exits the gravity rift system; on a result of 1–3, that ship is removed from the board.
- Dice are not rolled for units that are being transported by ships that have capacity.
 - Units that are being transported are removed from the board if the ship transporting them is removed from the board.
 - Units that are removed are returned to the player's reinforcements.
- 37.3 A gravity rift can affect the same ship multiple times during a single movement.

RELATED TOPICS: [Anomalies](#), [Movement](#)

38 GROUND COMBAT

During the “Ground Combat” step of an invasion, if the active player has ground forces on a planet that contains another player’s ground forces, those players resolve a ground combat on that planet. To resolve a ground combat, players perform the following steps:

- 38.1 **STEP 1—ROLL DICE:** Each player rolls one die for each ground force they have on the planet; this is a combat roll. If a unit’s combat roll produces a result that is equal to or greater than that unit’s combat value, that roll produces a hit.
- If a unit’s combat value contains two or more burst icons, the player rolls one die for each burst icon instead.
- 38.2 **STEP 2—ASSIGN HITS:** Each player in the combat must choose one of their own ground forces on the planet to be destroyed for each hit result their opponent produced.
- When a unit is destroyed, the player who controls that unit removes it from the board and places it in their reinforcements.
- 38.3 After assigning hits, if both players still have ground forces on the planet, players resolve a new combat round starting with the “Roll Dice” step.
- 38.4 Ground combat ends when only one player (or neither player) has ground forces on the planet.
- During the first round of a combat, “start of combat” and “start of combat round” effects occur during the same timing window.
 - During the last round of a combat, “end of combat” and “end of combat round” effects occur during the same timing window.
 - After a combat ends, the player with one or more ground forces remaining on the planet is the winner of the combat; the other player is the loser of the combat.
 - If neither player has a ground force remaining, there is no winner; the combat ends in a draw.

RELATED TOPICS: [Invasion](#), [Planets](#)

39 GROUND FORCES

A ground force is a type of unit. All infantry units in the game are ground forces. Some races have unique infantry units.

- 39.1 Ground forces are always on planets, in a space area with ships that have capacity values, or being transported by those ships.
- 39.2 Ground forces being transported by a ship are placed in a system’s space area along with the ship that is transporting them.
- 39.3 There is no limit to the number of ground forces a player can have on a planet.

RELATED TOPICS: [Capacity](#), [Control](#), [Infantry Tokens](#), [Transport](#), [Units](#)

40 IMPERIAL (STRATEGY CARD)

The “Imperial” strategy card allows players to score victory points and draw secret objectives. This card’s initiative value is “8.”

- 40.1 During the action phase, if the active player has the “Imperial” strategy card, they can perform a strategic action to resolve that card’s primary ability.
- 40.2 To resolve the primary ability on the “Imperial” strategy card, the active player can score one public objective of their choice if they meet that objective’s requirements as described on its card. Then, if the active player controls Mecatol Rex, they gain one victory point; if they do not control Mecatol Rex, they can draw one secret objective card.
- 40.3 After the active player resolves the primary ability of the “Imperial” strategy card, each other player, beginning with the player to the left of the active player and proceeding clockwise, may spend one command token from their strategy pool to draw one secret objective card.
- 40.4 If a player has more than three secret objective cards after drawing a secret objective, they must choose one of their **unscored** secret objectives and return it to the secret objective deck. This number includes the secret objective cards in the player’s hand **and** the cards that player has already scored. Then, they shuffle the secret objective deck.

RELATED TOPICS: [Initiative Order](#), [Objective Cards](#), [Strategic Action](#), [Strategy Card](#)

41 INFANTRY TOKENS

An infantry token functions as a plastic infantry unit for all game purposes.



- 41.1 When producing an infantry unit, a player can use an infantry token from the supply instead of a plastic piece.
- 41.2 Players can replace their plastic infantry with tokens at any time.
- 41.3 If a player ever has an infantry token on a planet that does not contain one of their plastic infantry or in the space area of a system that does not contain one of their plastic infantry, that player must replace it with one of their plastic infantry from their reinforcements.
- If that player cannot replace the token, the unit is destroyed.
- 41.4 Infantry tokens come in values of one and three. A player can swap between these tokens as necessary.

RELATED TOPICS: [Fighter Tokens](#), [Producing Units](#)

42 INFLUENCE

Influence represents a planet's political power. Players spend influence to gain command tokens using the "Leadership" strategy card, and the influence values of planets are used to cast votes during the agenda phase.

- 42.1 A planet's influence is the rightmost value (surrounded by a blue border) found on the planet's system tile and planet card.
- 42.2 A player can spend a planet's influence by exhausting that planet's card.
- 42.3 A player can spend a trade good as if it were one influence.
 - Players cannot spend trade goods to cast votes during the agenda phase.

RELATED TOPICS: [Agenda Phase](#), [Exhausted](#), [Leadership](#)

43 INITIATIVE ORDER

Initiative order is the order in which players resolve steps of the action and status phases.

- 43.1 Initiative order is determined by the initiative numbers on strategy cards.
 - A player who has the Naalu "0" token has the initiative number 0.
- 43.2 Initiative order begins with the player who has the lowest-numbered strategy card and proceeds to the player who has the strategy card that is next in numerical order.
 - Only strategy cards that were chosen during the strategy phase are used when determining initiative order; strategy cards not chosen during the strategy phase are ignored.
- 43.3 When playing with three or four players, a player's initiative is determined only by their lowest-numbered strategy card.

RELATED TOPICS: [Action Phase](#), [Strategy Card](#), [Status Phase](#)

44 INVASION

Invasion is a step of the tactical action during which the active player can land ground forces on planets to gain control of those planets.

To resolve an invasion, players perform the following steps:

- 44.1 **STEP 1—BOMBARDMENT:** The active player may use the "Bombardment" ability of any of their units in the active system.
- 44.2 **STEP 2—COMMIT GROUND FORCES:** If the active player has ground forces in the space area of the active system, that player may commit any number of those ground forces to land on any of the planets in that system.
 - To commit a ground force to a planet, the active player places that ground force unit on that planet.

- The planet may contain another player's ground forces.
- If the active player does not wish to commit ground forces, that player proceeds to the "Production" step of the tactical action.

44.3 **STEP 3—SPACE CANNON DEFENSE:** If the active player commits any ground forces to a planet that contains units that have the "Space Cannon" ability, those "Space Cannon" abilities can be used against the committed ground forces.

- If the active player committed ground forces to more than one planet that contained units with a "Space Cannon" ability, the active player chooses the order in which those "Space Cannon" abilities are resolved.

44.4 **STEP 4—GROUND COMBAT:** If the active player has ground forces on a planet in the active system that contains another player's ground forces, those players resolve a ground combat on that planet.

- If players must resolve a combat on more than one planet, the active player chooses the order in which those combats are resolved.

44.5 **STEP 5—ESTABLISH CONTROL:** The active player gains control of each planet they committed ground forces to if that planet still contains at least one of their ground forces.

- When a player gains control of a planet, any structures on the planet that belong to other players are immediately destroyed.
- When a player gains control of a planet, they gain the planet card that matches that planet and exhaust that card.
- A player cannot gain control of a planet they already control.
- If there was a combat, and all units belonging to both players were destroyed, the player who was the defender retains control of the planet and places one of their control tokens on the planet.

RELATED TOPICS: [Bombardment](#), [Combat](#), [Control](#), [Ground Combat](#), [Ground Forces](#), [Opponent](#), [PDS](#), [Planets](#)

45 LEADERSHIP (STRATEGY CARD)

The "Leadership" strategy card allows players to gain command tokens. This card's initiative value is "1."

- 45.1 During the action phase, if the active player has the "Leadership" strategy card, they can perform a strategic action to resolve that card's primary ability.
- 45.2 To resolve the primary ability on the "Leadership" strategy card, the active player gains three command tokens. Then, that player can spend any amount of their influence to gain one command token for every three influence they spend.

45.3 After the active player resolves the primary ability of the “Leadership” strategy card, each other player, beginning with the player to the left of the active player and proceeding clockwise, may spend any amount of influence to gain one command token for every three influence they spend.

45.4 When a player gains command tokens, that player places each token on their command sheet in the pool of their choice.

RELATED TOPICS: [Command Sheet](#), [Command Tokens](#), [Influence](#), [Initiative Order](#), [Strategic Action](#), [Strategy Card](#)

46 MECATOL REX

Mecatol Rex is the planet placed in the center of the game board during setup.

46.1 During setup, the custodians token is placed on Mecatol Rex. This token prevents a player from committing ground forces to land on the planet unless they spend six influence to remove the token.

RELATED TOPICS: [Custodians Token](#)

47 MODIFIERS

A modifier is a number that is applied by an ability to increase or decrease the attribute values of a unit or the results of a die roll.

47.1 A modifier is always preceded by the word “apply” followed by a numerical value.

47.2 A modifier value preceded by a “+” is added to the attribute or result being modified; a modifier value preceded by a “-” is subtracted from the attribute or result being modified.

RELATED TOPICS: [Combat](#), [Cost](#), [Move](#)

48 MOVE (ATTRIBUTE)

Move is an attribute of some units that is presented on faction sheets and unit upgrade technology cards.

48.1 A unit’s move value indicates the distance from its current system that it can move during the “Movement” step of a tactical action.

RELATED TOPICS: [Movement](#), [Tactical Action](#)

49 MOVEMENT

A player can move their ships by resolving a tactical action during the action phase. Additionally, some abilities can move a unit outside of the tactical action.

49.2 TACTICAL ACTION MOVEMENT

49.3 A ship’s move value is presented along with its other attributes on faction sheets and unit upgrade technology cards. This value indicates the distance from its current system that a ship can move.

To resolve movement, players perform the following steps:

49.4 **STEP 1—MOVE SHIPS:** A player can move any number of their eligible ships into the active system, obeying the following rules:

- The ship must end its movement in the active system.
- The ship cannot move through a system that contains ships that are controlled by another player.
- The ship **cannot** move if it started its movement in another system that contains one of its faction’s command tokens.
- The ship **can** move through systems that contain its own faction’s command tokens.
- The ship **can** move out of the **active** system and back into it if its move value is high enough.
- The ship must move along a path of adjacent systems, and the number of systems the ship enters cannot exceed its move value.

49.5 When a ship with a capacity value moves or is moved, it may transport ground forces and fighters.

49.6 The active player declares which of their ships are moving before any ships move. Those ships arrive in the active system simultaneously.

49.7 **STEP 2—SPACE CANNON OFFENSE:** After the “Move Ships” step, players can use the “Space Cannon” abilities of their units in the active system.

49.8 ABILITY MOVEMENT

49.9 If an ability moves a unit outside of the “Movement” step of a tactical action, players follow the rules specified by that ability; neither a unit’s move value nor the rules specified above apply.

RELATED TOPICS: [Action Phase](#), [Active System](#), [Capacity](#), [Space Cannon](#), [Tactical Action](#), [Transport](#)

50 NEBULA

A nebula is an anomaly that affects movement and combat.

50.1 A ship can only move into a nebula if it is the active system.

- A ship cannot move through a nebula. That is, a ship cannot move into and out of a nebula during the same movement.

50.2 A ship that begins the “Movement” step of a tactical action in a nebula treats its move value as “1” for the duration of that step.

- Other abilities and effects can increase this number.

50.3 If a space combat occurs in a nebula, the defender applies +1 to each combat roll of their ships during that combat.

RELATED TOPICS: [Anomalies](#)

51 NEIGHBORS

Two players are neighbors if they both have a unit or control a planet in the same system. They are also neighbors if they both have a unit or control a planet in systems that are adjacent to each other.

- 51.1 Players can resolve transactions with their neighbors.
- 51.2 Players are neighbors if the adjacency of systems is granted by a wormhole.
- 51.3 Players are neighbors with the Ghosts of Creuss if the Ghosts of Creuss' "Quantum Entanglement" faction ability is causing adjacency from the perspective of the Ghosts of Creuss player.

RELATED TOPICS: [Promissory Notes](#), [Transactions](#)

52 OBJECTIVE CARDS

Players can score objectives to gain victory points.

- 52.1 There are two types of objective cards: public objectives and secret objectives.
 - Each public objective has a "I" or "II" on the back of its card; all other objectives are secret objectives.
- 52.2 Each objective card indicates a number of victory points that a player gains by scoring that objective.
- 52.3 Each objective card indicates the phase during which a player can score that objective—either the status phase or action phase.
- 52.4 Each objective card describes the requirement a player must fulfill to score that objective.
- 52.5 If a player fulfills the requirement described on an objective card, they can score that objective following the timing indicated on the card, either during the action phase or the status phase.
 - When a player scores an objective during the status phase, they must fulfill the requirement on the card during the "Score Objectives" step of the status phase to score that objective.
 - When a player scores an objective during the action phase, they can do so at any time during that phase.
- 52.6 A player can score a maximum of one public objective and one secret objective during each status phase.
- 52.7 A player can score any number of objectives during a turn of the action phase; however, they can only score one objective during or after each combat.
 - A player can score an objective during both the space combat and the ground combat during the same tactical action.
- 52.8 A player can score each objective only once during the game.
- 52.9 If an objective requires a player to destroy one or more units, those units can be destroyed by producing hits against them, playing action cards, using technology, or any number of other abilities that use the "destroy" terminology.
- Forcing a player to remove a unit from the board by reducing the number of command tokens in their fleet pool is not treated as destroying a unit.
- 52.10 Players can score some objectives by spending resources, influence, or tokens, as described by the objective card. To score such an objective, a player must pay the specified cost at the time indicated on the card.

52.11 PUBLIC OBJECTIVES

A public objective is an objective that is revealed to all players.



- 52.12 When scoring a public objective, the player places one of their control tokens on that objective's card. Then, that player advances their control token on the victory point track a number of spaces equal to the number of victory points gained.
- 52.13 Each game contains five stage I and five stage II public objective cards that the speaker places facedown near the victory point track during setup.
 - The speaker reveals two of the stage I objective cards during setup. All other objective cards remain facedown.
- 52.14 During each status phase, the speaker reveals a facedown public objective card.
 - The speaker does not reveal stage II objective cards until all stage I objective cards are revealed.
- 52.15 If the speaker must reveal a facedown public objective card but all public objective cards are already revealed, the game ends immediately.
 - The player with the most victory points is the winner. If one or more players are tied for having the most victory points, the tied player who is first in initiative order is the winner.
- 52.16 A player cannot score public objectives if that player does not control each planet in their home system.

52.17 SECRET OBJECTIVES

A secret objective is an objective that is controlled by one player and is hidden from all other players until it is scored.



- 52.18 When scoring a secret objective, a player reveals the objective by placing it faceup in their play area. Then, they place one of their control tokens on that objective's card and advances their control token on the victory point track a number of spaces equal to the number of victory points gained.
- 52.19 A player can only score their own secret objectives; a player cannot score secret objectives revealed by other players.
- 52.20 Each player begins the game with one secret objective.

52.21 Each player can have up to **three total** scored and unscored secret objectives.

- If a player draws a secret objective and has more than three, that player must choose one of their unscored secret objectives and return it to the deck. Then, that player shuffles the secret objective deck.

52.22 A player can gain secret objectives by resolving either the primary or secondary ability of the “Imperial” strategy card.

RELATED TOPICS: [Imperial](#), [Status Phase](#), [Victory Points](#)

53 OPPONENT

During combat, a player’s opponent is the other player that either has ships in the system at the start of the space combat or has ground forces on the planet at the start of a ground combat.

53.1 Players who do not have units on either side of a combat are not opponents. Those players cannot use abilities or have abilities used against them that are used against an opponent.

RELATED TOPICS: [Ground Combat](#), [Invasion](#), [Space Combat](#)

54 PDS

A PDS (planetary defense system) is a structure that allows a player to defend their territory against invading forces.

54.1 Each PDS has the “Space Cannon” ability.

54.2 The primary way by which players acquire PDS units is by resolving either the primary or secondary ability of the “Construction” strategy card.

54.3 A PDS unit is placed on a planet. Each planet can have a maximum of **two** PDS units.

54.4 If a player’s PDS is ever on a planet that does not contain any of their own ground forces and contains a unit that belongs to another player, that PDS is destroyed.

RELATED TOPICS: [Structures](#), [Space Cannon](#)

55 PLANETS

Planets provide players with resources and influence. Planets are on system tiles and each has a name, a resource value, and an influence value. Some planets also have traits.

55.1 A planet’s resources are indicated by the value on its planet card and system tile that is surrounded by a yellow triangular border.

55.2 A planet’s influence is indicated by the value on its planet card and system tile that is surrounded by a blue hexagonal border.



55.3 A planet’s trait has no inherent effects, but some game effects refer to a planet’s trait. There are three traits: cultural, hazardous, and industrial.



A Cultural Planet



A Hazardous Planet



An Industrial Planet

55.4 Some planets have a technology specialty, which allows those planets to be exhausted to satisfy a prerequisite when researching technology.

55.5 PLANET CARD

Each planet has a corresponding planet card that displays its name, resource value, influence value, and trait, if it has one. If a player controls a planet, they keep that planet’s card in their play area.

55.6 A planet card has both a readied and exhausted state. When a planet is readied, it is placed faceup. When a planet is exhausted, it is placed facedown.

55.7 A player can spend a readied planet’s resources or influence.

55.8 A player cannot spend an exhausted planet’s resources or influence.

RELATED TOPICS: [Control](#), [Exhausted](#), [Influence](#), [Readied](#), [Resources](#), [System Tiles](#), [Technology](#)

56 PLANETARY SHIELD (UNIT ABILITY)

Units cannot use the “Bombardment” ability against a planet that contains a unit that has the “Planetary Shield” ability.

56.1 The “Planetary Shield” ability does not prevent a planet from being affected by the “X-89 Bacterial Weapon” technology.

56.2 The “Planetary Shield” ability prevents an L1Z1X player from using their “Harrow” faction ability.

56.3 If a war sun is in a system with any number of other players’ units that have the “Planetary Shield” ability, those units are treated as if they do not have that ability.

- Units treated as if they do not have a “Planetary Shield” ability cannot use the “Magen Defense Grid” technology.
- A war sun can use its “Bombardment” ability against planets that contain units that have the “Planetary Shield” ability.

RELATED TOPICS: [Bombardment](#)

57 POLITICS (STRATEGY CARD)

The “Politics” strategy card allows players to draw action cards. Additionally, the active player chooses a new speaker and looks at cards in the agenda deck. This card’s initiative value is “3.”

57.1 During the action phase, if the active player has the “Politics” strategy card, they can perform a strategic action to resolve that card’s primary ability.

57.2 To resolve the primary ability on the “Politics” strategy card, the active player resolves the following effects in order:

- i. The active player chooses any player that does not have the speaker token. The active player may choose themselves as long as they do not have the speaker token. The chosen player places the speaker token in their play area; they are now the speaker.
- ii. The active player draws two action cards.
- iii. The active player secretly looks at the top two cards of the agenda deck. Then, that player places each card on either the top or the bottom of the deck. If they place both cards on either the top or bottom, they can place them in any order.

57.3 After the active player resolves the primary ability of the “Politics” strategy card, each other player, beginning with the player to the left of the active player and proceeding clockwise, may spend one command token from their strategy pool to draw two action cards.

RELATED TOPICS: [Action Cards](#), [Agenda Card](#), [Initiative Order](#), [Speaker](#), [Strategy Card](#), [Strategic Action](#)

58 PRODUCING UNITS

The primary way that a player produces new units is by resolving the “Production” abilities of existing units during a tactical action. However, other game effects also allow players to produce units.

58.1 Each unit that a player can produce has a cost value presented on its faction sheet or technology card. To produce a unit, a player must spend a number of resources equal to or greater than the cost value of the unit they are producing.

- Spent resources must come from planets or trade goods that are controlled by the player who is producing the units.
- Any resources spent in excess of a unit’s cost are lost.
- If a player is producing multiple units at a time, that player can add the cost of each unit they are producing to create a total cost before they spend any resources.

58.2 If the cost is accompanied by two icons—typically for fighters and infantry—a player produces two of that unit for that cost.

- Each of the two units counts toward the total number of units a player can produce.
- A player can choose to produce only one unit; however, they must still pay the entire cost.

58.3 When a player produces a unit through the use of their units’ “Production” abilities during a tactical action, that player follows the rules of the “Production” ability to determine where in the active system the units can be placed.

58.4 When a player produces a unit through an ability outside of the tactical action, that ability will state how many units that player can produce and where that player can place those units.

58.5 A player is limited by the number of units in their reinforcements.

- If a player cannot produce a unit because it is not in their reinforcements, that player can remove a unit from any system that does not contain one of their command tokens and place that unit in their reinforcements. Then, that player can produce that unit. A player can remove any number of their units in this way; however, any units that are removed must be produced immediately.
- When producing a fighter or infantry unit, a player can use a fighter or infantry token, as appropriate, from the supply instead of a plastic piece.

58.6 A player cannot produce ships in a system that contains other players’ ships.

- Ground forces can still be produced.

RELATED TOPICS: [Blockaded](#), [Cost](#), [Fighter Tokens](#), [Infantry Tokens](#), [Production](#), [Space Dock](#), [Tactical Action](#)

59 PRODUCTION (UNIT ABILITY)

During the “Production” step of a tactical action, the active player can resolve the “Production” ability of each of their units that are in the active system to produce units.

59.1 A unit’s “Production” ability, which is presented on a faction sheet or unit upgrade technology card, is always followed by a value. This value is the maximum number of units that this unit can produce.

- If the active player has multiple units in the active system that have the “Production” ability, that player can produce a number of units up to the combined total of their units’ production values in that system.
- When producing fighters or infantry, each individual unit counts toward the producing unit’s production limit.
- A player can choose to produce one fighter or infantry instead of two, but must still pay the entire cost.
- “Production” value from Arborec space docks cannot be used to produce infantry, even if the Arborec player controls other units that have “Production” in the same system.

59.2 When a player produces ships by using “Production,” that player must place them in the active system.

- 59.3 When a player produces ground forces, that player must place those unit on planets that contain a unit that used its “Production” ability.
- 59.4 If a player uses the “Production” ability of a unit in a space area of a system to produce ground forces, those ground forces may either be placed on a planet the player controls in that system or in the space area of that system.
- If a player places a ground force in the space area of a system, it cannot exceed that player’s capacity in that system.

RELATED TOPICS: [Blockaded](#), [Producing Units](#), [Space Dock](#)

60 PROMISSORY NOTES

Each player begins the game with one unique and four generic promissory note cards that can be given to other players.

- 60.1 Each promissory note contains timing text and ability text. A player can resolve any of their promissory note cards by following the text on the card.
- Promissory notes are **not** mandatory unless otherwise specified.
- 60.2 A player cannot play their color’s or faction’s promissory notes. Since the cards are only valuable to other players, promissory notes can be traded as powerful negotiation tools.
- 60.3 Promissory notes that are returned to a player are returned after their abilities have been completely resolved.
- 60.4 If a promissory note is returned to a player, that player may give it to other players again as part of a future transaction.
- An unrevealed promissory note is not subject to effects in its ability text that return the card if certain conditions are met.
- 60.5 When resolving a transaction, a player can trade a maximum of one promissory note from their hand to another player, even if that card originally belonged to another player.
- Promissory notes in the play area cannot be traded.
- 60.6 Players should keep their hands of promissory notes hidden.
- 60.7 If a player is eliminated, all of the promissory notes that match their color or faction are returned to the game box, including those that are in play or owned by other players.
- Other players’ promissory notes are returned to those players.

RELATED TOPICS: [Abilities](#), [Elimination](#), [Neighbors](#), [Transactions](#)

61 READIED

Cards have a readied state, which indicates that a player can exhaust or resolve the abilities on those cards.

- 61.1 A card that is readied is placed faceup in a player’s play area; a card that is exhausted is placed facedown in a player’s area.
- 61.2 A player can exhaust a readied planet card to spend resources or influence from that card’s planet.
- 61.3 A player can exhaust certain readied technology cards to resolve those cards’ abilities.
- Such a technology will specifically instruct a player to exhaust the card as part of the ability’s cost.
- 61.4 If a card is exhausted, a player cannot resolve that card’s abilities or spend resources or influence on that card until it is readied.
- 61.5 During a “Ready Cards” step, each player readies all of their exhausted cards by flipping them faceup.
- 61.6 When a player performs a strategic action, they exhaust their chosen strategy card.
- That card is later readied during the status phase.

RELATED TOPICS: [Abilities](#), [Exhausted](#), [Status Phase](#)

62 REINFORCEMENTS

A player’s reinforcements is that player’s personal supply of units and command tokens that are not on the game board or otherwise in use.

- 62.1 The components in a player’s reinforcements are limited.

RELATED TOPICS: [Command Tokens](#), [Component Limitations](#), [Units](#)

63 REROLLS

Some game effects instruct a player to reroll dice.

- 63.1 When a die is rerolled, its new result is used instead of its previous result.
- 63.2 The same ability cannot be used to reroll the same die multiple times, but multiple abilities can be used to reroll a single die.
- 63.3 Die rerolls must occur after rolling the dice, before other abilities are resolved.

RELATED TOPICS: [Abilities](#), [Action Cards](#), [Ground Combat](#), [Space Combat](#)

64 RESOURCES

Resources represent a planet’s material value and industry. Many game effects, such as producing units, require players to spend resources.

- 64.1 A planet’s resources are the leftmost value that is surrounded by a yellow border on the planet’s system tile and planet card.
- 64.2 A player spends a planet’s resources by exhausting its card.
- 64.3 A player can spend a trade good as if it were one resource.

RELATED TOPICS: [Exhausted](#), [Planets](#), [Producing Units](#), [Trade Goods](#)



65 SHIPS

A ship is a unit type consisting of carriers, cruisers, dreadnoughts, destroyers, fighters, and war suns. Each race also has a unique flagship.

65.1 Ships are always placed in space.

65.2 A player can have a number of ships in a system equal to or less than the number of command tokens in that player's fleet pool.

- Fighters do not count toward the fleet pool limit, and instead count against a player's capacity.

65.3 Ships can have any number of the following attributes: cost, combat, move, and capacity. These attributes are shown on faction sheets and unit upgrade technology cards.

RELATED TOPICS: [Capacity](#), [Cost](#), [Combat](#), [Fleet Pool](#), [Move](#), [Space Combat](#), [Units](#)

66 SPACE CANNON (UNIT ABILITY)

A unit that has the "Space Cannon" ability can use it during two different steps of a player's tactical action: after the "Move Ships" substep (Space Cannon Offense) and during an invasion (Space Cannon Defense).

66.1 A player is **not** required to be the active player to use their "Space Cannon" ability of their units.

66.2 SPACE CANNON OFFENSE

During a tactical action, after the "Move Ships" substep of the "Movement" step, beginning with the active player and proceeding clockwise, each player may use the "Space Cannon" ability of each of their units in the active system by performing the following steps:

66.3 **STEP 1—ROLL DICE:** The player rolls dice for each of their units in the active system that has the "Space Cannon" ability; this is a space cannon roll. One hit is produced for each result that is equal to or greater than the unit's "Space Cannon" value.

- A unit's "Space Cannon" ability is presented along with a unit's attributes on faction sheets and unit upgrade technology cards.
- "Space Cannon" is displayed as "Space Cannon X (xY)." The X is the minimum value needed for a die to produce a hit, and Y is the number of dice rolled. Not all "Space Cannon" abilities are accompanied by a (Y) value; a space cannon roll for such a unit consists of one die.
- If a player has a PDS unit upgrade technology, they can use the "Space Cannon" ability of their PDS units that are in systems that are adjacent to the active system. The hits are still assigned to units in the active system.
- Game effects that reroll, modify, or otherwise affect combat rolls do not affect space cannon rolls.

66.4 This ability can be used even if no ships were moved during the "Move Ships" step.

66.5 **STEP 2—ASSIGN HITS:** The player whose units have been targeted by "Space Cannon" must choose and destroy one of their ships in the active system for each hit result produced against their units.

- Players other than the active player must target the active player's units.
- If the active player is using the "Space Cannon" ability of their units, they choose a player who has ships in the active system. That player must choose and destroy one of their ships in the active system for each hit the space cannon roll produced.

66.6 SPACE CANNON DEFENSE

During the invasion step of a tactical action, after ground forces have been committed to land on planets, players other than the active player can resolve the "Space Cannon" ability of their units on those planets by performing the following steps:

66.7 **STEP 1—ROLL DICE:** Each player may use the "Space Cannon" ability of each of their units on the invaded planet by rolling a specific number of dice for each of those units; this is called a space cannon roll. A hit is produced for each die roll that is equal to or greater than the unit's "Space Cannon" value.

- If a unit has a "Space Cannon" ability, it is present on its faction sheet and technology cards.
- "Space Cannon" is displayed as "Space Cannon X (xY)." The X is the minimum value needed for a die to produce a hit, and Y is the number of dice rolled. Not all "Space Cannon" abilities are accompanied by a (Y) value; a space cannon roll for such a unit consists of one die.
- Game effects that reroll, modify, or otherwise affect combat rolls do not affect space cannon rolls.
- Game effects that allow the use of "Space Cannon" abilities against ships in adjacent systems have no effect during Space Cannon Defense.

66.8 **STEP 2—ASSIGN HITS:** The active player must choose and destroy one of their ground forces on the planet for each hit the space cannon roll produced.

- Hits can only be assigned to units that are on the same planet as the units using the "Space Cannon" ability.

RELATED TOPICS: [Active System](#), [Attacker](#), [Defender](#), [Destroyed](#), [Invasion](#), [Sustain Damage](#), [Movement](#), [Tactical Action](#)

67 SPACE COMBAT

After resolving the "Space Cannon Offense" step of a tactical action, if two players have ships in the active system, those players must resolve a space combat.

67.1 If the active player is the only player with ships in the system, they skip the "Space Combat" step of the tactical action and proceeds to the "Invasion" step.

67.2 If an ability occurs “before combat,” it occurs immediately before the “Anti-Fighter Barrage” step.

- During the first round of a combat, “start of combat” and “start of combat round” effects occur during the same timing window.
- During the last round of a combat, “end of combat” and “end of combat round” effects occur during the same timing window.

To resolve a space combat, players perform the following steps:

67.3 **STEP 1—ANTI-FIGHTER BARRAGE:** If this is the first round of a space combat, the players may simultaneously use the “Anti-Fighter Barrage” ability of any of their units in the active system.

- If one or both players no longer have ships in the active system after resolving this step, the space combat ends immediately.
- Players cannot resolve “Anti-Fighter Barrage” abilities during any rounds of space combat other than the first round.
- This step still occurs if no fighters are present.

67.4 **STEP 2—ANNOUNCE RETREATS:** Each player may announce a retreat, beginning with the defender.

- A retreat will not occur immediately; the units retreat during the “Retreat” step.
- If the defender announces a retreat, the attacker cannot announce a retreat during that combat round.
- A player cannot announce a retreat if there is not at least one eligible system to retreat to.

67.5 **STEP 3—ROLL DICE:** Each player rolls one die for each ship they have in the active system; this is called a combat roll. If a unit’s combat roll produces a result that is equal to or greater than that unit’s combat value, that result produces a hit.

- If a unit’s combat value contains two or more burst icons, the player rolls one die for each burst icon instead.
- If a player has ships that have different combat values in the active system, that player rolls these dice separately.
 - First, that player should roll all dice for units with a combat value of “1.” Then, that player should roll all dice for units with combat value of “2,” and then “3,” continuing in numerical order until that player has rolled dice for each of their ships.
 - The player counts each hit their combat rolls produce. The total number of hits produced will destroy units during the “Assign Hits” step.
 - If a player has an ability that rerolls a die or affects a die after it is rolled, that player must resolve such an ability immediately after rolling all of their dice.

- The attacker makes all of their combat rolls during this step before the defender. This procedure is important for abilities that allow a player to reroll an opponent’s die.

67.6 **STEP 4—ASSIGN HITS:** Each player in the combat must choose and destroy one of their own ships in the active system for each hit their opponent produced.

- Before assigning hits, players may use their units’ “Sustain Damage” abilities to cancel hits.
- When a unit is destroyed, the player who controls that unit removes it from the board and places it in their reinforcements.

67.7 **STEP 5—RETREAT:** If a player announced a retreat during step 2, and there is still an eligible system for their units to retreat to, they must retreat.

- If a player announced a retreat during the “Announce Retreats” step, but their opponent has no ships remaining in the system, the combat immediately ends and the retreat does not occur.
- To retreat, a player takes all of their ships in the combat and moves them to a single system that is adjacent to the active system. That player’s fighters and ground forces in the space area of the active system that are unable to move or be transported are destroyed.
- The system that a player’s units retreat to must contain one or more of that player’s units, a planet they control, or both. Additionally, the system cannot contain ships controlled by another player.
- If any of a player’s units successfully retreat and are moved into an adjacent system, that player must place a command token from their reinforcements in the system to which their units retreated. If that system already contains one of their command tokens, that player does not place an additional token there. If the player has no command tokens in their reinforcements, that player must use one from their command sheet instead.

67.8 After the “Retreat” step, if both players still have ships in the active system, those players resolve another round of space combat beginning with the “Announce Retreats” step.

67.9 Space combat ends when only one player—or neither player—has a ship in the space area of the active system.

- During the last round of a combat, “end of combat” and “end of combat round” effects occur during the same timing window.

67.10 After a combat ends, the player with one or more ships remaining in the system is the winner of the combat; the other player is the loser of the combat. If neither player has a ship remaining, the combat ends in a draw and there is no winner.

- If the winner of the combat has fighters or ground forces in the space area of the active system and those units exceed the capacity of that player's ships in that system, that player must choose and remove any excess units.

RELATED TOPICS: [Capacity](#), [Fleet Pool](#), [Opponent](#), [Sustain Damage](#), [Tactical Action](#), [Transport](#)

68 SPACE DOCK

A space dock is a structure that allows players to produce units.

- 68.1 Each space dock has a “Production” ability that indicates the number of units it can produce.
- 68.2 The primary way in which players acquire space docks is by resolving either the primary or secondary abilities of the “Construction” strategy card.
- 68.3 Space docks are placed on planets. Each planet can have a maximum of **one** space dock.
- 68.4 If a player's space dock is ever on a planet that does not contain any of their ground forces and contains a unit that belongs to another player, that space dock is destroyed.
 - The Clan of Saar's “Floating Factory” faction-specific space dock is destroyed when it is blockaded; that is to say, when it is in a system with another player's ships and none of the Clan of Saar's ships.

RELATED TOPICS: [Construction](#), [Producing Units](#), [Structures](#)

69 SPEAKER

The speaker is the player who has the speaker token.

- 69.1 During the strategy phase, the speaker is the first player to choose a strategy card.
- 69.2 During the agenda phase, the speaker reveals the top agenda card from the agenda deck before each vote. The speaker is always the last player to vote and decides which outcome to resolve if the outcomes are tied.
- 69.3 During setup, the speaker prepares the objectives.
- 69.4 During the status phase, the speaker reveals a public objective.
- 69.5 A random player gains the speaker token during setup before the game begins.
- 69.6 During the action phase, if a player resolves the primary ability on the “Politics” strategy card, that player chooses any player other than the current speaker to gain the speaker token.
- 69.7 If the speaker is eliminated from the game, the speaker token is passed to the player to the speaker's left.

RELATED TOPICS: [Agenda Card](#), [Agenda Phase](#), [Objective Cards](#), [Politics](#), [Strategy Phase](#)

70 STATUS PHASE

During the status phase, players score objectives and prepare for the next game round. To resolve the status phase, players perform the following steps:

- 70.1 **STEP 1—SCORE OBJECTIVES:** Following initiative order, each player may score up to one public objective and one secret objective that can be fulfilled during the status phase. To score an objective, a player must fulfill the requirements on the card; if that player does, they gain a number of victory points indicated on the card.
- 70.2 **STEP 2—REVEAL PUBLIC OBJECTIVE:** The speaker reveals an unrevealed public objective card by flipping that card faceup.
 - The speaker cannot reveal “Stage II” objectives until all “Stage I” objectives are revealed.
 - The game ends if there are no unrevealed public objectives at the start of this step.
- 70.3 **STEP 3—DRAW ACTION CARDS:** Following initiative order, each player draws one action card.
- 70.4 **STEP 4—REMOVE COMMAND TOKENS:** Each player removes all of their command tokens from the game board. Each player returns each removed token to their reinforcements.
- 70.5 **STEP 5—GAIN AND REDISTRIBUTE COMMAND TOKENS:** Each player gains two command tokens. A player takes each gained token from their reinforcements. Then, each player can redistribute each command token on their command sheet, including the two they just gained, among their strategy, tactic, and fleet pools.
 - Players should remember to check the number of their ships in each system after reducing the size of their fleet pools.
 - This step can usually be resolved simultaneously, but if there is a timing conflict, it is resolved in initiative order.
- 70.6 **STEP 6—READY CARDS:** Each player readies all of their exhausted cards, including strategy cards.
- 70.7 **STEP 7—REPAIR UNITS:** Each player repairs all of their units that have the “Sustain Damage” ability by turning those units upright.
- 70.8 **STEP 8—RETURN STRATEGY CARDS:** Each player returns their strategy card to the common play area. Then, if a player has removed the custodians token from Mecatol Rex, the game round continues to the agenda phase. Otherwise, a new game round begins with the strategy phase.

RELATED TOPICS: [Action Cards](#), [Agenda Phase](#), [Custodians Token](#), [Command Tokens](#), [Game Round](#), [Objective Cards](#), [Readied](#), [Sustain Damage](#), [Strategy Card](#), [Strategy Phase](#)

71 STRATEGIC ACTION

During the action phase, the active player may perform a strategic action to resolve the primary ability on their strategy card.

- 71.1 After the active player resolves the primary ability on their strategy card, each other player, beginning with the player to the left of the active player and proceeding clockwise, may resolve that strategy card's secondary ability.
- Players do not have to resolve the secondary abilities of the active player's strategy card.
- 71.2 After each player has had an opportunity to resolve a strategy card's secondary ability, the active player exhausts their strategy card so that it is facedown—this indicates that they cannot use this card again this round and is a reminder that they can now pass during one of their later turns.
- During three- and four-player games, a player must resolve the strategic action on each of their chosen strategy cards before they can pass.
- 71.3 When a player is resolving either the primary or secondary abilities from a strategy card, that player resolves each of the ability's effects from top to bottom.

RELATED TOPICS: [Action Phase](#), [Objective Cards](#), [Strategy Card](#), [Victory Points](#)

72 STRATEGY CARD

Strategy cards determine initiative order and provide each player with a powerful ability that they can use one time during the action phase.

- 72.1 During the strategy phase, each player chooses a strategy card from the common play area and places it in their play area faceup.
- 72.2 Each strategy card has a readied and an exhausted side.
- The readied side contains the strategy card's name, initiative number, and abilities.
 - The exhausted side contains the strategy card's initiative number.
- 72.3 A player can only resolve the **primary** ability of **their own** strategy cards.
- 72.4 A player can only resolve the **secondary** ability of strategy cards that were chosen by **other players**.
- 72.5 There are eight strategy cards, each of which has a name and an initiative number.
- 72.6 The initiative number on a player's strategy card determines the initiative order for the action phase and status phase.



- 72.7 A strategy card has both a primary ability and a secondary ability. These abilities are resolved during a strategic action.
- 72.8 Each strategy card exists in either the common play area or a player's play area.
- Strategy cards in the common play area are available for players to choose during the strategy phase.
 - A strategy card in a player's play area belongs to that player until it is returned to the common play area during the status phase.

RELATED TOPICS: [Construction](#), [Diplomacy](#), [Initiative Order](#), [Imperial](#), [Leadership](#), [Politics](#), [Strategy Phase](#), [Technology \(Strategy Card\)](#), [Trade](#), [Warfare](#)

73 STRATEGY PHASE

During the strategy phase, each player chooses a strategy card to use during the round.

To resolve the strategy phase, players perform the following steps:

- 73.1 **STEP 1**—Starting with the speaker and proceeding clockwise, each player chooses one strategy card from the common play area and places it faceup in their play area.
- If there are one or more trade good tokens on a strategy card when a player chooses it, that player gains those trade goods.
 - A player cannot choose a strategy card that another player has already chosen during the current strategy phase.
 - When playing with three or four players, each player will choose a second strategy card. After the last player has received their first strategy card, each player chooses a second strategy card, starting with the speaker and proceeding clockwise.
- 73.2 **STEP 2**—The speaker places one trade good token from the supply on each strategy card that was not chosen.
- During a four-player game, all strategy cards will be chosen, and therefore no trade good tokens will be placed on strategy cards.

Then, players proceed to the action phase.

RELATED TOPICS: [Game Round](#), [Speaker](#), [Strategy Card](#), [Trade Goods](#)

74 STRUCTURES

A structure is a type of unit. PDS units and space docks are structures.

- 74.1 Structures are always placed on planets.
- The Clan of Saar's "Floating Factory" faction-specific space dock is placed in a system's space area.

- 74.2 Structures are primarily placed on planets using the “Construction” strategy card.
- 74.3 Structures cannot move or be transported.
- 74.4 A player can have a maximum of **one** space dock on each planet.
- 74.5 A player can have a maximum of **two** PDS units on each planet.

RELATED TOPICS: [Construction](#), [PDS](#), [Units](#), [Space Dock](#)

75 SUPERNOVA

A supernova is an anomaly that affects movement.

- 75.1 A ship cannot move through or into a supernova.

RELATED TOPICS: [Anomalies](#), [Movement](#)

76 SUSTAIN DAMAGE (UNIT ABILITY)

Some units have the “Sustain Damage” ability. Immediately before a player assigns hits to their units, that player can use the “Sustain Damage” ability of any of their units in the active system.

- 76.1 For each “Sustain Damage” ability that a player uses, one hit produced by another player’s units is canceled. Then, each unit using this ability is placed on its side to indicate that it is damaged.
- 76.2 A damaged unit does not have reduced capabilities and is functionally the same as an undamaged unit, except that it cannot use the “Sustain Damage” ability.
- 76.3 A damaged unit cannot use the “Sustain Damage” ability until it is repaired during the status phase or by another game effect.
- 76.4 A unit can use its “Sustain Damage” ability any time a hit is produced against it. This includes hits produced during combat and from unit abilities such as the “Space Cannon” ability.
- A unit can only use the “Sustain Damage” ability if it is eligible to be hit. For example, a player cannot use a dreadnought’s “Sustain Damage” ability to cancel a hit from “Anti-Fighter Barrage.”
- 76.5 The “Sustain Damage” ability cannot be used to cancel an effect that directly destroys a unit.
- 76.6 The Barony of Letnev’s “Non-Euclidean Shielding” faction technology allows the Letnev player’s units with the “Sustain Damage” ability to cancel up to two hits instead of one.

RELATED TOPICS: [Abilities](#), [Ground Combat](#), [Space Combat](#)

77 SYSTEM TILES

A system tile represents an area of the galaxy. Players place system tiles during setup to create the game board.

- 77.1 The back of each system tile is colored green, blue, or red.
- 77.2 System tiles with a green-colored back are home systems and faction specific tiles. Each home system is unique to one of the game’s factions.

- 77.3 System tiles with a blue-colored back each contain one or more planets.
- 77.4 System tiles with a red-colored back are anomalies or are systems that do not contain planets.
- 77.5 Planets are located in systems. Ground forces and structures are usually placed on planets.
- 77.6 Any area on a system tile that is not a planet is space. Ships are usually placed in the space area.

RELATED TOPICS: [Adjacency](#), [Anomalies](#), [Planets](#), [Ships](#), [Wormholes](#)

78 TACTICAL ACTION

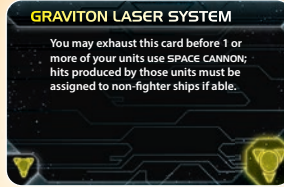
The tactical action is the primary method by which players produce units, move ships, and extend their dominion within the galaxy. To perform a tactical action, the active player performs the following steps:

- 78.1 **STEP 1—ACTIVATION:** The active player must activate a system that does not contain one of their command tokens.
- To activate a system, the active player places a command token from their tactic pool in that system. That system is the active system.
 - Other players’ command tokens do not prevent a player from activating a system.
- 78.2 **STEP 2—MOVEMENT:** The active player may move any number of ships that have a sufficient move value from any number of systems that do not contain one of their command tokens into the active system, following the rules for movement.
- Ships that have capacity values can transport ground forces and fighters when moving.
 - The player may choose to not move any ships.
 - After the “Move Ships” step, all players can use the “Space Cannon” abilities of their units in the active system.
- 78.3 **STEP 3—SPACE COMBAT:** If two players have ships in the active system, those players must resolve a space combat.
- If the active player is the only player with ships in the system, they skip this step.
- 78.4 **STEP 4—INVASION:** The active player may use their “Bombardment” abilities, commit units to land on planets, and resolve ground combat against other players’ units.
- 78.5 **STEP 5—PRODUCTION:** The active player may resolve each of their unit’s “Production” abilities in the active system.
- The active player may do this even if they did not move units or land ground forces during this tactical action.

RELATED TOPICS: [Action Phase](#), [Active System](#), [Anti-Fighter Barrage](#), [Bombardment](#), [Command Sheet](#), [Ground Combat](#), [Invasion](#), [Movement](#), [Producing Units](#), [Transport](#), [Space Cannon](#), [Space Combat](#)

79 TECHNOLOGY

Technology cards allow players to upgrade units and acquire powerful abilities.



- 79.1 Each player places any technology they have gained faceup near their faction sheet. For the duration of the game, they **own** any technology cards they gain and can use the abilities on those cards.
- 79.2 A player does not own any technology card that is in their technology deck.
- 79.3 A player can gain a technology card from their technology deck by researching technology.
 - Both the primary and secondary abilities of the “Technology” strategy card allow a player to research a technology.
- 79.4 Any technology card that a player has not gained remains in their technology deck. A player can look through their technology deck at any time.
- 79.5 If an ability instructs a player to **gain** a technology, they do not research it; they take it from their technology deck and place it in their play area, ignoring prerequisites.
- 79.6 Some technologies are unit upgrades. Unit upgrades share a name with a unit that is printed on a player’s faction sheet.
 - Players place any unit upgrades they gain faceup on their faction sheets, covering the unit that shares a name with that upgrade card.
- 79.7 Each technology that is not a unit upgrade has a colored symbol displayed in the lower-right corner of the card and on its card back that indicates that technology’s color.
 - A technology’s color has no inherent game effect; however, each technology a player owns can satisfy a prerequisite of a matching color when researching other technology.
 - Unit upgrades do not have a color and do not satisfy prerequisites.
 - There are four colors of technologies as follows:



Biotic



Warfare



Propulsion



Cybernetic

- 79.8 Most technology cards have a column of colored symbols displayed in the lower-left corner of the card. Each symbol in this column is a prerequisite.
 - A technology card’s prerequisites indicate the number and color of technologies a player must own to research that technology card.

79.9 RESEARCHING TECHNOLOGY

A player can research technology by resolving either the primary or secondary ability of the “Technology” strategy card during the action phase. Other game effects may also instruct a player to research technology.

- 79.10 To research technology, a player gains that technology card from their technology deck and places it in their play area near their faction sheet.
 - Players place any unit upgrades they gain faceup on their faction sheets, covering the unit that shares a name with that upgrade card.
- 79.11 A player cannot research a faction technology that does not match their faction.
- 79.12 When researching technology, a player must satisfy each of a technology’s prerequisites to research it. To satisfy a technology’s prerequisites, that player must own one technology of the matching color for each prerequisite symbol on the technology card they wish to research.
 - Prerequisites symbols are displayed as symbols on the lower-left corner of the card.
 - Unit upgrade technologies do not have a color and do not satisfy prerequisites.
 - Players may use certain abilities or technology specialties to ignore some prerequisites.

79.13 TECHNOLOGY SPECIALTIES

A technology specialty is a technology symbol found on some planets.

- 79.14 When researching technology, a player can exhaust a planet they control that has a technology specialty to ignore one prerequisite symbol of the matching type on the technology card they are researching.
- 79.15 If the planet card is already exhausted, it cannot be used to ignore a prerequisite.

79.16 VALEFAR ASSIMILATOR

The Nekro Virus faction can use its faction abilities in combination with its two “Valefar Assimilator” faction technologies to gain faction technologies that have been researched by other players, including unit upgrades.

- 79.17 Basic units printed on faction sheets are not technologies and are not eligible targets for “Valefar Assimilator.”
- 79.18 If a player becomes eliminated while one of their technologies has a Valefar Assimilator token on it, the Nekro Virus player places that technology in their play area; it is not removed from the game.
- 79.19 If a Valefar Assimilator token is removed from the Saar “Floating Factory” unit upgrade, each of the Nekro Virus’ space docks must be placed on an eligible planet they control in that space dock’s system, or the space dock is returned to their reinforcements.

79.20 If a Valefar Assimilator token is removed from a war sun unit upgrade and the Nekro Virus player does not have the standard war sun unit upgrade, each of the Nekro Virus player's war suns are returned to their reinforcements.

79.21 The Nekro Virus player may upgrade their units with units of the same type (e.g., "dreadnought" or "infantry") even if those unit's names do not match. If the Nekro Virus gains a unit upgrade technology of the same unit type as a unit upgrade technology they already have, the previous upgrade is removed, and they must use the same Valefar Assimilator token that was used to copy the previous upgrade.

79.22 When a Valefar Assimilator token is on a technology, that technology's color and type count toward objectives.

RELATED TOPICS: [Command Tokens](#), [Exhausted](#), [Initiative Order](#), [Resources](#), [Strategic Action](#), [Strategy Card](#), [Technology \(Strategy Card\)](#), [Unit Upgrades](#)

80 TECHNOLOGY (STRATEGY CARD)

The "Technology" strategy card allows players to research new technology. This card's initiative value is "7."

80.1 During the action phase, if the active player has the "Technology" strategy card, they can perform a strategic action to resolve that card's primary ability.

80.2 To resolve the primary ability on the "Technology" strategy card, the active player can research one technology of their choice. Then, they may research one additional technology of their choice by spending six resources.

80.3 After the active player resolves the primary ability of the "Technology" strategy card, each other player, beginning with the player to the left of the active player and proceeding clockwise, may research one technology of their choice by spending one command token from their strategy pool and four resources.

RELATED TOPICS: [Initiative Order](#), [Resources](#), [Strategic Action](#), [Strategy Card](#), [Technology](#)

81 TRADE (STRATEGY CARD)

The "Trade" strategy card allows players to gain trade goods and replenish commodities. This card's initiative value is "5."

81.1 During the action phase, if the active player has the "Trade" strategy card, they can perform a strategic action to resolve that card's primary ability. To resolve the primary ability on the "Trade" strategy card, the active player resolves the following effects in order:

81.2 **STEP 1**—The active player gains 3 trade goods.

81.3 **STEP 2**—The active player replenishes their commodities by taking the number of commodity tokens necessary to have an amount equal to the commodity value on their faction sheet. Then, they place those tokens in the commodity area of their faction sheet.

- A player cannot have more commodities than the commodity value printed on their faction sheet.

81.4 **STEP 3**—The active player chooses any number of other players. Those players use the secondary ability of this card without spending a command token.

- The chosen players **must** resolve the secondary ability of this card without spending a command token after the active player finishes resolving the primary ability.
- The chosen players can only use the secondary ability once, and they cannot use it by spending command tokens.

81.5 After the active player resolves the primary ability of the "Trade" strategy card, each other player, beginning with the player to the left of the active player and proceeding clockwise, may spend one command token from their strategy pool to replenish their commodities.

RELATED TOPICS: [Command Tokens](#), [Commodities](#), [Initiative Order](#), [Strategic Action](#), [Strategy Card](#), [Trade Goods](#)

82 TRADE GOODS

A trade good represents a player's buying and trading power beyond their planet's raw resources.



82.1 Trade goods and commodities are represented by opposite sides of the same token.

82.2 When a player gains a trade good, they take a trade good token from the supply and place it on the trade good area on their command sheet, making sure the trade good side is faceup.

82.3 A player can spend trade goods at any time during the game.

82.4 A player can spend a trade good in one of the following ways:

- In place of spending one resource.
- In place of spending one influence. However, trade goods cannot be spent to cast votes during the agenda phase.
- To resolve an effect that specifically requires that a trade good be spent.

82.5 A player can exchange their trade goods with other players during a transaction.

82.6 When a player receives a commodity token from another player, the player who received that token places it in their trade good area with the trade good side of the token faceup.

- That token is no longer a commodity token; it is a trade good token.

82.7 Trade good tokens come in values of one and three. A player can swap between these tokens as necessary.

RELATED TOPICS: [Commodities](#), [Deals](#), [Influence](#), [Resources](#), [Transactions](#)

83 TRANSACTIONS

A transaction is a way for a player to exchange commodities, trade goods, and promissory notes.

- 83.1 During the active player's turn, they may resolve up to one transaction with each of their neighbors.
- A player can resolve a transaction at any time during their turn, even during a combat.
- 83.2 To resolve a transaction, a player gives any number of trade goods and commodities and up to one promissory note to a neighbor in exchange for any number of trade goods and commodities and up to one promissory note.
- 83.3 Players can exchange commodities, trade goods and promissory notes, but cannot exchange other types of cards or tokens.
- The Emirates of Hacan can also exchange action cards with other players as part of their transactions.
- 83.4 A transaction does not have to be even. A player may exchange components of unequal value or give components without receiving something in return.
- The players agree on the terms of the transaction before exchanging any components. After the components are traded, the transaction cannot be undone.
- 83.5 Players can resolve a transaction as part of a deal.
- 83.6 While resolving **each** agenda during the agenda phase, a player may perform one transaction with each other player.
- Players do not need to be neighbors to perform these transactions.

RELATED TOPICS: [Commodities](#), [Deals](#), [Neighbors](#), [Promissory Notes](#), [Trade Goods](#)

84 TRANSPORT

When a ship moves, it may transport any combination of fighters and ground forces, but the number of units it transports cannot exceed that ship's capacity value.

- 84.1 The ship can pick up and transport fighters and ground forces when it moves. During a tactical action, it can pick up and transport units from the active system, the system it started its movement in, and each system it moves through.
- These transported units remain with the transporting ship until it is finished moving.
 - Units being transported by a ship that is removed from the board by a gravity rift are also removed from the board.
- 84.2 Any fighters and ground forces that a ship transports must move with the ship and remain in the space area of a system.

- 84.3 Fighters and ground forces **cannot** be picked up from a system that contains one of their faction's command tokens other than the active system.
- 84.4 A player can land ground forces on a planet in a system during the "Invasion" step of a tactical action.

RELATED TOPICS: [Capacity](#), [Invasion](#), [Movement](#), [Tactical Action](#)

85 UNITS

A unit is represented by a plastic figure.

- 85.1 There are three types of units: ships, ground forces, and structures.
- 85.2 Each color of plastic comes with the following units:
- | | |
|-----------------|------------------|
| • 3 Space Docks | • 12 Infantry |
| • 6 PDS units | • 10 Fighters |
| • 8 Destroyers | • 4 Carriers |
| • 8 Cruisers | • 5 Dreadnoughts |
| • 2 War Suns | • 1 Flagship |
- 85.3 Units exist either on the game board or in a player's reinforcements.

RELATED TOPICS: [Ground Forces](#), [Ships](#), [Structures](#)

86 UNIT UPGRADES

A unit upgrade is a type of technology card.

- 86.1 Unit upgrades share a name with a unit that is printed on a player's faction sheet, but have a higher roman numeral. For example, a player's "Carrier I" unit is upgraded by the unit upgrade technology "Carrier II."
- The Nekro Virus player may upgrade their units with units of the same type (e.g., "dreadnought" or "infantry") even if those unit's names do not match. If the Nekro Virus gains a unit upgrade technology of the same unit type as a unit upgrade technology they already have, the previous upgrade is removed, and they must use the same Valefar Assimilator token that was used to copy the previous upgrade.
- 86.2 Players place unit upgrades they gain faceup on their faction sheets, covering the unit that shares a name with that upgrade card.
- 86.3 The white arrows next to an attribute on a faction sheet indicate that the attribute will improve when the unit is upgraded.
- 86.4 After a player gains a unit upgrade card, each of that player's units that correspond to that upgrade card is treated as having the attributes and abilities printed on that upgrade card. Any previous attributes of that unit, such as the one printed on that player's faction sheet, are ignored.

RELATED TOPICS: [Technology](#)

87 VICTORY POINTS

The first player to gain 10 victory points wins the game.

- 87.1 Players gain victory points in a variety of ways. A common way that a player can gain victory points is by scoring objectives.
- 87.2 Each player uses the victory point track to indicate the number of victory points they have gained.
- If the players are using the 14-space side of the victory point track, the game ends and a player wins when they have 14 victory points instead of 10.
- 87.3 Each player places one of their control tokens on space “0” of the victory point track during setup.
- 87.4 When a player gains a victory point, they advance their control token a number of spaces along the victory point track equal to the number of victory points gained.
- A player’s control token must always be on the space of the victory point track that shows a number that matches the number of victory points that player has gained during the game. A player cannot have more than 10 victory points.
- 87.5 If an ability refers to the player with the “most” or “fewest” victory points, and more than one player is tied in that respect, the effect applies to all of the tied players.
- 87.6 If a player gains a victory point from a law, and that law is discarded, that player does not lose that victory point.
- 87.7 The game ends immediately when one player has 10 victory points. If multiple players would simultaneously gain their 10th victory point, the player who is earliest in initiative order among those players is the winner; if this occurs when players do not have strategy cards, the player who is nearest the speaker (including the speaker) in clockwise order is the winner.
- 87.8 If the game ends because the speaker cannot reveal an objective card, the player with the most victory points is the winner. If one or more players are tied for having the most victory points, the tied player who is first in initiative order is the winner.

RELATED TOPICS: [Agenda Card](#), [Imperial](#), [Objective Cards](#)

88 WARFARE (STRATEGY CARD)

The “Warfare” strategy card allows a player to remove a command token from the board and redistribute their command tokens between their tactic, fleet, and strategy pools. This card’s initiative value is “6.” During the action phase, if the active player has the “Warfare” strategy card, they can perform a strategic action to resolve that card’s primary ability.

To resolve the primary ability on the “Warfare” strategy card, the active player performs the following steps:

- 88.1 **STEP 1**—The active player removes any one of their command tokens from the game board. Then, that player gains that command token by placing it in a pool of their choice on their command sheet.
- 88.2 **STEP 2**—The active player can redistribute their command tokens.
- 88.3 After the active player resolves the primary ability of the “Warfare” strategy card, each other player, beginning with the player to the left of the active player and proceeding clockwise, may spend one command token from their strategy pool to resolve the “Production” ability of one space dock in their home system.
- The command token is **not** placed in their home system.

RELATED TOPICS: [Action Phase](#), [Command Tokens](#), [Initiative Order](#), [Strategy Card](#), [Strategic Action](#)

89 WORMHOLES

Some systems contain wormholes. Systems that contain identical wormholes are adjacent.

- 89.1 There are two basic types of wormholes: alpha and beta.
- 89.2 If a player has a PDS unit upgrade technology, they can use the “Space Cannon” abilities of their PDS units through wormholes.
- 89.3 Players can be neighbors and perform transactions through wormholes.
- 89.4 There is one advanced type of wormhole: delta. This wormhole follows all normal wormhole rules.
- This wormhole is present on the Creuss Gate system tile and the Ghosts of Creuss home system tile.

RELATED TOPICS: [Adjacency](#), [Movement](#), [Neighbors](#), [System Tiles](#)

INDEX

This index refers to paragraph numbers instead of page numbers. The number listed after each entry corresponds to a paragraph number in the glossary. The relevant information for that entry can be found in the paragraph sharing that number or in a bullet point following that paragraph.

A

abilities, 1.0
 action card, 2.6
 “action” effects, 1.3
 “after” effects, 1.12
 agenda card, 1.22
 “cannot” effects, 1.4
 complete resolution, 1.7, 1.8
 component action, 1.3
 cost, 1.9, 1.10
 objectives, 52.10
 “end of turn” effects, 36.3
 faction abilities, 1.23
 mandatory, 1.6
 movement, 49.8, 49.9
 opponent, 53.1
 partial resolution, 1.7
 promissory notes, 60.1–60.3
 “this system or planet” effects, 1.25
 timing, 1.11
 unit abilities, 1.8
 anti-fighter barrage, 10.0
 bombardment, 15.0
 planetary shield, 56.0
 space cannon, 66.0
 sustain damage, 76.0
 “when” effects, 1.13, 1.14
 action cards, 2.0
 canceling, 2.8
 component action, 21.1
 drawing, 2.1–2.3
 hand size, 2.4
 hidden, 2.5
 multiple at same time, 1.17, 1.18
 playing, 2.7
 “action” effects
 component action, 21.1
 action phase, 3.0
 active player, 4.1
 component action, 21.0
 initiative order, 43.0
 movement, 49.0
 passing, 3.2–3.5
 player turns, 3.0
 strategic action, 71.0
 tactical action, 78.0
 turn order, 3.0
 actions
 component action, 21.0
 strategic action, 71.0
 tactical action, 78.0
 activation, 78.1
 active player, 4.0
 active system, 5.0
 activation, 5.1–5.3
 duration, 5.4
 adjacency, 6.0
 neighbors, 51.0
 system adjacency, 6.0
 unit and planet adjacency, 6.2
 wormhole, 6.1
 agenda cards, 7.0
 agenda phase, 8.0
 directives, 7.7, 7.8
 resolving, 7.8
 laws, 7.2–7.6
 attach, 12.0
 ownership, 7.4
 resolving “Against” outcomes, 7.6
 resolving “For” outcomes, 7.3
 outcomes, 8.17
 resolving, 8.2
 types, 7.1
 voting, 8.5

agenda phase, 8.0
 added to game round, 26.4
 first agenda, 8.2
 ready planets, 8.4
 resolving, 8.2–8.4
 revealing agenda, 8.2
 second agenda, 8.3
 skipped during early game, 8.1
 voting, 8.5–8.16
 anomalies, 9.0
 asteroid field, 11.0
 gravity rift, 37.0
 nebula, 50.0
 supernova, 75.0
 types, 9.2, 9.3
 anti-fighter barrage, 10.0
 anti-fighter barrage roll, 10.1
 assigning hits, 10.2
 rerolls, 10.1
 resolving, 10.1, 10.2
 values, 10.1
 Arborec
 space docks, 59.1
 asteroid field, 11.0
 ship movement, 11.1
 attach, 12.0
 attaching a card, 12.1
 attacker, 13.0
 attribute
 capacity, 16.0
 combat, 17.0
 cost, 25.0
 move, 48.0

B

blockaded, 14.0
 bombardment, 15.0
 assigning hits, 15.2
 bombardment roll, 15.1
 “Harrow” ability, 15.1
 multiple planets, 15.1
 planetary shield, 56.0
 rerolls, 15.1
 resolving, 15.1, 15.2
 values, 15.1

C

cancel
 action cards, 2.8
 capacity, 16.0
 excess units, 16.3
 limitations, 16.2
 transport, 16.1
 cards
 action cards, 2.0
 agenda card, 7.0
 objective cards, 52.0
 planet cards, 55.5
 promissory notes, 60.0
 strategy cards, 72.0
 construction, 23.0
 diplomacy, 30.0
 leadership, 45.0
 technology cards, 79.0
 casting votes, 8.6–8.17
 combat
 attacker, 13.0
 attribute, 17.0
 burst icons, 17.2
 defender, 28.0
 ground combat, 38.0
 opponent, 53.0
 space combat, 67.0
 command sheet, 18.0
 command tokens, 18.1
 fleet pool, 34.0
 placement, 18.3
 trade goods, 18.2

command tokens, 19.0
 command sheet, 18.0
 gaining, 19.2, 19.3
 limitation, 19.3
 placement, 19.1
 redistributing, 70.5
 removing command tokens, 70.4
 strategic action, 19.5
 system activation, 5.1
 tactical action, 19.4
 transporting, 84.3
 commodities, 20.0
 converting, 20.5, 20.6
 faction sheet, 20.2
 replenishing, 20.3, 20.4
 spending, 20.7
 tokens, 20.1
 “Trade” strategy card, 81.3
 transaction, 20.5
 component action, 21.0
 complete resolution, 21.3
 resolving, 21.2, 21.3
 component limitations, 22.0
 cards, 22.5
 dice, 22.1
 tokens, 22.2
 units, 22.4
 “Construction” strategy card, 23.0
 primary ability, 23.1, 23.2
 resolving, 23.2
 secondary ability, 23.3
 resolving, 23.3
 structure placement, 23.4
 control
 planets, 24.0
 gaining control, 24.1, 24.2
 indicating control, 24.3
 losing control, 24.5–24.7
 player structures, 44.5
 control tokens
 planets without units, 24.4
 public objectives, 52.12
 secret objective, 52.18
 victory point track, 87.3
 cost
 abilities, 1.9
 exhausting, 32.4
 objectives, 52.10
 attribute, 25.0
 fighters, 58.2
 ground forces, 58.2
 producing units, 58.1
 structures, 25.3
 cultural planet, 55.3
 custodians token, 26.0
 invasion, 26.2
 movement, 26.1
 placement, 46.1
 removing, 26.2, 26.3
 victory point, 26.3

D

damaged units, 76.0–76.2
 deals, 27.0
 binding, 27.3
 including transactions, 27.1
 non-binding, 27.4
 timing, 27.1
 decks
 depleted, 22.5
 defender, 28.0
 destroyed, 29.0
 assigning hits, 29.1
 fleet pool limitation, 34.3
 gravity rift, 37.2
 ground combat, 38.2
 objectives, 52.9
 PDS, 54.4

planet control
 space cannon defense, 66.8
 space cannon offense, 66.5
 space dock, 68.4
 structures
 planet control, 44.5
 sustain damage, 76.5
 vs. removed, 29.2
 dice
 anti-fighter barrage roll, 10.1
 bombardment roll, 15.1
 combat roll
 ground combat, 38.1
 component limitations, 22.1
 rerolls, 63.0
 multiple rerolls, 63.2
 reroll results, 63.1
 reroll timing, 63.3
 space cannon roll
 space cannon defense, 66.7
 space cannon offense, 66.3
 “Diplomacy” strategy card, 30.0
 primary ability, 30.1, 30.2
 resolving, 30.2
 secondary ability
 resolving, 30.3
 directives, 7.7, 7.8
 resolving, 7.8

E

elimination, 31.0
 conditions for elimination, 31.1
 faction tokens, 31.10
 player’s components, 31.2–31.7
 reducing player count, 31.9
 speaker, 31.8
 Valefar Assimilator, 79.18
 ending the game
 cannot reveal objective, 52.15
 end of game, 87.7, 87.8
 exhausted, 32.0
 exhausting cards, 32.1
 planet cards, 55.6
 readying cards, 32.2
 spending influence, 32.3
 spending resources, 32.3
 strategy cards, 32.5

F

faction sheets
 capacity, 16.0
 combat, 17.0
 commodities, 20.2
 component action, 21.1
 cost, 25.0
 move, 48.0
 white arrows, 86.3
 fighters
 fighter tokens, 33.0
 fighter tokens, 33.0
 fleet pool, 34.0
 command sheet, 18.0
 command token placement, 34.2
 non-fighter ship limitation, 34.1
 removing ships, 34.3
 spending command tokens, 34.4
 four-player game
 choosing strategy cards, 73.1
 initiative order, 43.3
 passing, 3.4

G

game board, 35.0
 Ghosts of Creuss, 35.1
 Mecatol Rex, 46.0
 game end, 52.15
 game round, 36.0
 action phase, 3.0

agenda phase, 8.0
 status phase, 70.0
 strategy phase, 73.0
 gravity rift, 37.0
 removing ships, 37.2
 ship movement, 37.1
 transported units, 37.2
 ground combat, 38.0
 assign hits, 38.2
 attacker, 13.0
 combat roll, 38.1
 defender, 28.0
 destroying units, 38.2
 ending, 38.4
 control, 44.5
 opponent, 53.0
 resolving, 38.1, 38.2
 roll dice, 38.1
 units remaining
 both players, 38.3
 neither player, 38.4
 one player, 38.4
 ground forces, 39.0
 committing ground forces, 44.2
 limitations, 39.3
 placement, 39.1, 39.2

H

hazardous planet, 55.3

I

“Imperial” strategy card, 40.0
 resolving, 40.2
 secondary ability, 40.3
 secret objective limitation, 40.4
 industrial planet, 55.3
 infantry, 39.0
 infantry tokens, 41.0
 infantry tokens, 41.0
 influence, 42.0
 spending influence, 42.2
 custodians token, 26.2
 objectives, 52.10
 voting, 8.6
 spending trade goods, 42.3
 value, 42.1
 initiative order, 43.0
 Naalu, 43.1
 invasion, 44.0
 bombardment, 15.0
 resolving, 44.1, 44.2
 commit ground forces, 44.2
 establish control, 44.5
 ground combat, 38.0
 resolving, 38.1
 resolving, 44.1–44.5
 space cannon defense, 66.6
 resolving, 66.7, 66.8

L

laws, 7.2–7.6
 attach, 12.0
 effects after discarding, 7.5
 ownership, 7.4
 resolving “Against” outcomes, 7.6
 resolving elections, 7.3
 resolving “For” outcomes, 7.3
 “Leadership” strategy card, 45.0
 command token placement, 45.4
 primary ability, 45.1, 45.2
 resolving, 45.2
 secondary ability, 45.3

M

“may” effects, 1.5
 Mecatol Rex, 46.0
 modifiers, 47.0
 movement

- gravity rift, 37.1
- nebula, 50.0
- notation, 47.1, 47.2
- space combat
 - nebula, 50.3
- movement, 49.0
- ability movement, 49.8, 49.9
- tactical action movement, 49.2
- restrictions, 49.4
- transport, 84.1

N

Naalu

- initiative order, 43.1

nebula, 50.0

- defender, 28.0
- ship movement, 50.1, 50.2

neighbors, 51.0

- Ghosts of Creuss, 51.3
- wormholes, 51.2

Nekro Virus

- Valefar Assimilator, 79.16

O

objective cards, 52.0

- public objectives, 52.11
 - cannot reveal, 52.15
 - home system control, 52.16
 - organization, 52.13–52.15
 - revealing, 52.14
 - scoring, 52.12
- requirements, 52.4
- scoring
 - general, 52.5–52.8
 - limitations, 52.6–52.8
 - public objectives, 52.12
 - secret objectives, 52.18, 52.19
- secret objectives, 52.17
 - gaining, 52.20, 52.21
 - limitation, 40.4
- timing, 52.3
- types, 52.1
- victory points, 52.2

opponent, 53.0

outcomes, 8.17

- predictions, 8.22
- resolving, 8.18
- ties, 8.19

P

passing

- action phase, 3.2–3.5

PDS, 54.0

- acquiring, 54.2
- “Construction” strategy card, 54.2
- number per planet, 74.5
- placement, 54.3
- wormholes, 89.2

phases

- action phase, 3.0
- agenda phase, 8.0
- status phase, 70.0
- strategy phase, 73.0

planetary shield, 56.0

- “Harrow” ability, 56.2
- war suns, 56.3
- X-89 Bacterial Weapon, 56.1

planet card, 55.5

- attach, 12.1, 12.2
- control, 55.5
- exhausted, 55.6
- readied, 55.6

planets, 55.0

- influence, 55.2
- spending, 55.7
- resource, 55.1
- resources, 64.0
- spending, 55.8
- technology specialty, 55.4
- traits, 55.3

player turns, 3.0

- initiative order, 43.0

“Politics” strategy card, 57.0

- primary ability, 57.1, 57.2
- resolving, 57.2
- secondary ability, 57.3
- resolving, 57.3

- predictions, 8.22
- prerequisites, 79.8
- primary ability, 40.1, 40.2
- producing units, 58.0
 - blockaded space docks, 58.6
 - cost, 58.1
 - fighters, 58.2
 - ground forces, 58.2
 - placement, 58.3, 58.4
 - reinforcement limitations, 58.5
- production, 59.0
- Arborec, 59.1
- blockaded, 14.1
- unit placement, 59.2–59.4
- value, 59.1

promissory notes, 60.0

- player elimination, 60.7
- resolving, 60.1–60.3
- transactions, 60.4–60.6

public objectives, 52.11

- cannot reveal, 52.15
- home system control, 52.16
- organization, 52.13
- revealing, 52.14
- scoring, 52.12

R

readied, 61.0

- readying cards, 61.5

reinforcements, 62.0

- command tokens, 19.0
- component limitation, 19.3
- units, 85.3

removed vs. destroyed, 29.2

repair, 70.7

replenish commodities, 20.3, 20.4

reroll

- multiple rerolls, 63.2
- timing, 63.3

rerolls, 63.0

- results, 63.1

researching technology, 79.9–79.12

- technology specialties, 79.10–79.12

resources, 64.0

- spending resources
 - objectives, 52.10
- spending trade goods, 64.3

retreat, 67.7

rolls

- anti-fighter barrage roll, 10.1
- bombardment rolls, 15.1
- combat roll
 - ground combat, 38.1
 - space combat, 66.7
- space cannon roll
 - space cannon offense, 66.3
- space cannon rolls
 - space cannon defense, 66.7

round, 36.0

S

secondary ability, 72.7

secret objectives, 52.17

- gaining, 52.20
- limitation, 40.4
- scoring, 52.18, 52.19

setup, page 2

ships, 65.0

- attributes, 65.3
- number per system, 65.2
- placement, 65.1

space cannon, 66.0

- PDS, 54.1
- space cannon defense, 66.6
- assigning hits, 66.8
- resolving, 66.7
- value, 66.7

space cannon offense, 66.2

- assigning hits, 66.5
- resolving, 66.3, 66.4
- space cannon roll, 66.3
- value, 66.3

space cannon defense

- space cannon roll, 66.7

space cannon offense

- space combat, 67.0

- announce retreats, 67.4
- anti-fighter barrage, 66.8
- assigning hits, 67.6
- attacker, 13.0
- defender, 28.0
- opponent, 53.0
- resolving, 67.3–67.7
- retreat, 67.7
- roll dice, 67.5

space dock, 68.0

- acquiring, 68.2
- number per planet, 74.4
- placement, 68.3
- “Production” ability, 68.1

speaker, 69.0

- elimination, 31.8
- public objective
 - cannot reveal, 52.16
 - organization, 52.13
 - revealing, 52.14
- ties during a vote, 8.19

status phase, 70.0

- draw action cards, 70.3
- gaining command tokens, 70.5
- ready cards, 70.6
- redistributing command tokens, 70.5

- remove command tokens, 70.4
- repair units, 70.7
- resolving, 70.1–70.8
- return strategy cards, 70.8
- reveal public objective, 70.2
- score objective, 70.1

strategic action, 71.0

- primary ability, 71.0
- resolving strategy card, 71.3, 71.4
- secondary ability, 71.1

strategy cards, 72.0

- choosing, 31.9
- “Construction” card, 23.0
- “Diplomacy” card, 30.0
- exhausted, 72.2
- “Imperial” card, 40.0
- initiative numbers, 72.5, 72.6
- “Leadership” card, 45.0
- placement, 72.8
- “Politics” card, 57.0
- primary abilities, 72.7
- readied, 72.2
- secondary abilities, 72.7
- “Technology” card, 80.0
- “Trade” card, 81.0
- “Warfare” card, 88.0

strategy phase, 73.0

- choosing strategy cards, 31.9
- placing trade goods, 73.2
- resolving, 73.1, 73.2

strategy pool

- command sheet, 18.0

structures, 74.0

- movement, 74.3
- PDS, 54.0
- acquiring, 54.4
- number per planet, 74.5
- placement, 54.4
- wormholes, 89.2

placement, 74.1

space dock, 68.0

- acquiring, 68.2
- number per planet, 74.4
- placement, 68.3

supernova, 75.0

- ship movement, 75.1

sustain damage, 76.0

- cancelling hits, 76.1
- damaged unit, 76.1–76.3
- destroyed, 76.5
- resolving, 76.1
- timing, 76.4

system tiles, 77.0

- activation, 78.1
- anomalies, 9.0
- asteroid fields, 9.0
- gravity rifts, 9.0
- nebula, 9.0
- supernova, 9.0
- game board, 35.0

- identifying, 77.1–77.4
- planets, 55.0

T

tactical action, 78.0

- invasion, 44.0
- movement, 49.2
- production, 59.0
- resolving, 78.1–78.6
- space cannon offense, 66.2
- space combat, 67.0

tactic pool

- command sheet, 18.0

technology cards, 79.0

- capacity, 16.0
- colors, 79.7
- combat, 17.0
- component action, 21.1
- cost, 25.0
- gaining cards, 79.3–79.5
- move, 48.0
- owning cards, 79.1, 79.2
- prerequisites, 79.8
- researching technology, 79.9–79.12
- technology specialties, 79.10–79.12
- unit upgrades, 79.6
- Valefar Assimilator, 79.16–79.22
- “Technology” strategy card, 80.0
- primary ability, 80.1, 80.2
- resolving, 80.2
- secondary ability, 80.3
- resolving, 80.3

three-player game

- choosing strategy cards, 73.1
- initiative order, 43.3
- passing, 3.4

tokens

- command tokens, 19.0
- commodity tokens, 20.0
- control tokens
 - planets without units, 24.4
 - public objectives, 52.12
 - secret objective, 52.18
 - victory point track, 87.3
- custodians token, 26.0
- fighter tokens, 33.0
- infantry tokens, 41.0
- spending
 - objectives, 52.10
- trade good tokens, 82.0

trade goods, 82.0

- command sheet, 18.0
- converting, 20.5, 20.6
- gaining, 82.2
- spending, 82.3, 82.4
- strategy phase, 73.2
- tokens, 82.1
- transaction, 82.5

“Trade” strategy card, 81.0

- gaining trade goods, 81.2
- primary ability, 81.1
- resolving, 81.2–81.4
- replenishing commodities, 81.3
- secondary ability, 81.5
- resolving, 81.5

traits, 55.3

transactions, 83.0

- after passing, 3.3
- deals, 27.0
- neighbors, 83.2
- resolving, 83.2–83.5
- timing, 83.1

transport, 84.0

- capacity, 16.1
- gravity rift, 37.2
- invasion, 84.4
- movement, 84.1
- resolving, 84.1, 84.2

transporting

- command tokens, 84.3

turns, 3.0

- initiative order, 43.0

U

unit abilities

- anti-fighter barrage, 10.0
- bombardment, 15.0
- planetary shield, 56.0
- space cannon, 66.0
- sustain damage, 76.0

units, 85.0

- damaged, 76.0–76.2
- ground forces, 39.0
- PDS, 54.0
 - acquiring, 54.4
 - number per planet, 74.5
 - placement, 54.4
 - wormholes, 89.2
- producing, 58.0
- repairing, 70.7
- ships, 65.0
 - number per system, 65.2
 - placement, 65.1
- space dock, 68.0
 - acquiring, 68.2
 - number per planet, 74.4
 - placement, 68.3
 - types, 85.1
- unit upgrades, 86.0
 - capacity, 16.0
 - combat, 17.0
 - cost, 25.0
 - effects, 86.4
 - move, 48.0
 - Nekro Virus, 86.1
 - placement, 86.2
 - white arrows, 86.3

V

Valefar Assimilator, 79.16–79.22

victory points, 87.0

- custodians token, 26.3
- fewest, 87.5
- gaining victory points, 87.4
- laws, 87.6
- most, 87.5
- objective cards, 52.2
- victory point track, 87.2

voting, 8.5

- abstaining, 8.14
- casting additional votes, 8.15
- declaring outcome, 8.12
- exhausting planets, 8.6
- prevented from voting, 8.16
- ties, 8.19
- trade goods, 8.13
- voting for elections, 8.9–8.11
- voting for outcomes, 8.7, 8.8

W

“Warfare” strategy card, 88.0

- command tokens, 88.1
- primary ability, 88.1
- resolving, 88.1, 88.2

redistributing command tokens, 88.2

- secondary ability, 88.3
- resolving, 88.3

“when” effects, 1.13, 1.14

- white arrows, 86.3

winning the game, 87.7, 87.8

- cannot reveal objective, 52.15

wormholes, 89.0

- Ghosts of Creuss
 - delta wormhole, 89.4
 - neighbors, 51.3
- neighbors, 51.2
- PDS, 89.2
- types, 89.1

ERRATA

This section contains errata for game components.

BRIBERY

The text of the action card “Bribery” should read as follows: “After the speaker votes on an agenda: Spend any number of trade goods. For each trade good spent, cast 1 additional vote for the outcome on which you voted.”

DEVOTION

The text of the Yin Brotherhood’s “Devotion” faction ability should read as follows: “After each space battle round, you may destroy 1 of your cruisers or destroyers in the active system to produce 1 hit and assign it to 1 of your opponent’s ships in that system.”

DIPLOMACY

The text of the “Diplomacy” strategy card’s primary ability should read as follows: “Choose 1 system other than the Mecatol Rex system that contains a planet you control; each other player places a command token from their reinforcements in that system. Then, ready up to 2 exhausted planets you control.”

The text of the “Diplomacy” strategy card’s secondary ability should read as follows: “Spend 1 token from your strategy pool to ready up to 2 exhausted planets you control.”

DIRECT HIT

The text of the “Direct Hit” action card should read as follows: “After another player’s ship uses ‘Sustain Damage’ to cancel a hit produced by your units or abilities: Destroy that ship.”

HARROW

The text of the LIZIX’s “Harrow” faction ability should read as follows: “At the end of each round of ground combat, your ships in the active system may use their bombardment abilities against your opponent’s ground forces on the planet.”

HEGEMONIC TRADE POLICY

The text of the Winnu faction technology “Hegemonic Trade Policy” should read as follows: “Exhaust this card when 1 or more of your units use ‘Production’; swap the resource and influence values of 1 planet you control during that use of ‘Production.’”

HYPER METABOLISM

The text of the “Hyper Metabolism” technology should read as follows: “During the status phase, gain 3 command tokens instead of 2.”

MATRIARCH

The text of the Naalu flagship “Matriarch” should read as follows: “During an invasion in this system, you may commit fighters to planets as if they were ground forces. When combat ends, return those units to the space area.”

POLITICAL FAVOR

The text of the Xxcha promissory note “Political Favor” should read as follows: “When an agenda is revealed: Remove 1 token from the Xxcha player’s strategy pool and return it to their reinforcements. Then, discard the revealed agenda and reveal 1 agenda from the top of the deck. Players vote on this agenda instead. Then, return this card to the Xxcha player.”

UNSTABLE PLANET

The text of the “Unstable Planet” action card should read as follows: “Action: Choose 1 hazardous planet. Exhaust that planet and destroy up to 3 infantry on it.”

VETO

The text of the “Veto” action card should read as follows: “When an agenda is revealed: Discard that agenda and reveal 1 agenda from the top of the deck. Players vote on this agenda instead.”

FAQ

This section contains answers to frequently asked questions.

GENERAL

Q: *Are the “0” faces of the ten-sided dice included with the game intended to represent the result of a “10”?*

A: Yes, the “0” face is a “10” result.

Q: *How should a space combat be resolved if it is mathematically impossible for either side to win—for example, certain configurations of ships using the “Non-Euclidean Shielding” and “Duranium Armor” technologies in concert?*

A: If neither side has the potential to win, the attacker must retreat. If they cannot retreat, their units in the combat are destroyed.

Q: *Can fighters block ship movement?*

A: Yes, fighters can block ship movement (this was added as a correction in the Living Rules Reference version 1.1).

Q: *Does each unit participating in “Bombardment” or “Space Cannon” roll an additional die for the “Plasma Scoring” technology?*

A: No. “Plasma Scoring” only grants one additional die for each “Bombardment” or “Space Cannon” roll, and the unit benefiting from this technology must be decided before rolling.

Q: *Does “Planetary Shield” prevent the use of “X-89 Bacterial Weapon”?*

A: No. “X-89 Bacterial Weapon” is not part of bombardment, so it is not prevented by “Planetary Shield.”

Q: Can units be picked up and transported off of planets when using abilities that move ships, such as the “Skilled Retreat” action card or “Foresight” faction ability?

A: Yes. Any effect that moves a ship allows that ship to transport units in its system, if it has available capacity.

Q: Can you intentionally reveal hidden information to another player, such as an action card from your hand or your secret objective?

A: Yes. This information is kept hidden by default, but it is permissible to reveal it to another player or players as a strategic option.

Q: What happens to infantry that would be placed on a planet in any player’s home system by the effect of the “Infantry II” unit upgrade technology if that player does not own any planets in their home system?

A: When those infantry would be placed on a home planet, they are returned to that player’s reinforcements instead.

Q: Can a card (such as a promissory note) with a specified timing of a certain window that is acquired from a transaction during that window be played immediately?

A: Yes. For example, a promissory note with “At the start of your turn:” timing may be immediately played if the transaction occurred within the “start of turn” timing window.

Q: When the player resolving the “Trade” strategy card selects another player to resolve the “Trade” secondary ability for free, does the player resolving the effect for free do so during the execution of the primary ability or the secondary ability?

A: They **must** resolve this effect during the resolution of the secondary ability as normal, but they do not have to spend a command token to do so.

Q: If a player would refresh their commodities but already has the maximum amount, can another player still play that player’s “Trade Agreement” promissory note against them?

A: Yes. Even if that player gains zero commodities when their commodities are refreshed, their “Trade Agreement” may still be played against them.

Q: Does the “Neural Motivator” technology give an additional action card for both the standard status phase draw as well as the “Minister of Policy” agenda? What about the Yssaril’s “Scheming” faction ability?

A: No. “Neural Motivator” gives only one action card in addition to the standard status phase draw. It is not triggered additional times by other abilities. The Yssaril’s “Scheming” ability, however, is triggered each time that action cards are drawn.

Q: Does the “Political Secret” promissory note disable passive/mandatory faction abilities, such as the Barony of Letnev’s “Armada” faction ability, when it is used against that player?

A: No. The “Political Secret” promissory note only prevents the use of faction abilities that a player must choose to use.

Q: Does the “Political Secret” promissory note prevent a player from using faction-specific technology?

A: No. The “Political Secret” promissory note does not prevent a player from using faction-specific technology, nor does it prevent the use of other abilities, such as those from agendas that a player might own.

Q: Can the “Turn Their Fleets to Dust” objective be fulfilled by using a “Direct Hit” action card or by destroying a unit with capacity and allowing transported fighters to be removed as a result?

A: No. In both situations, the “Space Cannon” ability did not destroy the last ship in the system, so the objective is not fulfilled.

Q: If a player has multiple planets with PDS that are being invaded in a single system, does the “Plasma Scoring” technology add one die to each planet’s space cannon roll or for only one planet’s space cannon roll?

A: The “Plasma Scoring” technology adds one die for each space planet’s “Space Cannon” roll.

PRODUCTION

Q: When an ability other than “Production” allows you to produce one or more units, do you have to pay for the units produced?

A: Yes, a unit that is produced must always be paid for.

Q: When producing a unit with an ability other than “Production,” does the price reduction from the “Sarween Tools” technology apply?

A: No, “Sarween Tools” is only used with the “Production” ability.

AGENDAS

Q: When a “Research Team” agenda that is attached to a planet is used to ignore a prerequisite, is the planet exhausted?

A: No. The agenda is exhausted, not the planet.

Q: Can a player cast zero votes “For” or “Against” on an agenda instead of abstaining, in order to take advantage of effects associated with that option?

A: No. A vote of zero is the same as abstaining; that player gains no positive or negative effects of voting “For” or “Against” on an agenda if they contributed zero votes.

Q: Does the “Enforced Travel Ban” agenda prevent “Space Cannon” usage through wormholes?

A: No. “Enforced Travel Ban” does not prevent “Space Cannon” usage.

Q: If the “Classified Document Leaks” agenda is discarded, what happens?

A: The secret objective remains in play; it is no longer a public objective and cannot be scored by any additional players, but it does not count toward the secret objective total of the player who originally owned it.

Q: During a revote initiated by the “Miscount Disclosed” agenda, does the law that is being voted on remain active and in play?

A: Yes, the law that is being voted on because of “Miscount Disclosed” remains in play during the revote.

Q: If there is an ‘A’ wormhole on Mecatol Rex when the “Ixtian Artifact” agenda causes units in adjacent systems to be destroyed, does the Quantum Entanglement ability cause the Ghost of Creuss faction to lose units in a system that contains a ‘B’ wormhole?

A: No. Only the Creuss treats those systems as adjacent.

Q: When units are destroyed by the “Ixtian Artifact” agenda, in what order are they destroyed?

A: Units destroyed by “Ixtian Artifact” are destroyed simultaneously.

Q: If a player’s “Political Secret” promissory note is used against them, but that agenda is subsequently discarded by an effect such as the “Veto” action card, can that player vote and use faction abilities on the new agenda?

A: Yes. It is a new agenda and thus the effect of the player’s “Political Secret” is ended.

Q: Can the “Colonial Redistribution” agenda elect a planet that is already the target of “Demilitarized Zone,” and if so, can the chosen player place infantry to take control of the planet?

A: Both agendas may target the same planet. However, in that situation, infantry cannot be placed on the elected planet, so it remains under the control of its original owner.

Q: When the “Holy Planet of Ixth,” “Shard of the Throne,” or “The Crown of Emphidia” agendas are repealed, does the player who owns them lose a victory point?

A: No, the player who gained a victory point from these agendas can only lose that point through the effect stated on the card. If the card is discarded in any other way, such as the “Repeal Law” action card, the point is not lost.

Q: Is the trigger for the “Minister of War” agenda card’s ability “performing an action”?

A: Yes. Performing any action is the trigger for the remainder of the “Minister of War” agenda card’s ability.

ACTION CARDS

Q: Is the “Skilled Retreat” action card considered to be a retreat, and can it be canceled by the action card “Intercept?”

A: No, “Skilled Retreat” is not a retreat and cannot be canceled in this way.

Q: Can “Sustain Damage” be used against the “Courageous to the End” action card?

A: No, “Courageous to the End” does not produce hits.

Q: Can two “Direct Hit” action cards be played by the same player during the same round of combat against different targets?

A: Yes. Because the two “Direct Hit” cards are targeting different targets, this is allowed.

Q: During space combat, can each player play a “Shields Holding” action card to cancel hits against their own units, even though the cards are being played during the same timing window?

A: Yes. Because each of the “Shields Holding” cards are targeting different sets of hits (one set against player A and one set against player B), it is legal to play both cards.

Q: Can the “Shields Holding” action card be used to cancel hits from abilities that occur during combat, such as “Ambush,” “Dimensional Splicer,” and “Devotion?”

A: Yes. “Shields Holding” may be used to cancel hits that are produced by these abilities.

Q: Can the “Direct Hit” action cards be played when a ship uses “Sustain Damage” to cancel a hit produced by one of your abilities?

A: Yes. “Direct Hit” can be used to follow up hits that are assigned by “Ambush,” “Dimensional Splicer,” “Devotion,” and other similar abilities.

Q: Does an effect that casts “additional votes,” such as the “Bribery” action card, create a timing window for playing the “Distinguished Councilor” action card?

A: No. The “Distinguished Councilor” action card can only be played after you vote during the “Vote” step of resolving an agenda.

Q: When during the action card playing process is a “Sabotage” card played?

A: The “Sabotage” action can be played after card targets (such as units, planets, systems, cards, outcomes, or players) have been decided on, but must be played before any effects have been resolved, votes have been cast, or any dice have been rolled.

Q: Can abilities that destroy units, such as the “Lucky Shot” action card, be used by a player against their own units or planets?

A: No. “Lucky Shot” and other similar effects can only be used against other player’s units and planets.

Q: Can multiple rider action cards be played by the same player on a single agenda? If so, can they be played on different outcomes?

A: Yes to both. A player may play multiple rider action cards on a single agenda, and they may be played on opposing outcomes.

Q: When playing the “Upgrade” action card, does the cruiser already have to be present in the active system?

A: Yes. The cruiser must already be in the activated system.

Q: Can the “Experimental Battlestation” action card be used if no ships move into the active system, or against ships that do not belong to the active player?

A: No. “Experimental Battlestation” operates in the same timing window as “Space Cannon Offense,” can only target the active player’s ships, and can only be resolved if ships actually move into the active system.

Q: Can a player who cannot vote (such as the Nekro Virus) play rider action cards?

A: Yes. The Nekro player, or a player who cannot vote due to another effect, can still play rider action cards.

Q: If the speaker does not vote, can the “Bribery” action card still be played?

A: Yes, even if the speaker cannot vote, or chooses not to vote, the “Bribery” action card (or any effect with the timing window of “after the speaker votes”) can still be played after the timing window in which the speaker would have cast votes.

THE ARBOREC

Q: Can the secondary ability of the “Warfare” strategy card be used to trigger the “Production” ability of the Arborec’s Letani Warriors?

A: No, the “Warfare” secondary ability can only be used to trigger the “Production” ability of space docks, and thus cannot be used by the Arborec to produce additional infantry.

Q: Does the Arborec flagship (The “Duha Menaimon”) need to be in a system when it is activated to resolve its ability?

A: Yes. The “Duha Menaimon” can only be used to produce units when it is in a system at the moment it is activated.

Q: Can the “Production” abilities of multiple Arborec “Letani Warriors” in a system be combined to allow the production of two infantry for one resource?

A: Yes. Production value is totaled when the “Production” ability of units in a system is used.

THE NEKRO VIRUS

Q: Can the Nekro Virus use the “Valefar Assimilator” technologies on printed faction units, such as the Embers of Muaat’s Prototype War Sun I?

A: No, printed faction units are not technologies, and thus are ineligible targets for “Valefar Assimilator.”

Q: Do infantry involved in a space combat due to the effects of “The Alastor” flagship count as ships for the purpose of card effects and fleet supply?

A: Infantry that are participating in space combat due to the effects of “The Alastor” do count as ships (in addition to their own unit type) for the purpose of card effects. But, as a unit that can be transported, they do not count against fleet supply in that system.

Q: Do infantry involved in a space combat due to the effects of “The Alastor” flagship cease participation in combat if the Alastor is destroyed?

A: No. Infantry that are committed to the space combat due to the effects of “The Alastor” continue to participate until the end of the combat, even if “The Alastor” is destroyed.

Q: Can the Nekro Virus have both a standard and a faction-specific unit upgrade of the same type?

A: Yes. Only the faction-specific unit upgrade technology will be in effect, but should the Nekro lose the faction-specific upgrade technology that is being copied by the “Valefar Assimilator,” they would revert to the standard unit upgrade technology that was previously inactive.

Q: If the Nekro Virus owns multiple unit upgrade technologies of the same type, such as “Dreadnought II” and “Exotreme II,” does each one count toward the “Develop Weaponry” and “Revolutionize Warfare” objectives?

A: No. Only one upgrade of a given type counts toward those objectives.

Q: Do infantry involved in a space combat via the effects of “The Alastor” flagship count toward the ships required to use the “Assault Cannon” technology?

A: Yes. These infantry may be used to resolve “Assault Cannon.”

Q: Does the Winnu “Salai Sai Corian” flagship get additional dice for infantry participating in a fight due to the Nekro “Alastor” flagship?

A: Yes. The “Salai Sai Corian” would get one additional die per infantry.

THE EMIRATES OF HACAN

Q: Does the Hacan player have to initiate negotiations to perform a transaction with a player who is not their neighbor?

A: As long as the active player is involved in the transaction, either player may suggest the opening of negotiations during either player’s turn.

THE XXCHA KINGDOM

Q: Can the Xxcha use the “Peace Accords” faction ability from one planet to another planet in the same system?

A: Yes, a planet is treated as being adjacent to its own system.

THE GHOSTS OF CREUSS

Q: *Can the Creuss Promissory note still be used if the Creuss have not researched “Wormhole Generator”?*

A: Yes, the promissory note does not require that the “Wormhole Generator” technology is researched.

Q: *Can the “Light/Wave Deflector” technology be used to move through a wormhole created by the Ghosts of Creuss’ “Hil Colish” flagship?*

A: Yes, “Light/Wave Deflector” allows a player other than the Ghosts of Creuss to move their fleet through the “Hil Colish’s” system into the Creuss home system or the Creuss Gate system.

Q: *If the “Hil Colish” moves before other ships and is returned to reinforcements by a gravity rift, can other ships still use its delta wormhole to reach the active system?*

A: No, the wormhole ceases to exist when the “Hil Colish” is returned to reinforcements.

THE NAALU COLLECTIVE

Q: *Does “The Matriarch” flagship allow the Naalu to gain control of a planet using only fighters?*

A: No. The Naalu fighters return to the space area when ground combat ends. If no Naalu ground forces are present, the combat is considered to be a draw, and the Naalu do not gain control of the planet during the “Establish Control” step.

Q: *Using “The Matriarch” flagship in combination with the “Daxive Animators” technology, can the Naalu gain control of a planet using only fighters?*

A: No. Because the combat ends in a draw, the “Daxive Animators” ability is not triggered.

Q: *Does the Naalu “0” token move with the strategy card it is placed on if the card is exchanged with or taken by another player?*

A: No. The Naalu “0” token stays with the Naalu or the faction that gained the token through the “Gift of Prescience” promissory note and is placed on any of that player’s strategy cards.

THE CLAN OF SAAR

Q: *Can the Clan of Saar’s “Chaos Mapping” faction-specific technology be used at the start of each of that player’s turns during the action phase?*

A: Yes, “Chaos Mapping” can be used as many times as you have turns during the action phase.

Q: *Can the Clan of Saar’s “Chaos Mapping” faction-specific technology be used on the turn that the Saar player passes?*

A: Yes, “Chaos Mapping” can be used on the turn that a player passes.

Q: *Can the Clan of Saar’s “Floating Factories” trigger Space Cannon Offense or be assigned hits produced by PDS units?*

A: No, “Floating Factories” cannot be the target of PDS fire.

THE MENTAK COALITION

Q: *Can the Mentak Coalition use the “Salvage Operations” faction-specific technology to produce a war sun that was destroyed if they do not personally have war sun technology?*

A: No. Without war sun technology, they cannot produce a war sun, even using “Salvage Operations.”

Q: *Can the Mentak Coalition use the “Salvage Operations” faction-specific technology to produce their own flagship after destroying an opponent’s flagship?*

A: Yes, even though the units are technically different, they share the flagship unit type.

Q: *Can the Mentak Coalition use the “Salvage Operations” faction-specific technology to produce infantry after a combat against the Nekro Virus flagship “The Alastor” in which Nekro Virus infantry were treated like ships and were subsequently destroyed?*

A: No, the infantry do not count as ships once the combat is over.

Q: *Can the Mentak Coalition use the “Pillage” faction ability to steal trade goods when they are neighbors with another faction as a result of the “Lazax Gate Folding” faction technology or “Quantum Entanglement” faction ability?*

A: Yes, even in the case of “Quantum Entanglement” only being active from the Creuss’ point of view, because the ‘neighbor’ status is active as a result of the ability, the Mentak may use their “Pillage” in these situations.

Q: *Can the Mentak Coalition use the “Pillage” faction ability for each time the Saar gain a trade good from the “Scavenge” faction ability in a single turn, provided that the other requirements are met?*

A: Yes. The Mentak can trigger “Pillage” each time the Saar gain control of a planet, if all the conditions of “Pillage” are met.

