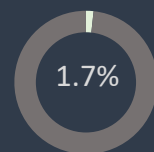




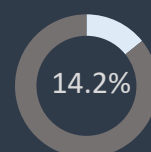
# ROAD ACCIDENT DASHBOARD

Total Casualties **417883**

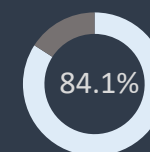
Total Casualties  
**7135**



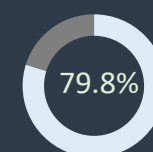
Serious Casualties  
**59312**



Slight Casualties  
**351436**



Casualties By Car  
**333485**



## Total Casualties By Vehicle Type

**333485**

**12798**

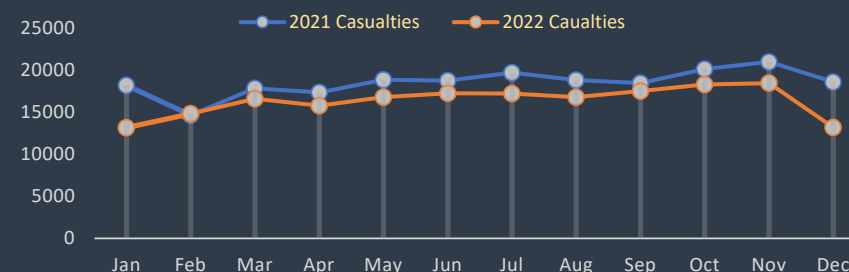
**33472**

**33672**

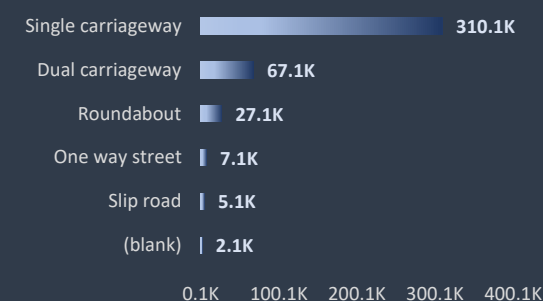
**1032**

**3424**

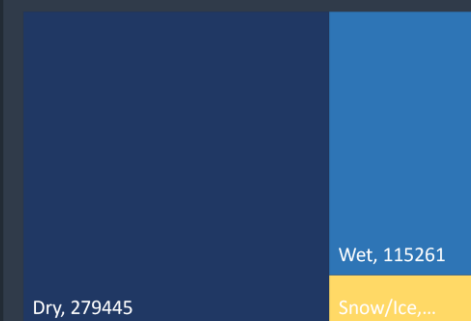
## CY vs PY Casualties Monthly Trend



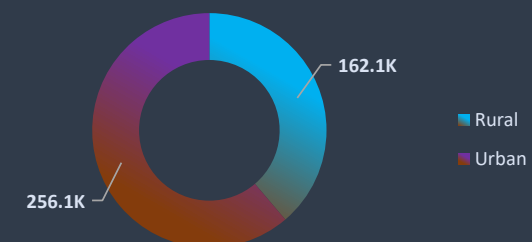
## Casualties By Road Type



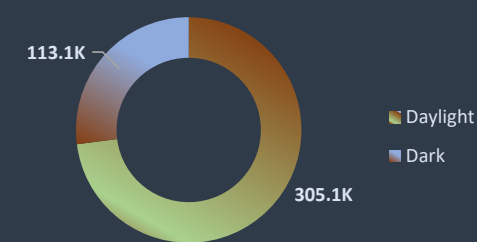
## Casualties By Road Surface



## Casualties By Location/Area



## Casualties By Light Condition



## Filter Panel

**Accident Date**

All Periods YEARS ▾

2021 2022 2023