



All

Total Revenue

\$243.85K

▲ 1.42% MoM

Total Orders

250

▲ 2.46% MoM

Units Sold

714

▲ 3.03% MoM

Average Order Value

975.38

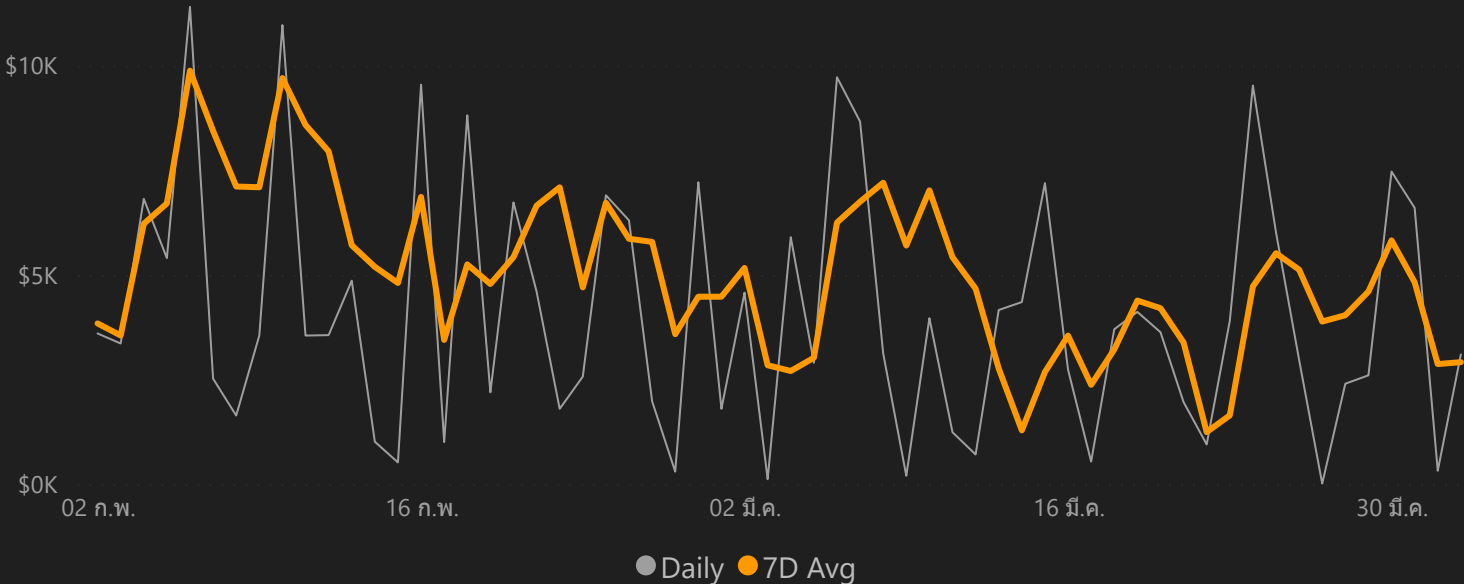
▼ -1.01% MoM

Cancellation Rate

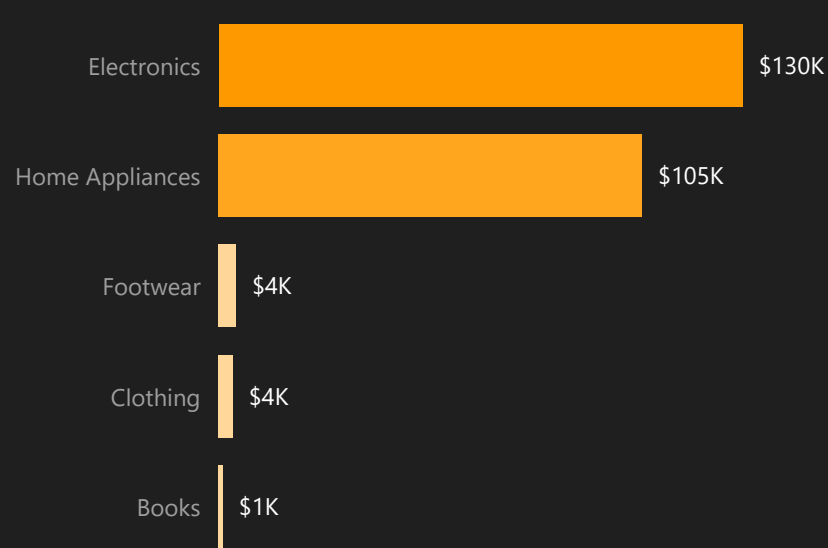
30.8%

● Critical

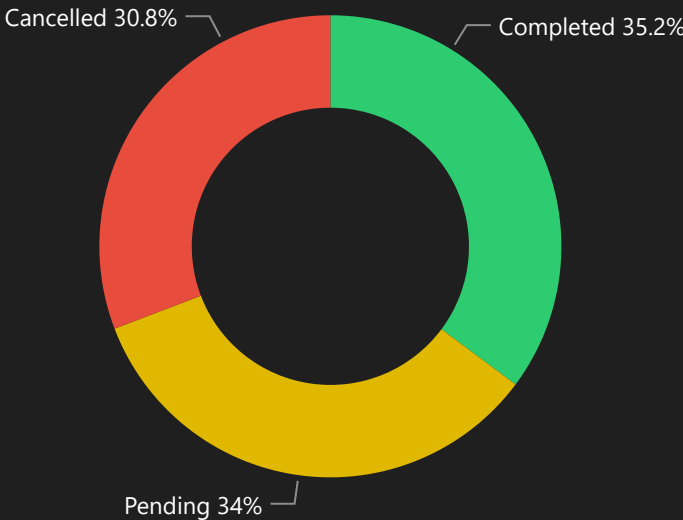
Revenue Performance Over Time



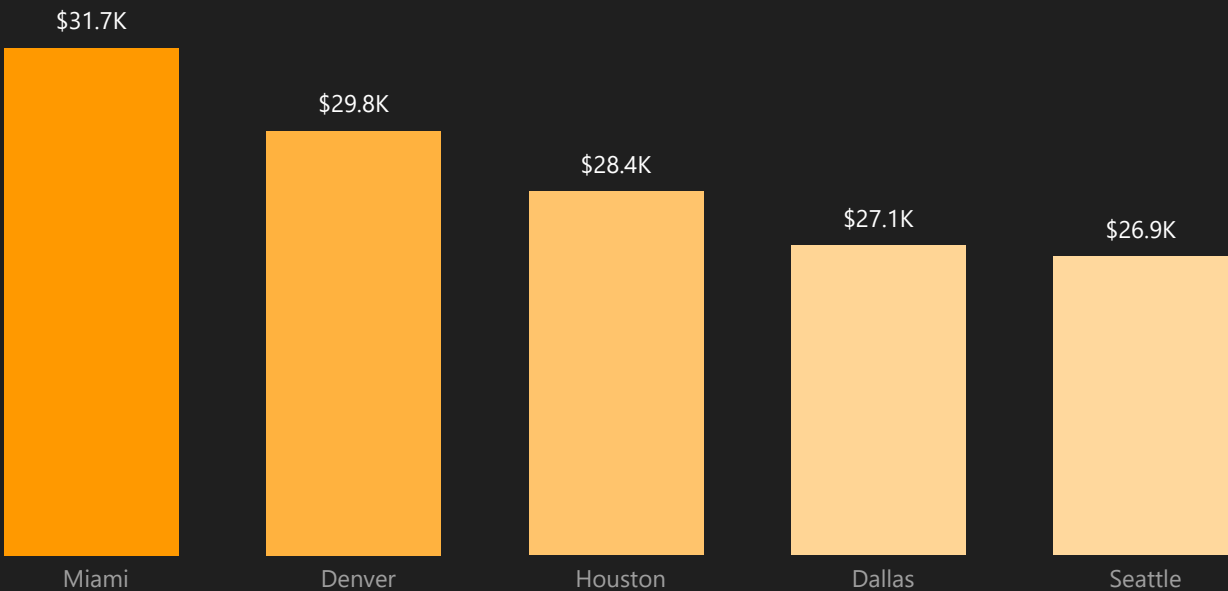
Revenue by Category



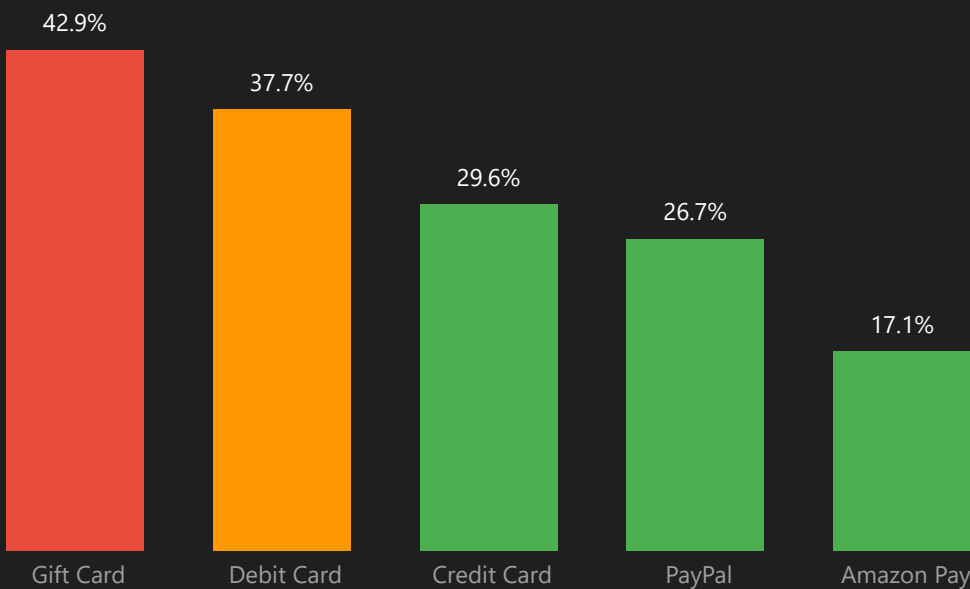
Order Status Distribution



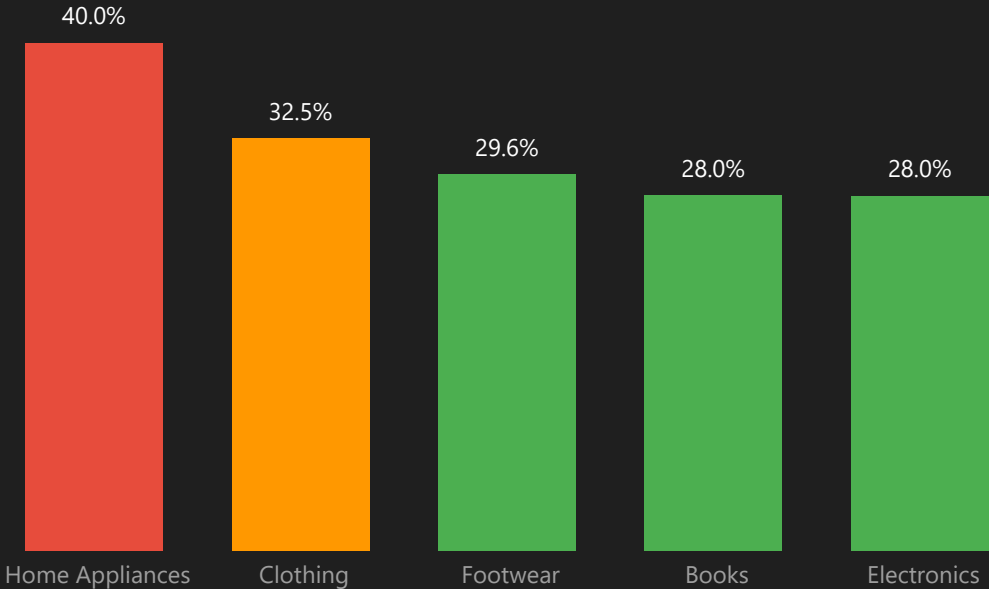
Top 5 Revenue by Location



Cancellation Rate by Payment



Cancellation Rate by Category



Cancellation Root Cause Analysis

Category	Amazon Pay	Credit Card	Debit Card	Gift Card	PayPal	Total
Books	11.1% <span>●</span>	16.7% <span>●</span>	40.0% <span>●</span>	75.0% <span>●</span>		28.0%
Clothing	20.0% <span>●</span>	20.0% <span>●</span>	45.5% <span>●</span>	80.0% <span>●</span>	11.1% <span>●</span>	32.5%
Electronics	20.0% <span>●</span>	40.9% <span>●</span>	33.3% <span>●</span>	16.7% <span>●</span>	25.8% <span>●</span>	28.0%
Footwear	25.0% <span>●</span>	16.7% <span>●</span>	60.0% <span>●</span>	33.3% <span>●</span>	16.7% <span>●</span>	29.6%
Home Appliances		30.0% <span>●</span>	20.0% <span>●</span>	66.7% <span>●</span>	46.2% <span>●</span>	40.0%

## Build visuals with your data

Select or drag fields from the **Data** pane onto the report canvas.

