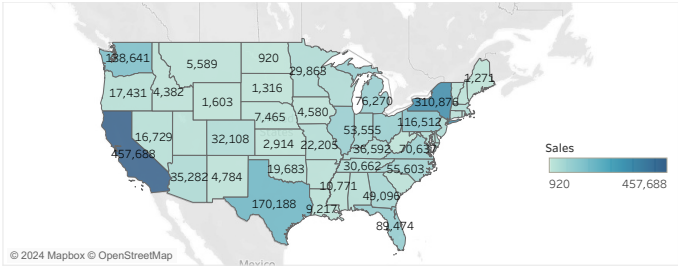
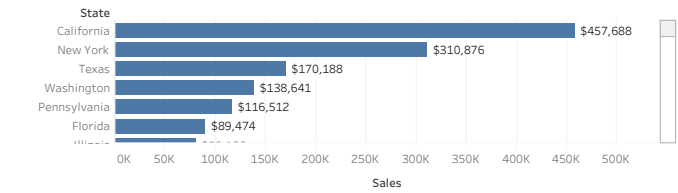


State: All, Sub-Category: All, Category: All, Segment: All

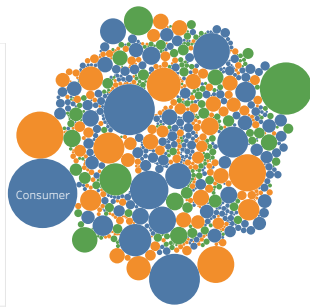
What is sale in each state?



What is the sales of each state?



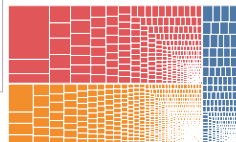
What is the sales in each city?



What is sales of each product subcategory?

Sub-Category	Profit	Sales
Accessories	41,937	167,380
Appliances	18,138	107,532
Art	6,528	27,119
Binders	30,222	203,413
Bookcases	-3,473	114,880
Chairs	26,590	328,449
Copiers	55,618	149,528
Envelopes	6,964	16,476
Fasteners	950	3,024
Furnishings	13,059	91,705
Labels	5,546	12,486
Machines	3,385	189,239

What is profit contribution of each product?



What is the contribution of sales in each Segment?

