

Fleet Inspection Report

Business Unit

All

Asset Id

All

Model

All

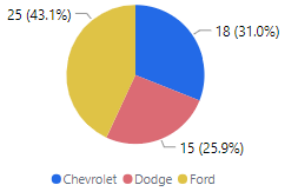
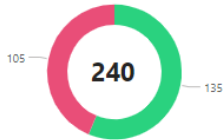
Inspection Type

All

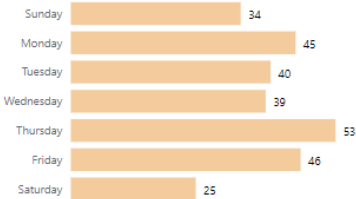
Criticality Level

All

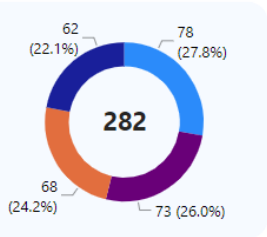
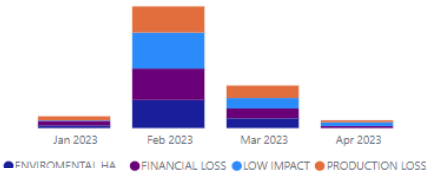
Availability Status



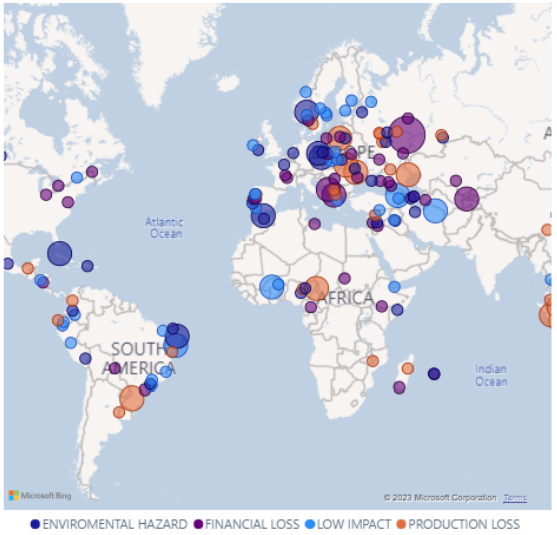
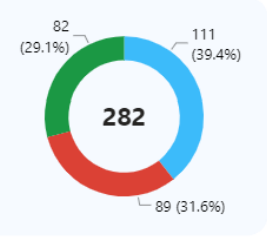
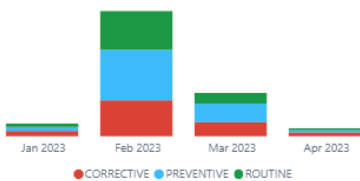
Inspection Activity by Day



Inspections by Asset Criticality



Inspection Type



Top 10 Issues



Asset Id	Insp. Date	Okay	Need Attention	Immediate Attention
12600181	1/2/2023	2	1	2
19848097	1/2/2023	1	1	1
20678203	1/2/2023	1	1	1
39893496	1/2/2023	1	1	1
5410123	1/2/2023	1	1	1
79474886	1/2/2023	1	1	1
88752008	1/2/2023	1	1	1
90599558	1/2/2023	1	1	1
91289915	1/2/2023	1	1	1
92937081	1/2/2023	1	1	1
Total		283	280	283