



Summary Dashboard

OVERVIEW

DETAILS

STATE

All

GRADE

All

PURPOSE

All

BANK LOAN SUMMARY

Total Loan Applications

38.6K

MTD

4.3K

MoM

6.9%

Total Funded Amount

\$435.8M

MTD

\$54.0M

MoM

13.0%

Total Amount Received

\$473.1M

Avg Interest Rate

12.0%

MTD

12.4%

MoM

3.5%

Avg DTI

13.3%

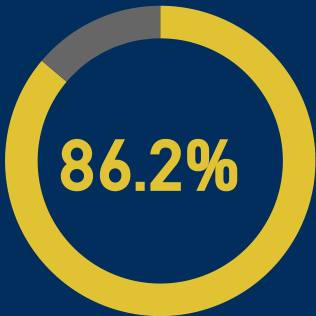
MTD

13.7%

MoM

2.7%

GOOD LOAN APPLICATION



Good Loan Applications

33.2K

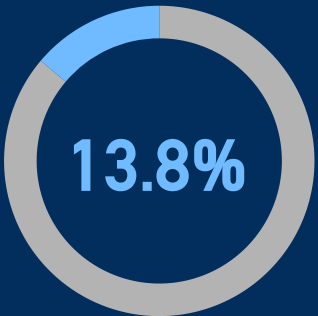
Good Loan Funded Amount

\$370.2M

Good Loan Received Amount

\$435.8M

BAD LOAN APPLICATION



Bad Loan Applications

5.3K

Bad Loan Funded Amount

\$65.5M

Bad Loan Received Amount

\$37.3M

LOAN STATUS

Loan Status	Total Loan Applications	Total Funded Amount	Total Amount Received	MTD Funded Amount	Avg DTI	Avg Interest Rate
Charged Off	5333	\$6,55,32,225	\$3,72,84,763	\$87,32,775	14.00%	13.88%
Current	1098	\$1,88,66,500	\$2,41,99,914	\$39,46,625	14.72%	15.10%
Fully Paid	32145	\$35,13,58,350	\$41,15,86,256	\$4,13,02,025	13.17%	11.64%
Grand Total	38576	\$43,57,57,075	\$47,30,70,933	\$5,39,81,425	13.33%	12.05%

BANK LOAN SUMMARY

Summary Dashboard

OVERVIEW

DETAILS

Select Measure

Total Loan Applications

STATE

All

GRADE

All

PURPOSE

All

Good vs Bad Loan

All

Total Loan Applications

38.6K

MTD

4.3K

MoM

6.9%

Total Funded Amount

\$435.8M

MTD

\$54.0M

MoM

13.0%

Total Amount Received

\$473.1M

MTD

(\$0.0M)

MoM

-1.0

Avg Interest Rate

12.0%

MTD

12.4%

MoM

3.5%

Avg DTI

13.3%

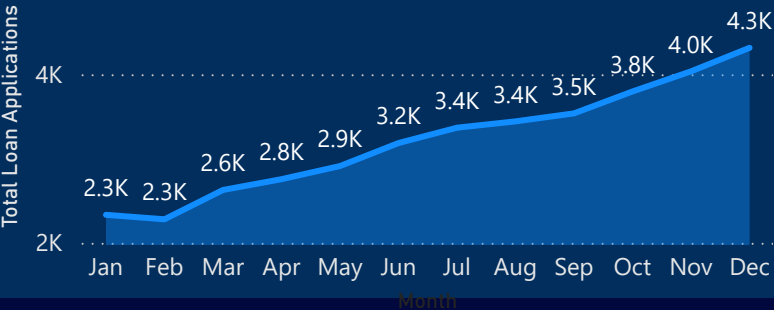
MTD

13.7%

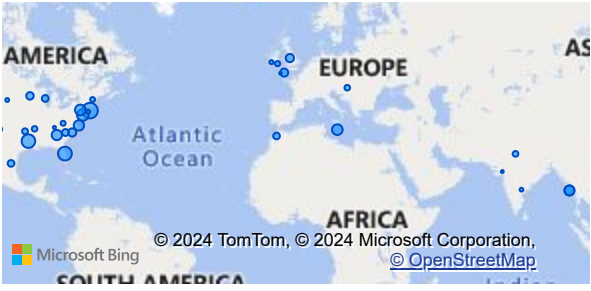
MoM

2.7%

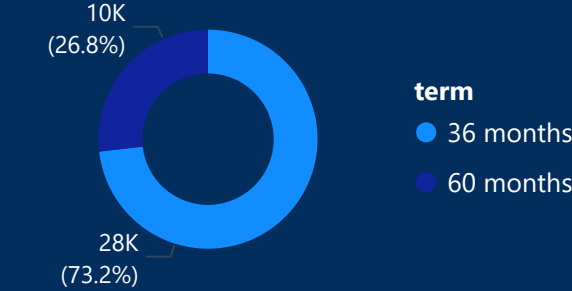
Total Loan Applications by Month



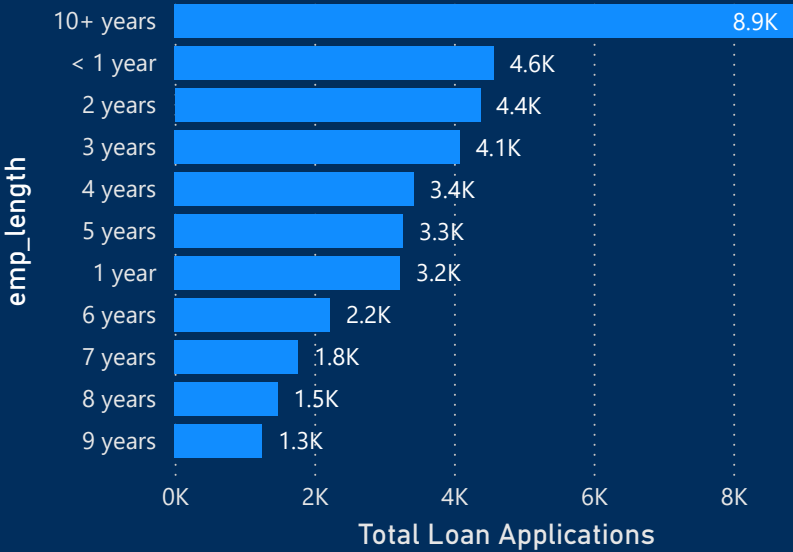
Total Loan Applications by address_state



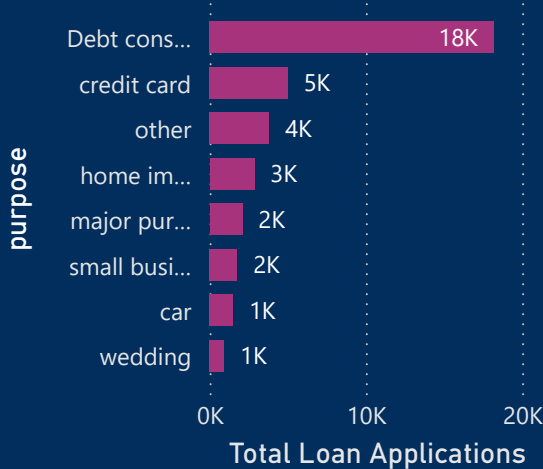
Total Loan Applications by term




Total Loan Applications by emp_length



Total Loan Applications by purpose



Total Loan Applications by home_ownership



BANK LOAN SUMMARY										
<div>Summary Dashboard</div> <div>OVERVIEW</div> <div>DETAILS</div> <div>Select Measure</div> <div>Total Loan Applications</div> <div>STATE</div> <div>GRADE</div> <div>PURPOSE</div> <div>Good vs Bad Loan</div>	Total Loan Applications		Total Funded Amount		Total Amount Received		Avg Interest Rate		Avg DTI	
	38.6K		\$435.8M		\$473.1M		12.0%		13.3%	
	MTD	MoM	MTD	MoM	MTD	MoM	MTD	MoM	MTD	MoM
	4.3K	6.9%	\$54.0M	13.0%	(\$0.0M)	-1.0	12.4%	3.5%	13.7%	2.7%
	id	purpose	home ownership	sub grade	grade	issue_date	Total Funded Amount	Sum of int_rate	Sum of installment	Total Amount Received
	113179	wedding	MORTGAGE	C2	C	07 August 2021	\$1,000	0.11	32.55	\$704
	136316	wedding	RENT	C1	C	07 October 2021	\$3,025	0.10	98.01	\$3,516
	152291	wedding	RENT	A3	A	07 November 2021	\$4,800	0.08	149.87	\$5,395
	152663	wedding	RENT	B5	B	07 November 2021	\$3,000	0.10	96.75	\$3,162
	166437	wedding	RENT	C4	C	07 December 2021	\$9,600	0.11	315.30	\$11,290
	169525	wedding	RENT	B5	B	07 December 2021	\$9,000	0.10	290.24	\$10,479
	176062	wedding	MORTGAGE	D2	D	07 December 2021	\$2,800	0.12	93.23	\$932
	181590	wedding	RENT	D5	D	07 December 2021	\$12,000	0.13	405.03	\$14,581
	208827	wedding	RENT	A5	A	08 January 2021	\$10,000	0.08	315.12	\$11,344
	211586	wedding	RENT	A3	A	08 February 2021	\$4,000	0.08	124.89	\$4,302
	217723	wedding	RENT	B4	B	08 January 2021	\$15,000	0.10	485.00	\$17,460
	217987	wedding	OWN	C1	C	08 January 2021	\$4,000	0.11	130.54	\$4,699
	218343	wedding	MORTGAGE	C1	C	08 January 2021	\$2,150	0.11	70.17	\$1,518
	237776	wedding	MORTGAGE	A2	A	08 January 2021	\$7,000	0.07	217.52	\$7,831
	237880	wedding	RENT	B3	B	08 January 2021	\$7,500	0.10	241.41	\$8,689
	248108	wedding	RENT	A3	A	08 February 2021	\$3,000	0.08	94.01	\$3,384
	249955	wedding	RENT	E1	E	08 March 2021	\$25,000	0.14	856.63	\$18,593
	268516	wedding	RENT	B2	B	08 March 2021	\$16,000	0.10	514.48	\$18,521