



## FORMAÇÃO POWER BI ANALYST

Desafio de projeto da DIO.

# Sales Report

Selecione a data:

01-09-2013



118,73 M

Total de vendas

1,13 M

Unidades Vendidas

9,21 M

Soma de Descontos

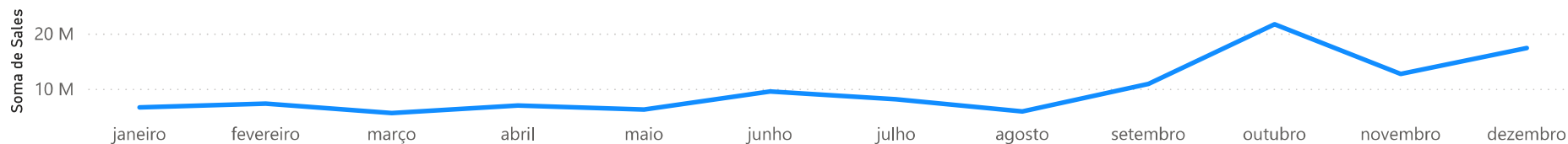
9,21 M

Descontos

101,83 M

Soma de COGS

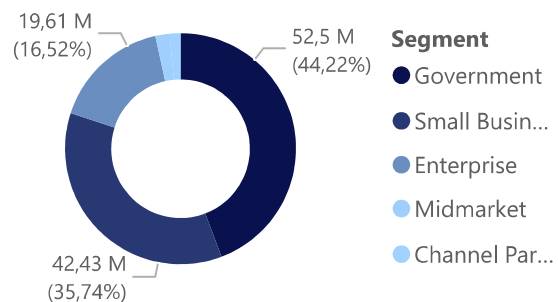
### Soma de Sales por Mês



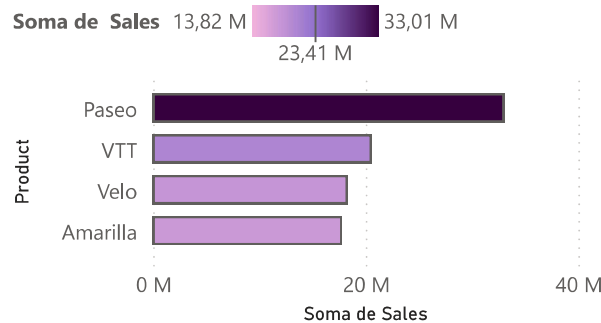
### Sales X Segment rosca

Barra

Rosca



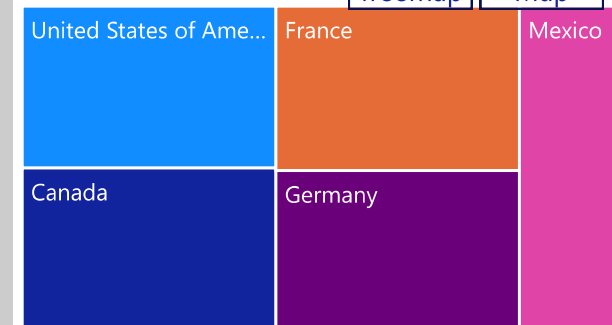
### Sales X Product



### Sales X Country treemap

Treemap

Map





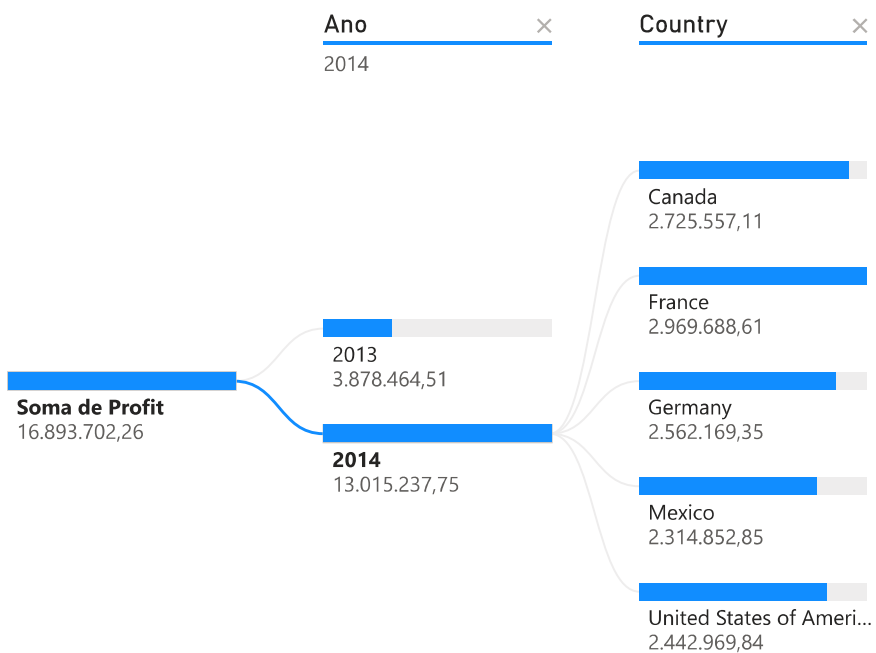
## FORMAÇÃO POWER BI ANALYST

Desafio de projeto da DIO.

# Report de Lucro Detalhado

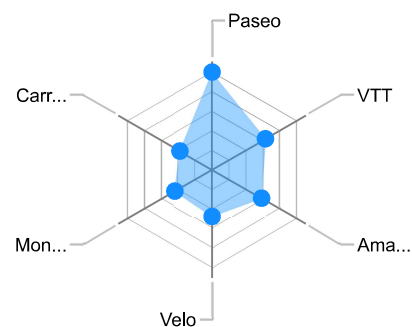
2013

2014



### Profit X Product

Axis ● Soma de Profit



### Profit X Segment

Government

Small Business

### Profit X Trimestre

● Aumento ● Diminuição ● Total

