

Diagram illustrating the detail of a selected element or a new element (Detalle del elemento seleccionado o nuevo) represented by a red rounded rectangle. Inside the rectangle, the text "CodigoEmpresa", "Razon Social", "Cuit", and "Dirección" is listed vertically, followed by four empty input fields.




Listado de valores cargados.



Acciones: Nuevo Editar Eliminar



Detalle del elemento seleccionado o nuevo



A green rounded rectangle containing three buttons: "+ Nuevo", "+ Editar", and "+ Eliminar".

A red rounded rectangle containing two input fields. The first field is labeled "CodigoPeriodo" and the second field is labeled "NombrePeriodo".



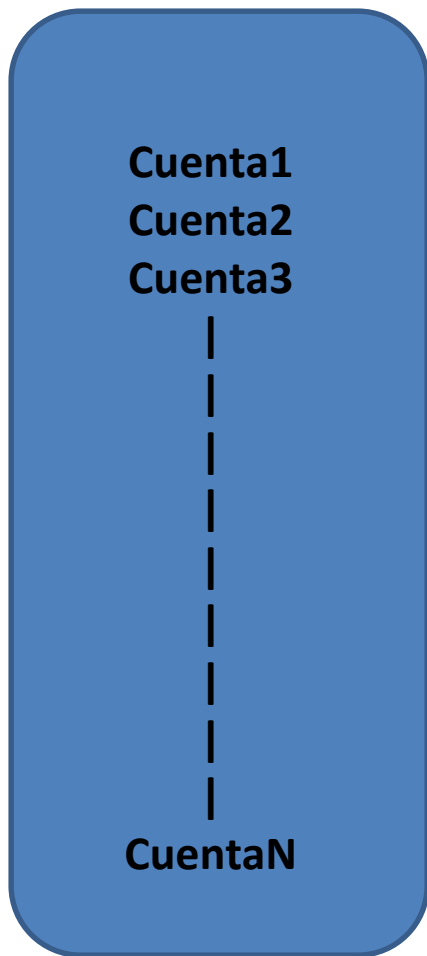
Listado de valores cargados.



Acciones: Nuevo Editar Eliminar



Detalle del elemento seleccionado o nuevo



A green rounded rectangle containing three buttons: "+ Nuevo", "+ Editar", and "+ Eliminar".

A red rounded rectangle containing two input fields. The first field is labeled "CodigoCuenta" and the second field is labeled "Nombre".



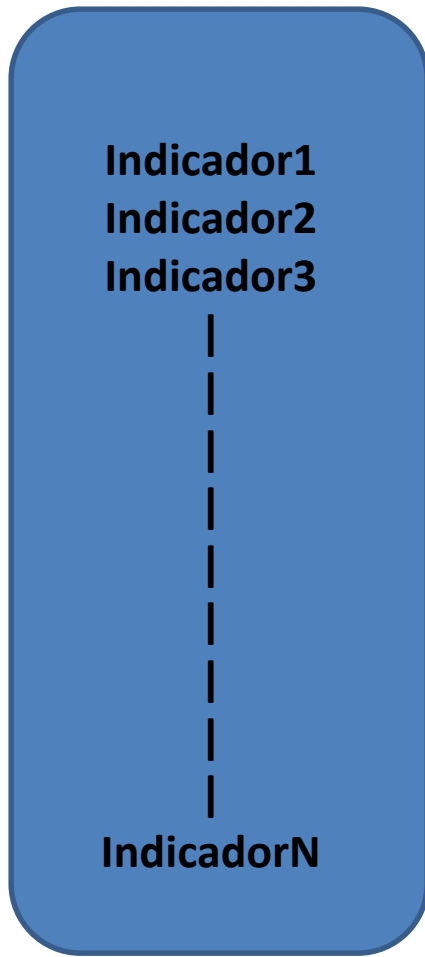
Listado de valores cargados.



Acciones: Nuevo Editar Eliminar



Detalle del elemento seleccionado o nuevo



A green rounded rectangle containing three buttons: **+ Nuevo**, **+ Editar**, and **+ Eliminar**.

A red rounded rectangle containing two tabs: **Cuentas** and **Indicadores**.

A light red rounded rectangle containing a form with three input fields. The labels are **CodigoIndicador**, **Nombre**, and **Formula**. The **Formula** field is larger than the others.



Listado de valores cargados.



Acciones: Nuevo Editar Eliminar



Detalle del elemento seleccionado o nuevo