



Formação Power BI Analyst - DIO Randstad

Relatório de Vendas

Selecione as datas

9/1/2013



12/1/2014



118.73 Mi

Total de Vendas

1 Mi

Unidades Vendidas

127.93 Mi

Gross Sales

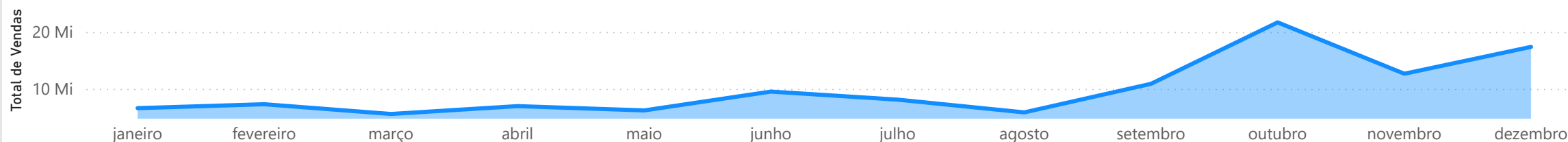
9.21 Mi

Total de Descontos

101.83 Mi

Total de COGS

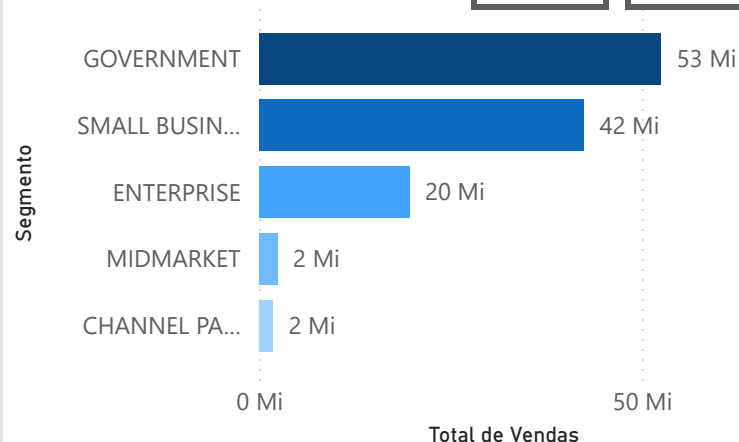
Total de Vendas por Mês



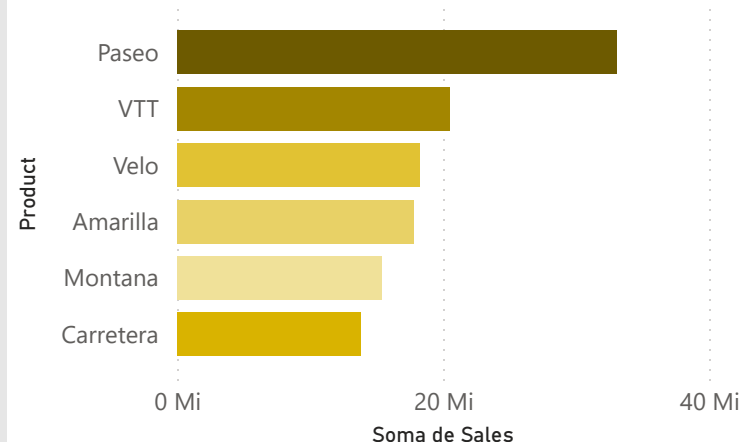
Vendas x Segmento

Pie

Bar



Soma de Sales por Product



Vendas por País

Map

Treemap





Relatório de Lucro Detalhado

2013

2014

Country

France



Ano

Soma de Profit
16,893,702.26

Canada
3,529,228.89

France
3,781,020.78

Germany
3,680,388.82

Mexico
2,907,523.11

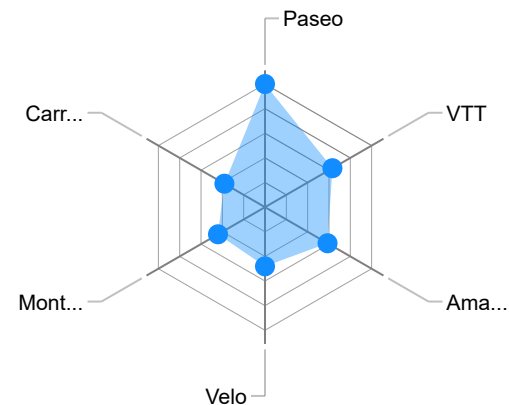
United States of Ameri...
2,995,540.67

2013
811,332.17

2014
2,969,688.61

Lucro por Produto

Axis ● Soma de Profit



Lucro por Segmento

GOVERNMENT

C...

11.39 Mi

SMALL BUSINESS

4.14 Mi

1.3...

M...

0.6...

Lucro por Trimestre

● Aumentar ● Diminuir ● Total

