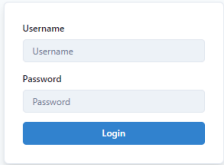


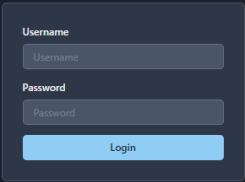
SALE ORDER MANAGEMENT SINGLE PAGE WEB APPLICATION WORKING SCREENSHOTS

Login Page (Light Mode)



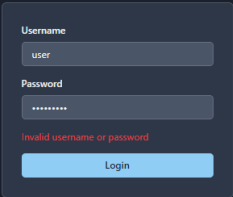
A login form in light mode. It features a white card with rounded corners on a light blue background. The card contains two input fields: 'Username' and 'Password', both with light blue borders and placeholder text. Below the fields is a blue 'Login' button with white text.

Login Page (Dark Mode)



A login form in dark mode. It features a dark gray card with rounded corners on a dark blue background. The card contains two input fields: 'Username' and 'Password', both with dark gray borders and placeholder text. Below the fields is a light blue 'Login' button with dark text.

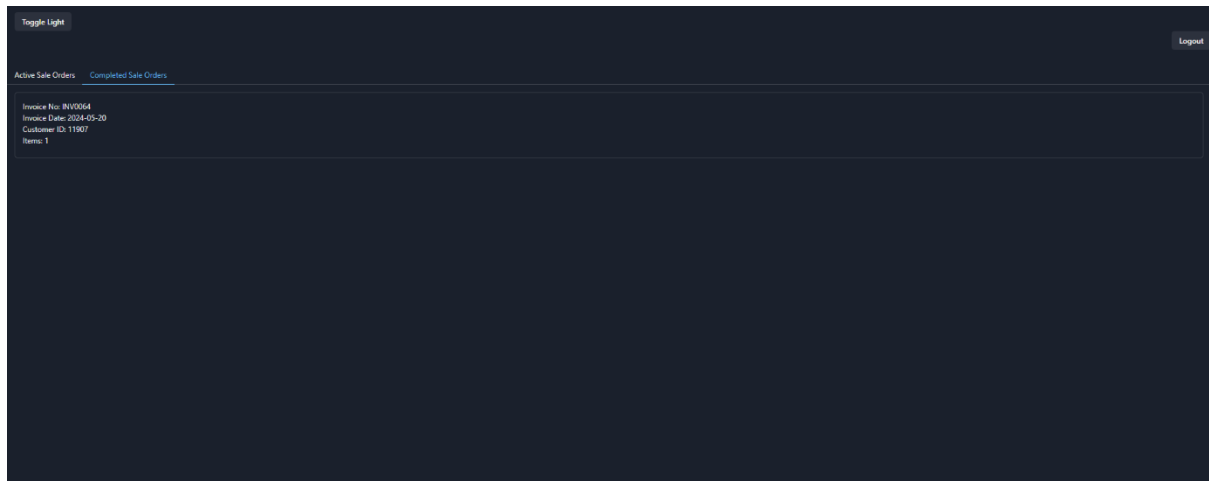
Wrong Login Credentials Message



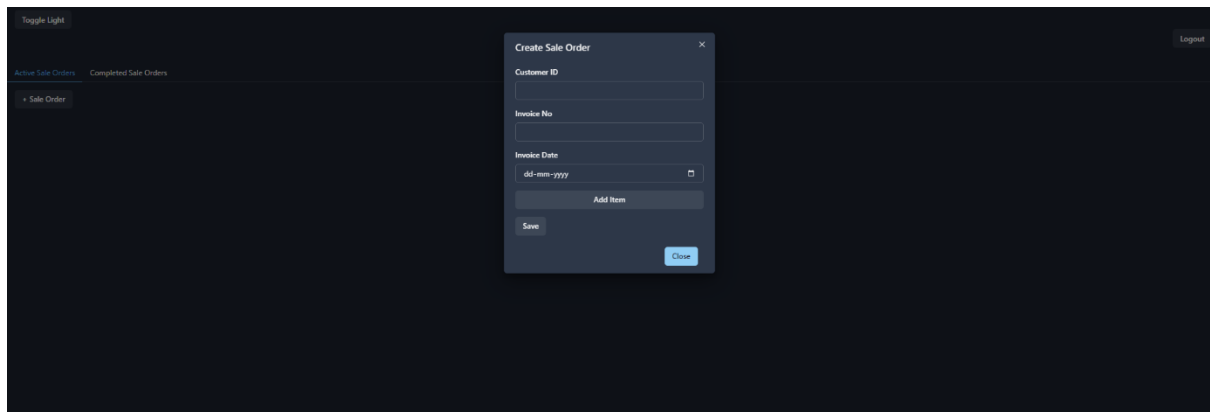
A login form in dark mode showing an error message. The card is dark gray with rounded corners on a dark blue background. The 'Username' field contains the text 'user' and the 'Password' field contains '*****'. Below the fields, the text 'Invalid username or password' is displayed in red. A light blue 'Login' button is at the bottom.

SALE ORDER MANAGEMENT SINGLE PAGE WEB APPLICATION WORKING SCREENSHOTS

Completed Sale Orders



Sale Orders Form



Active Sale Orders

