

COFFEE SHOP SALES

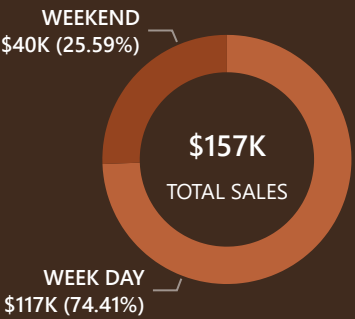
May 2023 

May 2023

	Mon	Tue	Wed	Thu	Fri	Sat	Sun
19	1	2	3	4	5	6	7
20	8	9	10	11	12	13	14
21	15	16	17	18	19	20	21
22	22	23	24	25	26	27	28
23	29	30	31				

HOVER ON THIS VISUAL TO SEE DEATILS

SALES BY WEEK DAAY / WEEKEND



SALES BY STORE LOCATION

Hell's Kitchen \$52.60k	▲ +5259793.0% +12.3k vs LM
Astoria \$52.43k	▲ +5242776.0% +13.0k vs LM
Lower Manhattan \$51.70k	▲ +5169907.0% +12.5k vs LM

TOTAL SALES

\$157K

▲ +15672676.0% | +37.8k vs LM



TOTAL ORDERS

33527

▲ +3352600.0% | +8.2k vs LM




Total quantity sold

48233

▲ +4823200.0% | +11.8k vs LM



Sales trend over the period



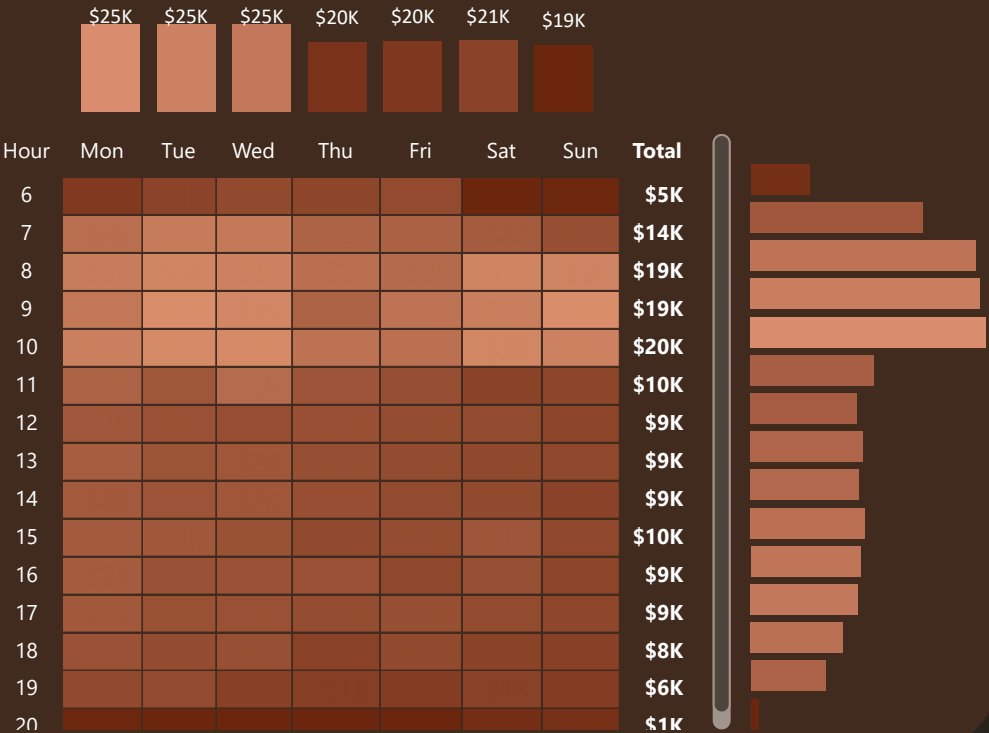
SALES BY PRODUCT CATEGORY

Coffee \$60.36k	▲ +6036185.0%
Tea \$44.54k	▲ +4453885.0%
Bakery \$18.57k	
Drinking Chocolate \$16.32k	▲ +163...
Coffee beans \$8.77k	▲ ...
Branded \$2.89k	
Loose Tea \$2.40k	
Flavours \$1.91k	
Packaged Chocolate \$0.98k	

SALES BY PRODUCT CATEGORY

Barista Espresso \$20.42k	\$20K
Brewed Chai tea \$17.43k	\$17K
Hot chocolate \$16.32k	\$16K
Gourmet brewed coffee \$15.56k	\$16K
Brewed herbal tea \$10.93k	\$11K
Brewed Black tea \$10.78k	\$11K
Premium brewed coffee \$8.74k	\$9K
Organic brewed coffee \$8.35k	\$8K
Scone \$8.31k	\$8K
Drip coffee \$7.29k	\$7K

SALES BY DAYS | HOURS



TOTAL SALES

\$698,812

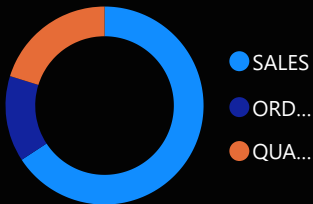
TOTAL ORDERS

149116

Total quantity sold

214470

1 January, 2023



▼ vs LM

TOTAL SALES

\$698,812

TOTAL ORDERS

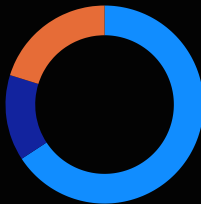
149116

Total quantity sold

214470

Fri

Hour No: 12



● SALES

● ORD...

● QUA...



vs LM