

Final Group Project

[View in Power BI](#) ↗

Last data refresh:

8/15/2023 10:27:47 PM UTC

Downloaded at:

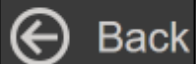
8/15/2023 10:30:37 PM UTC

Zomato Sales Analysis


Summary

Top Rating

Revenue Analysis



Back



Next

Country

☐ Select all

☐ Australia

☐ Brazil

☐ Canada

☐ India

☐ Indonesia

☐ New Zealand

☐ Phillipines

☐ Qatar

☐ Singapore

☐ South Africa

☐ Sri Lanka

☐ Turkey

☐ UAE

☐ United Kingdom

☐ United States

9542

No of Restaurants

15

Countries Count

139

City Count

Price range

All

Has Online delivery

☐ No

☐ Yes

Open Hours

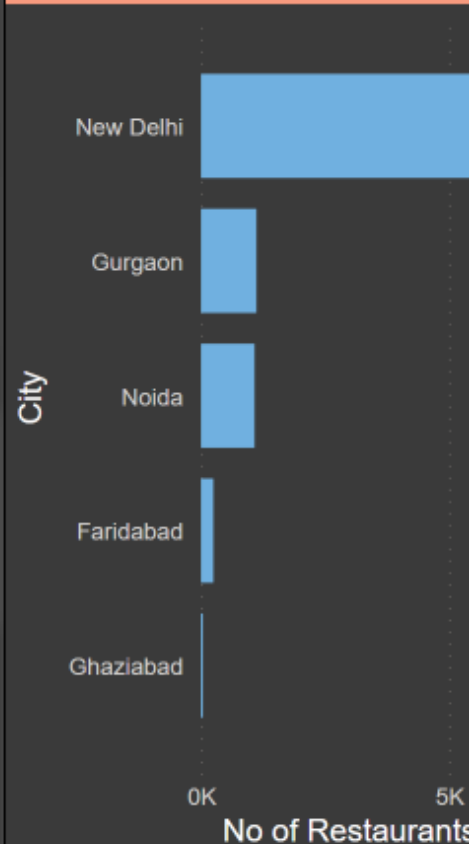
All

Has Table booking


☐ No

☐ Yes

No of Restaurants by City



Cuisines



(Blank)	Asia	NAM	SAM
Africa	Europe	Oceania	

Count of Restaurant ID	Sum of Aggregate rating	Cost of Eating	Rating
3106	9,456.90	Low Cost	Average
1201	4,408.80	Low Cost	Good
886	3,291.80	Affordable	Good
706	2,948.90	Affordable	Very Good
621	1,925.10	Affordable	Average
348	1,446.80	Low Cost	Very Good
210	978.20	Affordable	Excellent
142	326.20	Low Cost	Poor
62	292.90	Low Cost	Excellent
25	117.20	Expensive	Excellent
44	101.20	Affordable	Poor
22	93.30	Expensive	Very Good
5	19.20	Very Expensive	Good
6	18.50	Expensive	Average
4	15.40	Expensive	Good
3	14.30	Very Expensive	Excellent
2	8.40	Very Expensive	Very Good
1	3.40	Very Expensive	Average
84	0.00	Affordable	Not Rated
2064	0.00	Low Cost	Not Rated
9542	25,466.50		

Total Votes	Avg Rating	Avg Bill Amount For Two
1M	25.47K	11M
Sum of Votes	Sum of Aggregate rating	Sum of Average Cost for two

Sum of Votes by Restaurant Name				
Barbeque Nation	Toit	Farzi Cafe	Hauz K...	Joey's ...
		Truffles		
	Big Chill			
AB's - Absolute Barbecues		Chilli's	Peter Cat	

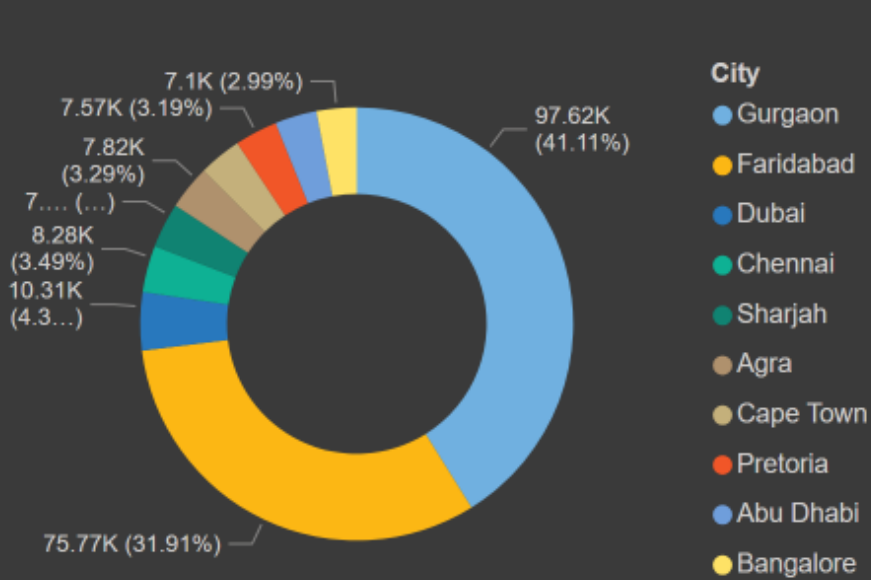


Restuarants by Continent



Restaurant Name	Revenue	Cuisines
I Am	78.44	Western, Fusion, Fast Food
Sofra Istanbul	931.04	Turkish, Arabian, Middle Eastern
Cho Gao - Crowne Plaza Abu Dhabi	860.69	Thai, Japanese, Chinese, Indonesian, Vietnamese
Chai Point	233.10	Tea, Fast Food
Urbanologi	277.14	Tapas
Active Sushi	172.75	Sushi
Shree Bikaner Misthan Bhandar	160.21	Street Food, South Indian, Mithai
Shree Bikaner Misthan Bhandar	888.41	Street Food, Mithai
Delhicacy	652.89	Street Food, Fast Food, North Indian
Hungry Head	74.76	Street Food, Fast Food
Purani Dilli Da Swad	551.12	Street Food, Fast Food
23 On Hazelwood	394.63	Street Food, Continental, Burger, Grill
Ashoka Snacks Corner	375.36	Street Food, Chinese, North Indian
Capital Craft Beer Academy	71.53	Street Food, Burger, American, Finger Food, German
Brijwasi Chat Bhandar	155.65	Street Food
Total	322,966.75	

Revenue by City



322.97K

Revenue

Revenue by Restaurant Name

