




Total Employee's

882



Attrition Count

150




Attrition Rate

0.17



Active employees

732



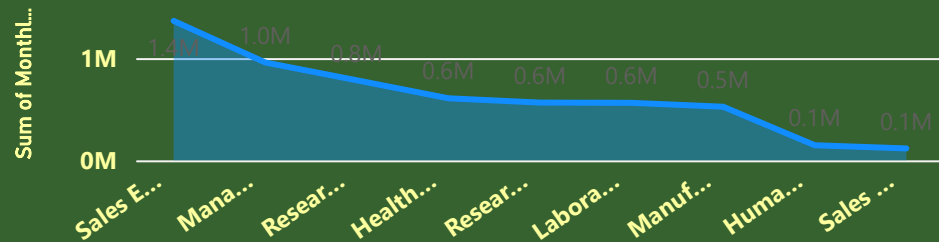
Average Age

37

Female

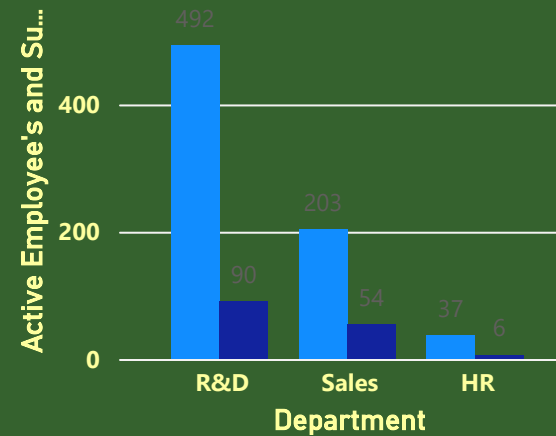
Male

Sum of Monthly Income by Job Role

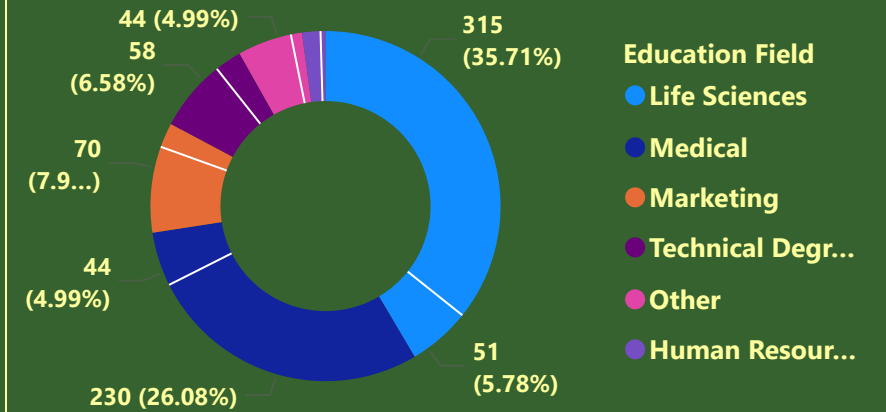


Active Employee's and Sum of Attrition Count by Department

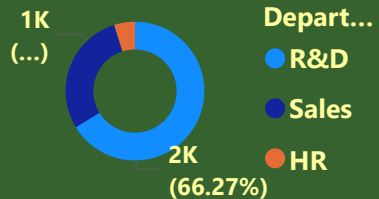
Active Employee's Sum of Attrition C...



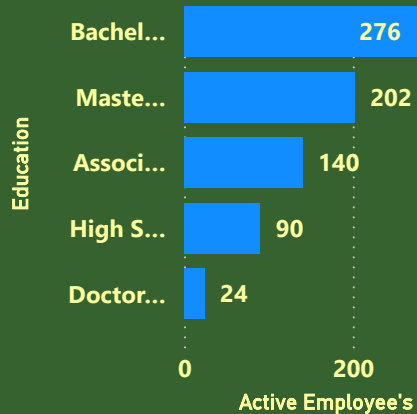
Active Employee's and Sum of Attrition Count by Education Field



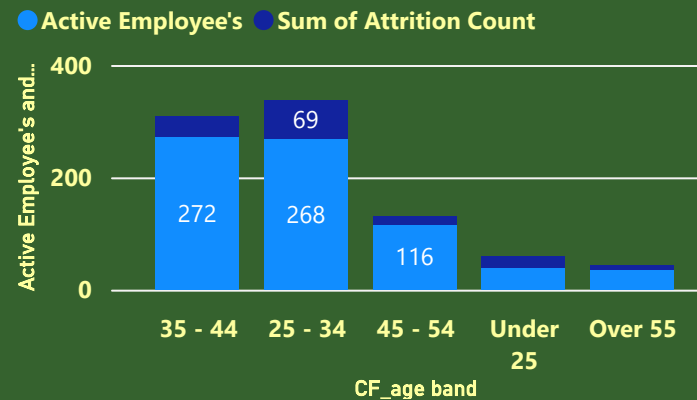
Sum of Performance Rating by Department



Active Employee's by Education



Active Employee's and Sum of Attrition Count by CF_age band



Job Role	1	2	3	4	Total
Sales Representative	4	7	10	7	28
Sales Executive	30	30	38	59	157
Research Scientist	23	23	43	59	148
Research Director	7	8	18	13	46
Manufacturing Director	8	18	22	19	67
Manager	10	9	14	19	52
Laboratory Technician	23	24	37	44	128
Human Resources	4	11	7	8	30
Healthcare Representative	16	10	25	25	76
Total	125	140	214	253	732