

Credit Card Transaction Report

Revenue

55M

Transaction_cnt

656K

Transaction_amt

45M

Interest Earned

7.84...

Card_Category Sum of Revenue Sum of Total_Trans_Amt Sum of Interest_Earned

Blue	46139398	36957875	64,95,887.74
Silver	5586332	4586746	8,12,081.28
Gold	2454072	2024078	3,73,784.16
Platinum	1135608	953314	1,61,629.05
Total	55315410	44522013	78,43,382.23

Q4

796.68M

Q3

734.04M

Q2

715.38M

Q1

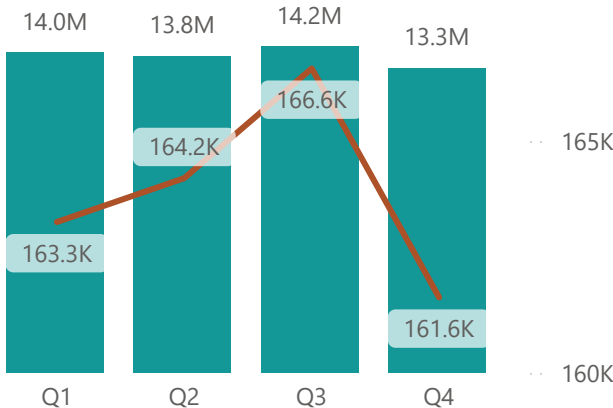
710.63M

Week_Start_Date

All

Revenue and Total_Trans_Count

Sum of Revenue Sum of Total_Trans_Ct



F

739.07M

M

738.93M

Med

739.67M

Low

739.10M

High

738.20M

Silver

740.41M

Blue

738.99M

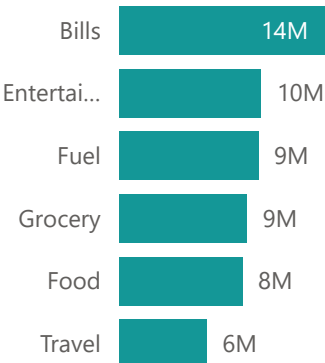
Gold

738.42M

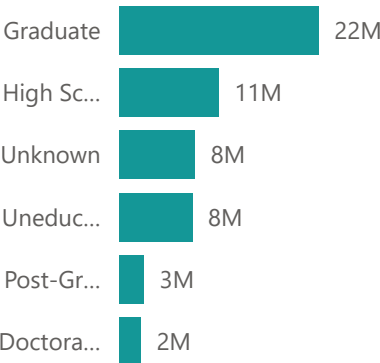
Platin...

729.88M

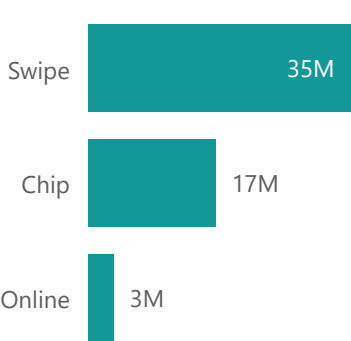
Revenue by Exp_Type



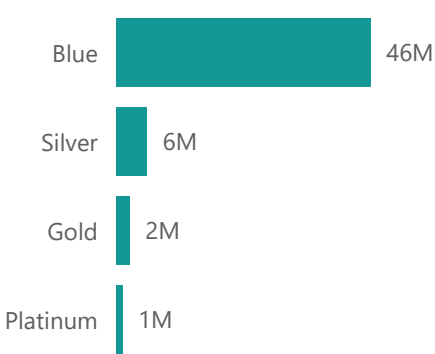
Revenue by Edu_Type



Revenue by chip_Type



Revenue by card_Type



Revenue by Customer_job

