



Release Notes on **Reports Auto Mail**

DOCUMENT CLASSIFICATION	External
DOCUMENT REF	FX1-REL
VERSION	1.0
DATED	16 December 2022
DOCUMENT AUTHOR	Jeetender Kumar Sharma



TABLE OF CONTENTS

Contents

INTRODUCTION	4
ABOUT THE RELEASE	4
COMPATIBLE PRODUCTS	4
UPGRADES	4
NEW FEATURES AND ENHANCEMENTS / ERROR RESOLVED.....	4
DELIVERABLE (INCLUDING DEPENDENCY)	7
DEPLOYMENT STEPS.....	7
PRE-REQUISITES (IF ANY)	8
KNOWN BUGS AND LIMITATION	8
GENERAL NOTE	8
FUNCTIONALITY GAPS	8



COPYRIGHT © 2012

IDS believes that the information contained in the documentation is correct and reserves the right to revise the same, make changes in it and the software without having to notify any person about the changes. **Copyright © 2010 IDS Softwares Pvt Ltd. All Rights Reserved. Registration No. SW- 2495/2005**

Trademarks

All company, brand and product names are referenced for identification purposes only and may be trademarks or registered trademarks that are the sole property of their respective owners.

DISCLAIMER

IDS Softwares Private Limited, having its registered office at 490, R T Nagar Main Road, R T Nagar, Bangalore – 560 032, Karnataka, India, reserves the right to make changes to this software product manual described herein without notice. IDS Softwares, has made all reasonable efforts to ensure that the information in this manual is accurate and complete. However, IDS Softwares shall not be liable for any technical or editorial errors or omissions made herein or for incidental, special, or consequential damage of whatsoever nature resulting from the furnishing of this manual, or operation and performance of the product in connection with this manual.



INTRODUCTION

Reports auto mail for Departure report In CSV format file, after execute day end process.

ABOUT THE RELEASE

Case #	
Generalized/Customized	Generalized
Client Code	
Type of Case (Requirement/Bug)	New Requirement
Release Description	Reports Auto Mail
Program IDs & version # (Program Name)	
Release Date	16-12-2022
Prepared by	Ranjith
Reviewed by	Poornima Nair

COMPATIBLE PRODUCTS

Operating System	Windows 10
SQL Server Version	SQL 2019
Report Engines (wherever applicable)	
Browser	Google Chrome

UPGRADES

Not Applicable

NEW FEATURES AND ENHANCEMENTS / ERROR RESOLVED

In this release, departure report by guest will be sent after execute day end process in fx

Steps to be followed

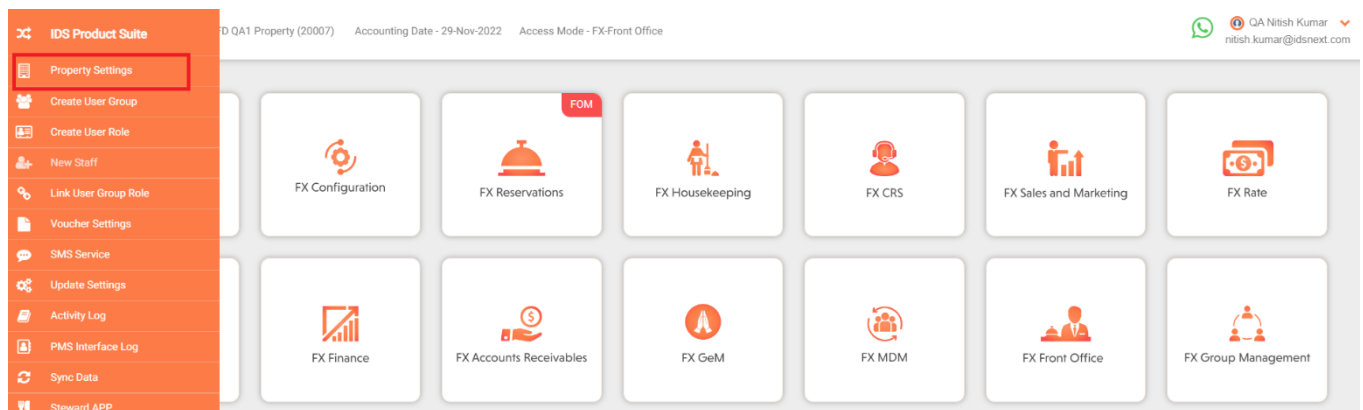
Enable Auto report under property setting Interface list.

- In Database level, auto report should be enabled in **propertyspecificdata** table and also report list, receiver mail ID list and mail type should be configured in same table.
- CLient need to share this details .This currently no UI Is available.Development team will configure and give this details.

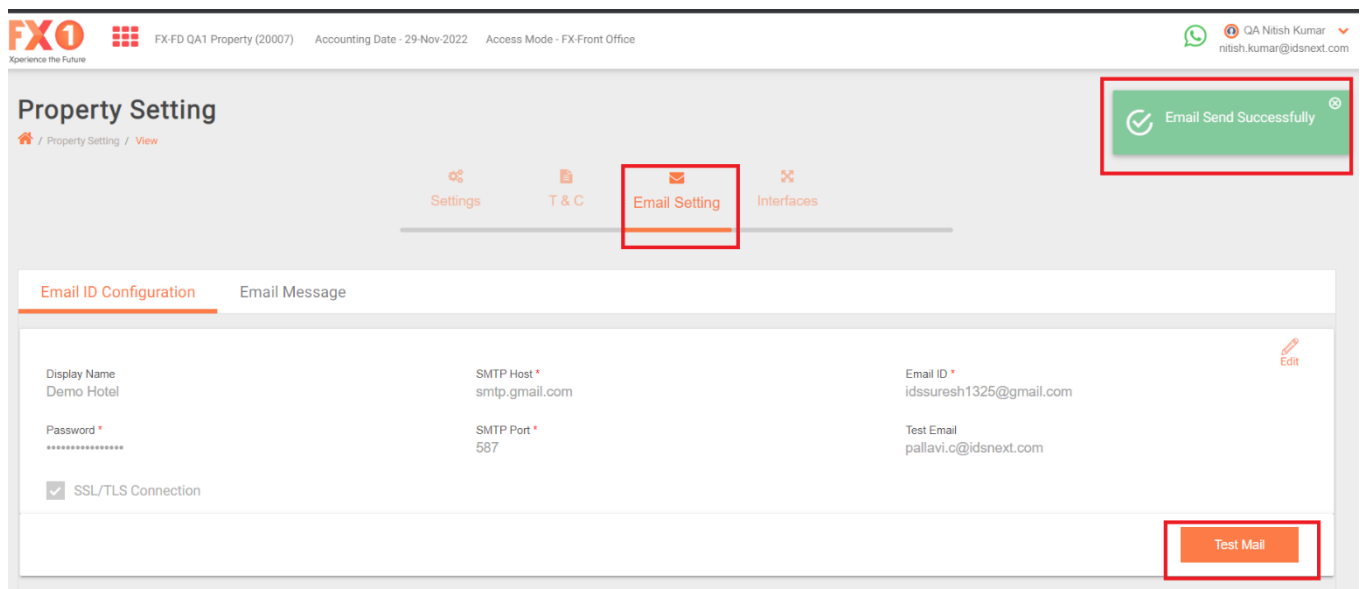


39	120	20007	InterfaceReservationFailureMailAlert	TRUE		Values
40	121	30002	InterfaceReservationFailureMailTo	nare.suresh@idsnext.com,poornima.nair@idsnext.com		
41	122	20007	AutoReport	Enabled	Values - Disable / Enable	
42	123	20007	Report List	GuestStatusReport	Reports	
43	124	20007	Receiver Mail ID List	poornima.nair@idsnext.com,ranjith.kumar@idsnext.com	List Emailid	Values
44	125	20007	MailType	CSV	PDF,XLS	Values
45	126	20007	ExpresscheckinUserList		List of Users (For those Express Check-in	Only fo
46	127	20007	CRSBookingTransfer	Disable	Allow CRS Booking Transfer	Values
47	128	20007	EnableAutoReindexing	false	EnableAutoReindexing	Values
48	129	20007	FNBridgeErrorNotificationMailId		FNBridgeErrorNotificationMailId	

- Log in to FX web and click on Property settings

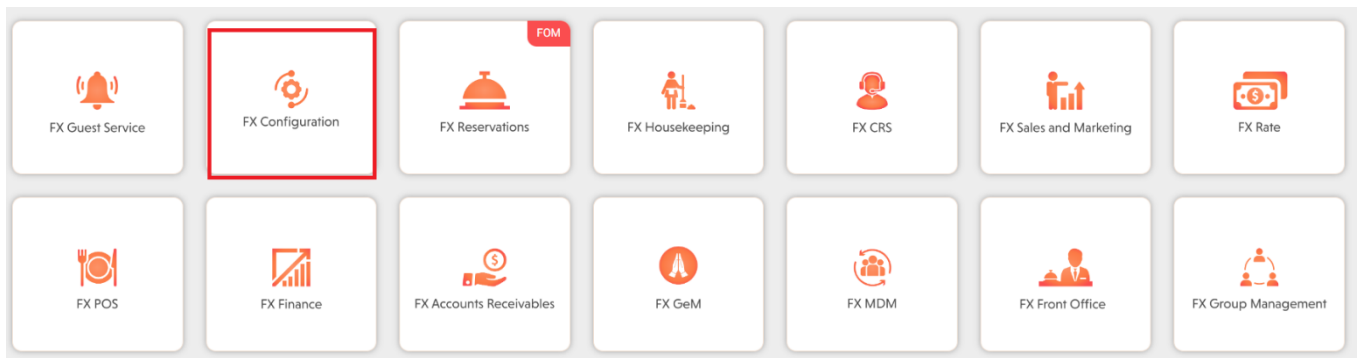


- Click on Email setting and test mail should be work and after click on test mail button green popup should be displayed with content of Email send successfully.

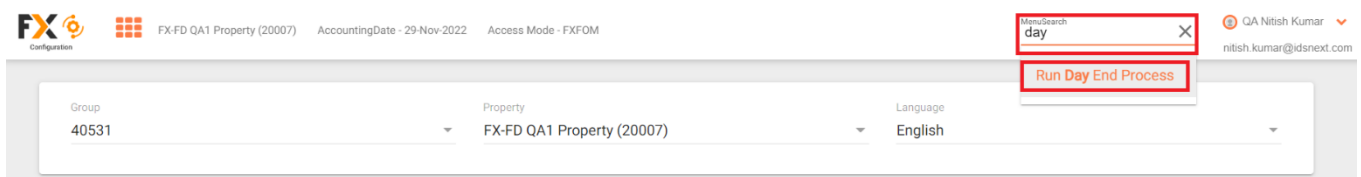


- Go to Dashboard and click on FX configuration module.

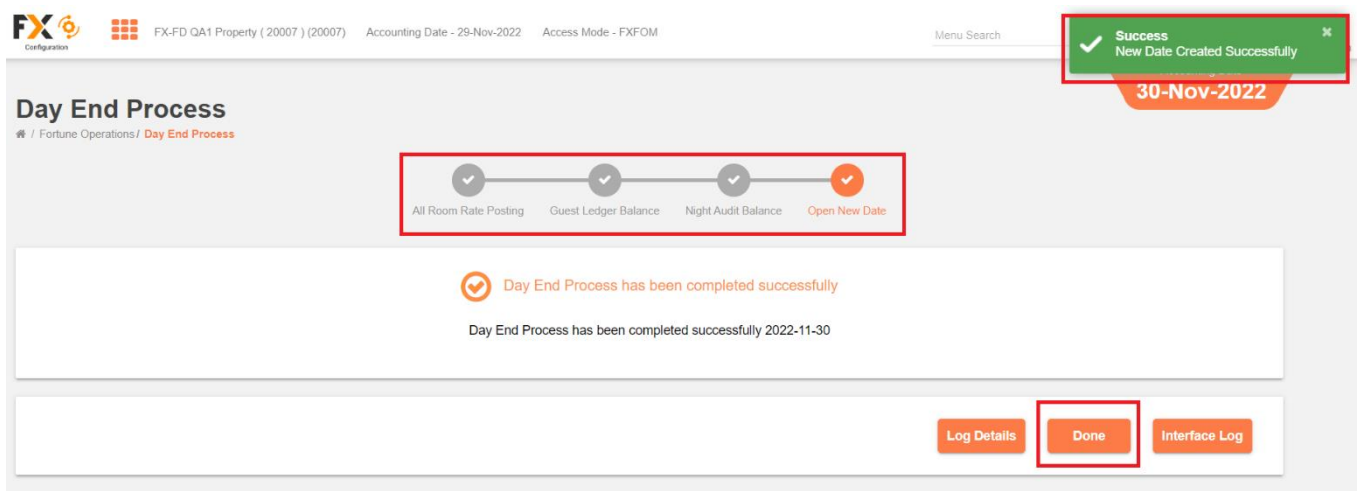




- Search for a Run Day end process In menu search and click on Run day end process option.



- Open new date



- once new accounting date opened, mail automatically will be send to respective mail I'D along with the departure report by guest and double clicking on guest status report.csv you can open the file and able to see relative data for the report. The report shows the data of accounting date-1.



Search Current Mailbox | Current Mailbox | Focused | Other | By Date | Today

Demo Hotel
Guest Status Report 13:50
CAUTION: This email

Demo Hotel
Guest Status Report 13:48
CAUTION: This email

Demo Hotel
Guest Status Report 13:42
CAUTION: This email

Demo Hotel
Guest Status Report 13:41
CAUTION: This email

Demo Hotel
Guest Status Report 13:37
CAUTION: This email

Reply | Reply All | Forward | IM
Wed 14-12-2022 12:39
Demo Hotel <idssuresh1325@gmail.com>
Guest Status Report

To: Poornima Nair; Ranjith Kumar N; Kalingiri Naresh Kumar; Poornima Nair; Ranjith Kumar N; Salmankhan MN
Cc: Pallavi C

Guest Status Report.csv
1 KB

CAUTION: This email has originated outside of IDS Next . Do not click links or open attachments unless you recognize the sender and know the contents are safe.

Guest Status Report Attachment

- once you opened the CSV file, you can able to see departure by guest report data with content of property name, user name, From and To date, day end executed date and time and with column of property code, guest name, Email, arrival date, departure date, Room, mobile No, Confirmation number, city, state, market segment code, market segment company, Room type, group name, company name, status along with respective Data for column.

Property Code	Guest Name	Email	Arrival Date	Departure Date	Room#	MobileNo	ConfirmationNurCity	State	Market Segment	Market Segment	Room Type	Group Name	Company Name	Status
20007	Mr Ankit kum M	ankitmi468@gmail.com	25-11-2022	30-11-2022	AY5	+93 323432	795 dgcvhadj	Western District	22MS001	Family	Ayesha123		Ayesha	Check
20007	Mr Ranjith	ran@gmail.com	30-11-2022	30-11-2022	AY7	48484	823 mms	Manu'a District	22MS001	Family	Ayesha123		Ayesha	Check

Filter - From Date : 30-Nov-2022 - To Date : 30-Nov-2022

DELIVERABLE (INCLUDING DEPENDENCY)

DEPLOYMENT STEPS

Not Applicable



PRE-REQUISITES (IF ANY)

Not Applicable

KNOWN BUGS AND LIMITATION

GENERAL NOTE

- Test Environment : Staging
- Test URL : <https://fx1staging.idsnext.live>

Credentials

Username	tsc7582@idsnext.com
Password	Ids@1001

FUNCTIONALITY GAPS

Not Applicable

