

blinkit

India's Last Minute App

FILTER PANEL

Outlet Location...

All

Outlet Size

All

Item Type

All

\$1.20M

TOTAL SALES

\$141

AVERAGE SALES

8523

NO. OF ITEMS

3.9

AVERAGE RATINGS

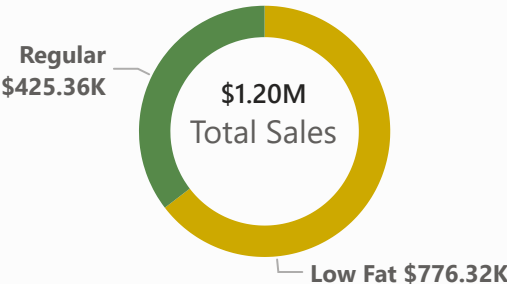
Total Sales

Average Sales

No of Items

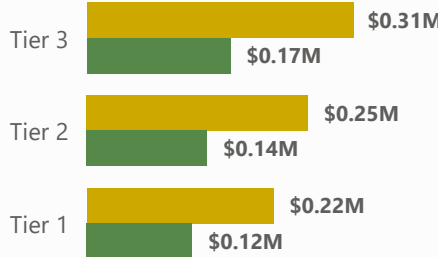
Average Rating

FAT CONTENT



FAT CONTENT BY OUTLET

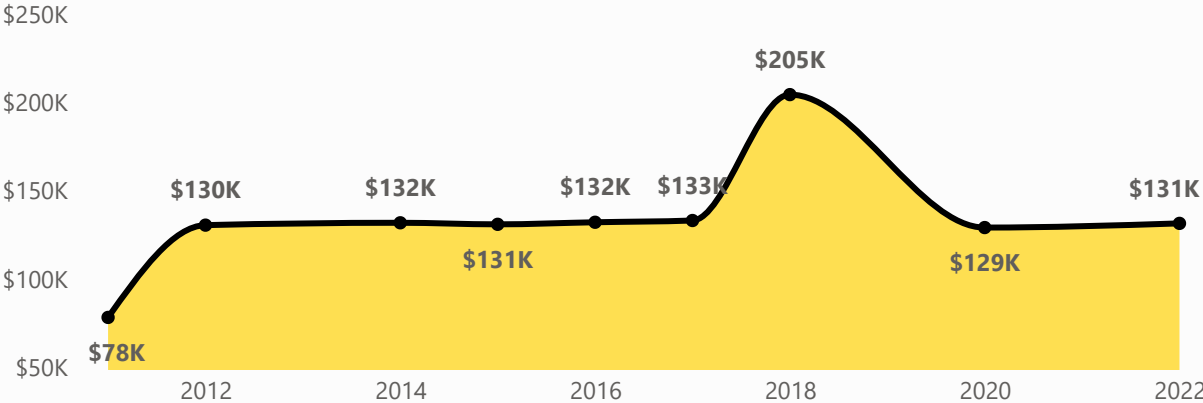
Low Fat Regular



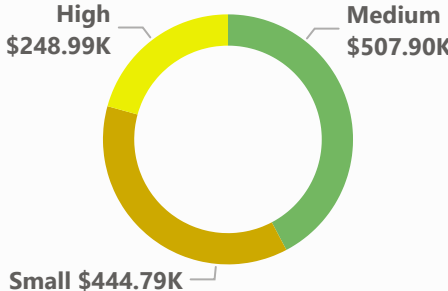
ITEM TYPE



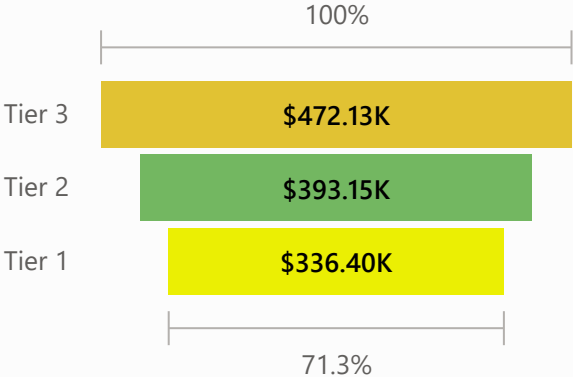
OUTLET ESTABLISHMENT



SALES BY OUTLET SIZE



SALES BY OUTLET LOCATION



OUTLET TYPE

Outlet Type	Total Sales	No of Items	Average Sales	Average Rating	Item Visibility
Supermarket Type1	\$787.55K	5577	\$141	3.92	0.06
Grocery Store	\$151.94K	1083	\$140	3.93	0.10
Supermarket Type2	\$131.48K	928	\$142	3.93	0.06
Supermarket Type3	\$130.71K	935	\$140	3.91	0.06