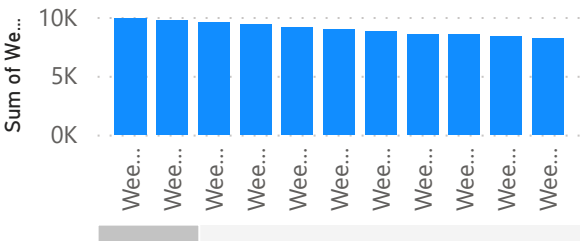
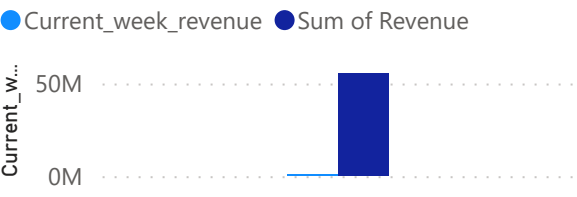


Sum of Week_num2 by Week_Num

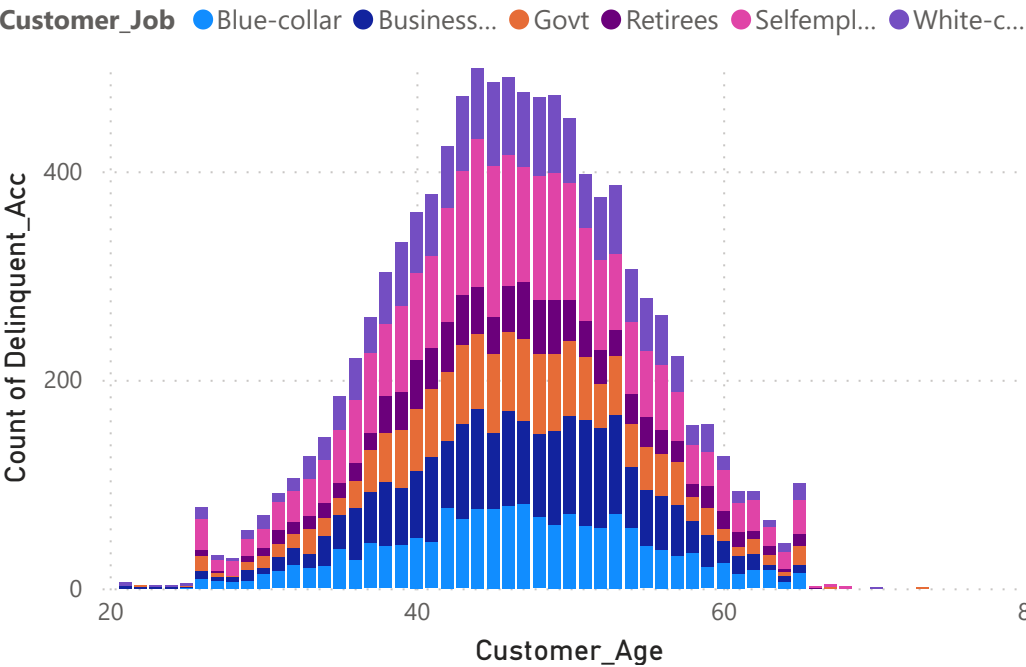


Current_week_revenue and Sum of Revenue



Week_num2	previous_week_revenue	Current_week_revenue	wow_revenue
1		10,35,629.32	
2	10,35,629.32	10,53,088.81	0.02
3	10,53,088.81	11,48,249.80	0.09
4	11,48,249.80	10,71,919.27	-0.07
5	10,71,919.27	10,64,577.97	-0.01
6	10,64,577.97	11,21,745.13	0.05
7	11,21,745.13	10,99,909.39	-0.02
8	10,99,909.39	10,71,542.29	-0.03
9	10,71,542.29	10,93,501.86	0.02
10	10,93,501.86	9,87,820.46	-0.10
11	9,87,820.46	11,31,280.79	0.15
12	11,31,280.79	11,06,532.92	-0.02
13	11,06,532.92	9,78,564.76	-0.12
14	9,78,564.76	10,03,843.69	0.03
15	10,03,843.69	10,56,484.86	0.05
16	10,56,484.86	10,82,608.69	0.02
17	10,82,608.69	9,78,441.30	-0.10
18	9,78,441.30	10,63,740.83	0.09
19	10,63,740.83	10,44,817.36	-0.02
20	10,44,817.36	10,35,860.99	-0.01
21	10,35,860.99	11,47,869.75	0.11
22	11,47,869.75	10,18,518.29	-0.11
23	10,18,518.29	10,70,439.10	0.05
Total	10,70,439.10	9,33,134.43	-0.13

Count of Delinquent_Acc by Customer_Age and Customer_Job



Credit Card Transaction report

Revenue

55.3M

Interest

7.84M

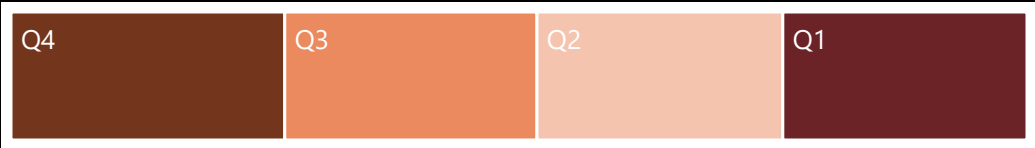
T. Amount

45M

T. Count

656K

Card_Category	Sum of Revenue	Sum of Total_Trans_Amt	Sum of Interest_Earned
Blue	4,61,39,397.74	36957875	64,95,887.74
Gold	24,54,072.16	2024078	3,73,784.16
Platinum	11,35,608.05	953314	1,61,629.05
Silver	55,86,332.28	4586746	8,12,081.28
Total	5,53,15,410.23	44522013	78,43,382.23



Week_Start_Date

All

F

M

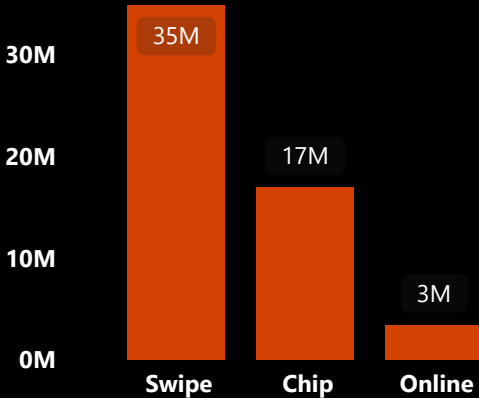
Silver

Blue

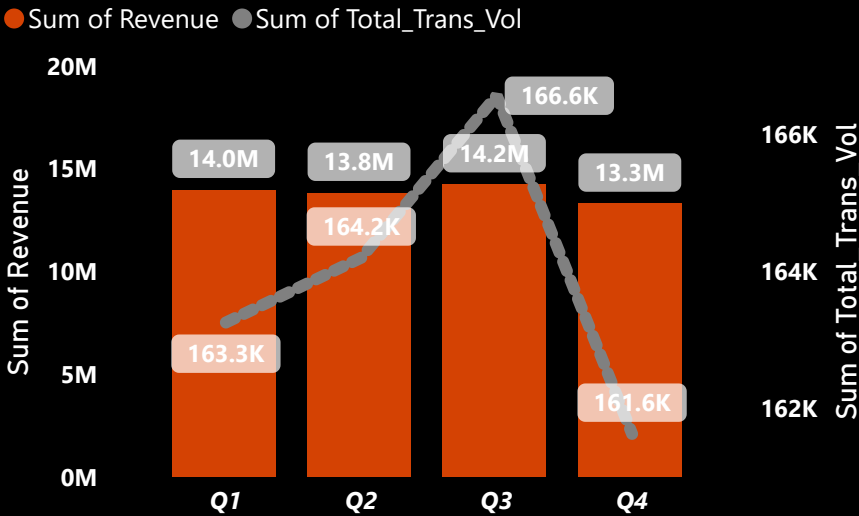
Gold

Platinum

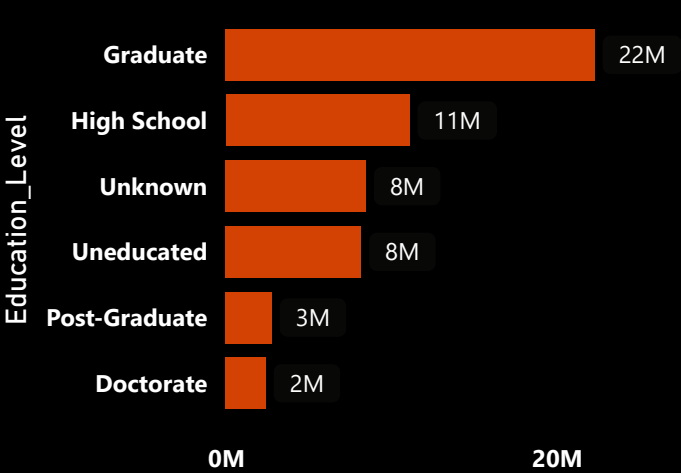
Sum of Revenue by Use_Chip



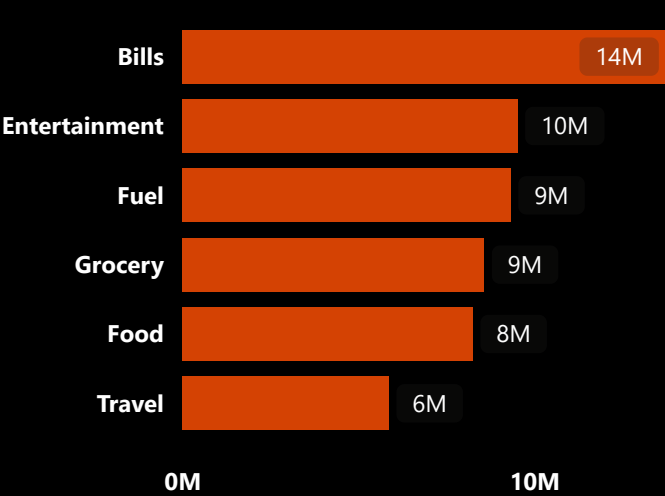
Sum of Revenue and Sum of Total_Trans_Vol by Qtr



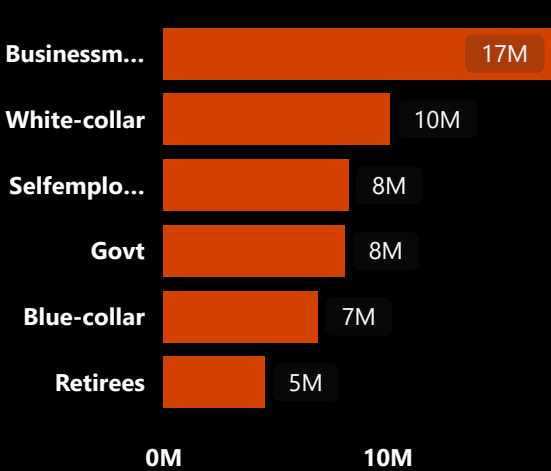
Sum of Revenue by Education_Level



Sum of Revenue by Exp_Type



Sum of Revenue by Customer_Job



Sum of Revenue by Card_Category

