

Cucumber Report

21-Oct-2022, 12:41:10 PM

Start : Oct 21, 12:39:53.307 PM

End : Oct 21, 12:41:08.021 PM

Duration : 1 m 14.714 s

Features

PASSED - 1

FAILED - 1

SKIPPED - 0

Scenarios

PASSED - 4

FAILED - 2

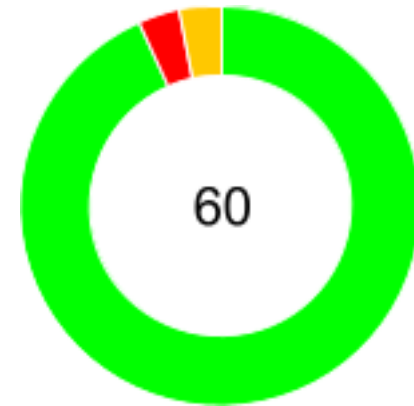
SKIPPED - 0

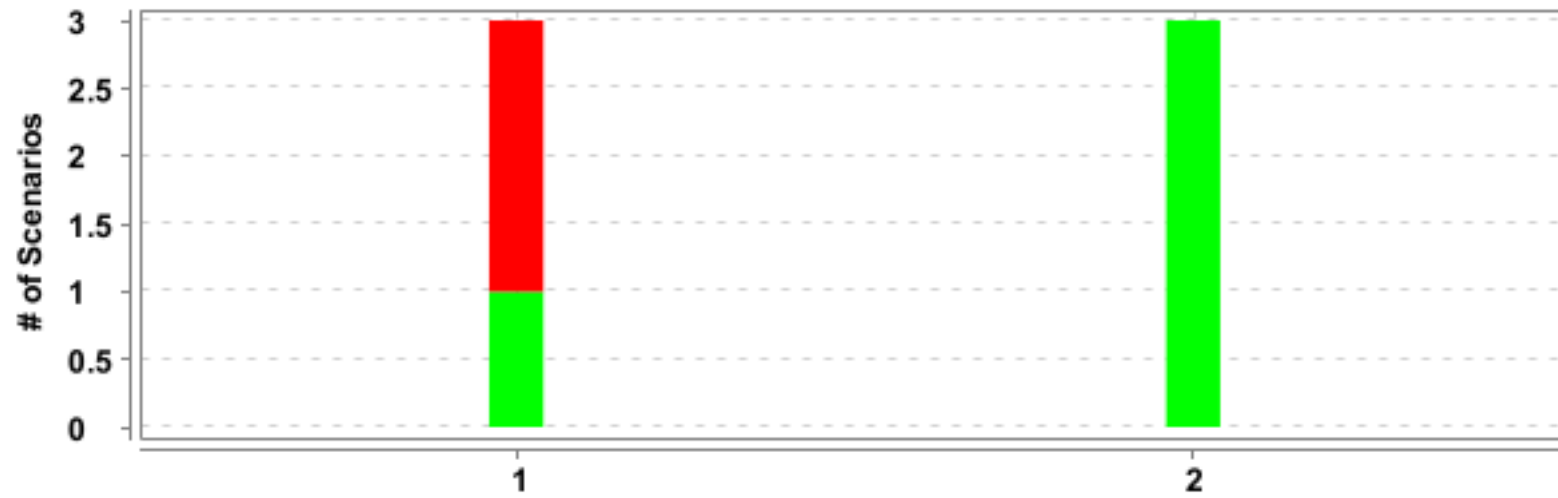
Steps

PASSED - 56

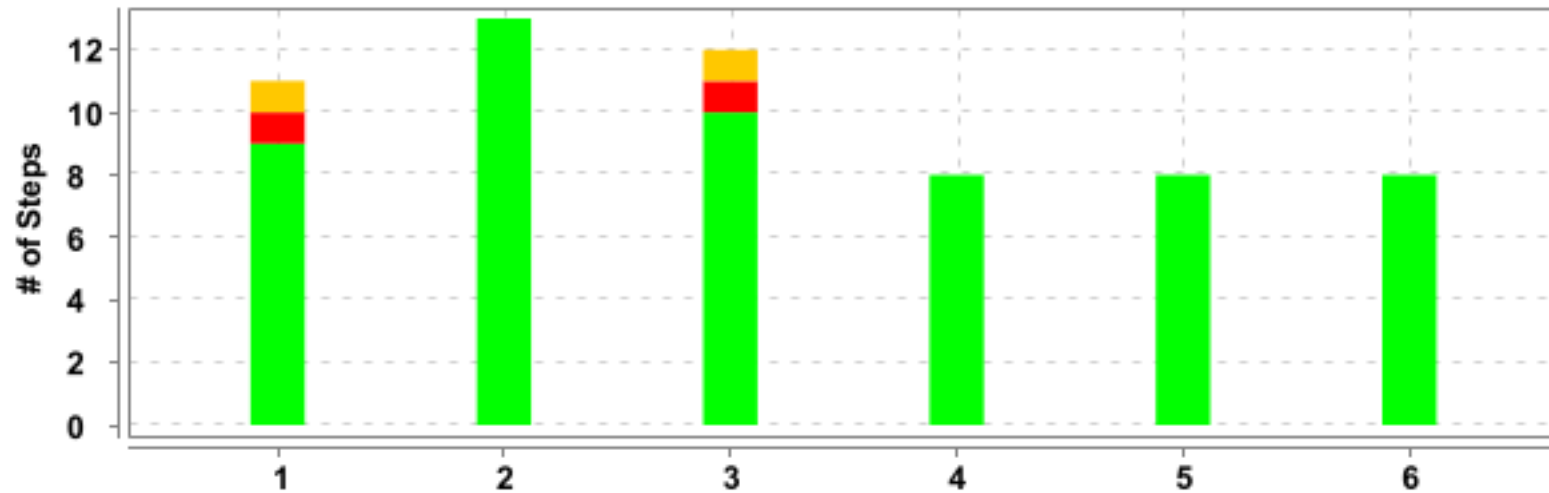
FAILED - 2

SKIPPED - 2




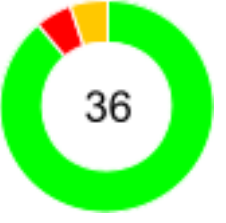


#	Feature Name	T	P	F	S	Duration
1	Customers	3	1	2	0	1 m 14.714 s
2	Login nopCommerce Application	3	3	0	0	47.268 s

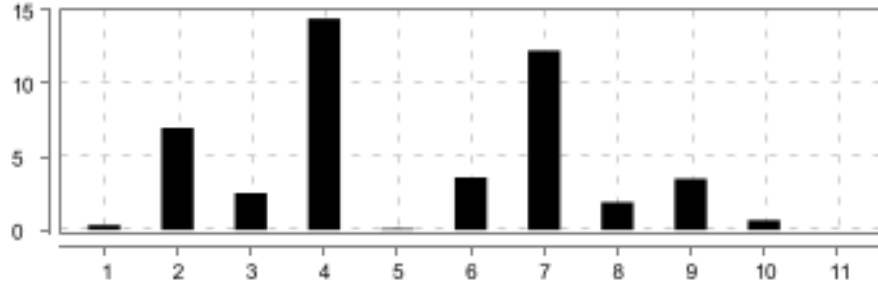
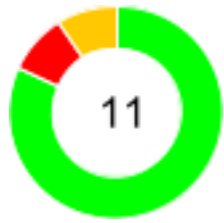


#	Feature Name	Scenario Name	T	P	F	S	Duration
1	<u>Customers</u>	<u>Search Customer by EmailId</u>	11	9	1	1	56.485 s
2	<u>Customers</u>	<u>Add new Customer</u>	13	13	0	0	1 m 14.655 s
3	<u>Customers</u>	<u>Search Customer by Name</u>	12	10	1	1	54.523 s
4	<u>Login nopCommerce Application</u>	<u>Successful Login with Valid Credentials</u>	8	8	0	0	47.206 s
5	<u>Login nopCommerce Application</u>	<u>Data Driven Login</u>	8	8	0	0	47.087 s
6	<u>Login nopCommerce Application</u>	<u>Data Driven Login</u>	8	8	0	0	47.248 s

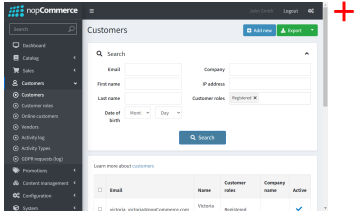
(F)- Customers

FAILED	DURATION - 1 m 14.714 s	Scenarios		Steps	
/ 12:39:53.307 PM // 12:41:08.021 PM /		Total - 3	3	Total - 36	36
		Pass - 1		Pass - 32	
		Fail - 2		Fail - 2	
		Skip - 0		Skip - 2	

(S)- Search Customer by Emailld

FAILED		DURATION - 56.485 s			Steps	
/ 12:39:53.320 PM // 12:40:49.805 PM /		Total - 11	Pass - 9			
Customers		Fail - 1	Skip - 1			
@Regression						

#	Step / Hook Details	Status	Duration
1	Given - Given User Launch the Chrome browser	PASSED	0.344 s
2	When - When User opens URL "https://admin-demo.nopcommerce.com/login"	PASSED	6.967 s
3	And - And User enters Email as "admin@yourstore.com" and Password as "admin"	PASSED	2.506 s
4	And - And Click on Login	PASSED	14.419 s
5	Then - Then User can view Dashboard	PASSED	0.082 s
6	When - When User click on customer menu	PASSED	3.586 s
7	And - And Click on customer menu Items	PASSED	12.237 s
8	And - And Enter customer Email	PASSED	1.888 s
9	When - When Click on Search button	PASSED	3.491 s
10	Then - Then User Should found Email in the Search table	FAILED	0.680 s
	java.lang.AssertionError: expected [false] but found [true] at org.testng.Assert.fail(Assert.java:96) at org.testng.Assert.failNotEquals(Assert.java:776) at org.testng.Assert.assertEqualsImpl(Assert.java:137) at org.testng.Assert.assertEquals(Assert.java:118) at org.testng.Assert.assertEquals(Assert.java:568)		

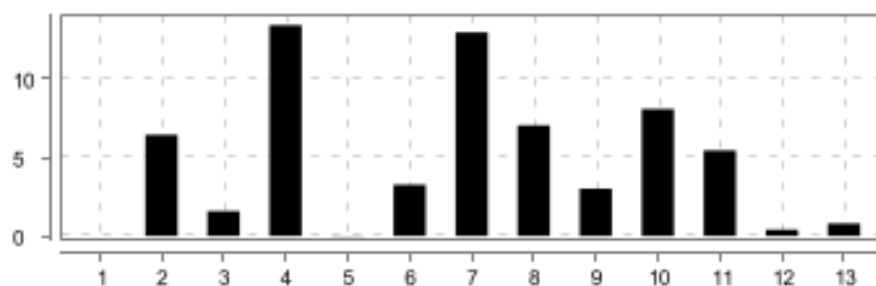
#	Step / Hook Details	Status	Duration
	at org.testng.Assert.assertEquals(Assert.java:578) at stepDefinition.Steps.user_should_found_email_in_the_search_table(Steps.java:234) at ?.User Should found Email in the Search table(file:///D:/Drishyam%20(2015)%20%5BBluRay%5D%20%5B1080p%5D%20%5BYTS.AM%5D/new%20eclipse/nopCommerceV003_Cucumber/./Features/Customers.feature:26) * Not displayable characters are replaced by '?'.		
11	And - And Close/Quit the browser	SKIPPED	0.001 s
	AFTER - stepDefinition.Steps.teardown(io.cucumber.java.Scenario)	PASSED	0.336 s
	Search_Customer_by_EmailId		
			

(S)- Add new Customer**PASSED** DURATION - 1 m 14.655 s

/ 12:39:53.366 PM // 12:41:08.021 PM /

Customers

@Sanity



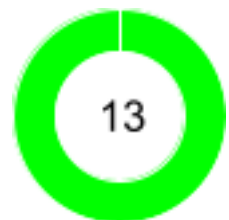
Steps

Total - 13

Pass - 13

Fail - 0

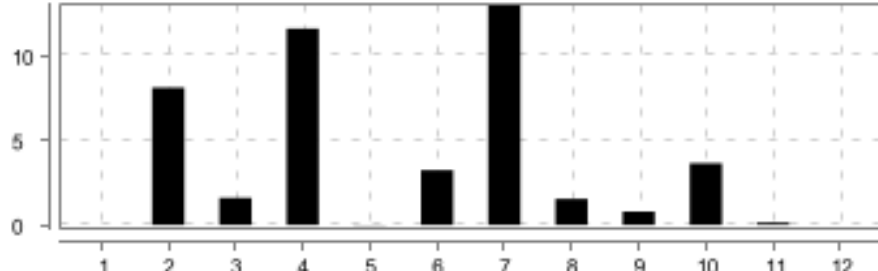
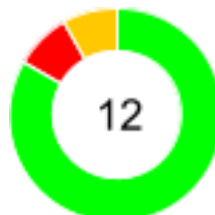
Skip - 0



#	Step / Hook Details	Status	Duration
1	Given - Given User Launch the Chrome browser	PASSED	0.003 s
2	When - When User opens URL "https://admin-demo.nopcommerce.com/login"	PASSED	6.432 s
3	And - And User enters Email as "admin@yourstore.com" and Password as "admin"	PASSED	1.579 s
4	And - And Click on Login	PASSED	13.423 s
5	Then - Then User can view Dashboard	PASSED	0.017 s
6	When - When User click on customer menu	PASSED	3.260 s
7	And - And Click on customer menu Items	PASSED	12.954 s
8	And - And Click on Add new button	PASSED	7.033 s
9	Then - Then User can view Add new Customer Page	PASSED	3.009 s

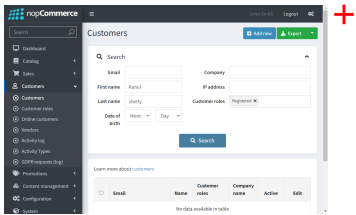
#	Step / Hook Details	Status	Duration
10	When - When User enter customer info	PASSED	8.074 s
11	And - And Click on save button	PASSED	5.440 s
12	Then - Then User can view confirmation message "The new customer has been added successfully."	PASSED	0.401 s
13	And - And Close/Quit the browser	PASSED	0.793 s

(S)- Search Customer by Name



<div>FAILED</div> <div>DURATION - 54.523 s</div>			<div>Steps</div> <div>Total - 12</div> <div>Pass - 10</div> <div>Fail - 1</div> <div>Skip - 1</div>	
/ 12:39:53.387 PM // 12:40:47.910 PM /				
Customers				
@Regression				

#	Step / Hook Details	Status	Duration
1	Given - Given User Launch the Chrome browser	PASSED	0.005 s
2	When - When User opens URL "https://admin-demo.nopcommerce.com/login"	PASSED	8.127 s
3	And - And User enters Email as "admin@yourstore.com" and Password as "admin"	PASSED	1.608 s
4	And - And Click on Login	PASSED	11.618 s
5	Then - Then User can view Dashboard	PASSED	0.021 s
6	When - When User click on customer menu	PASSED	3.248 s
7	And - And Click on customer menu Items	PASSED	12.971 s
8	And - And Enter Customer FirstName	PASSED	1.545 s
9	And - And Enter Customer LastName	PASSED	0.786 s
10	When - When Click on Search button	PASSED	3.639 s
11	Then - Then User Should found Name in the Search table	FAILED	0.142 s

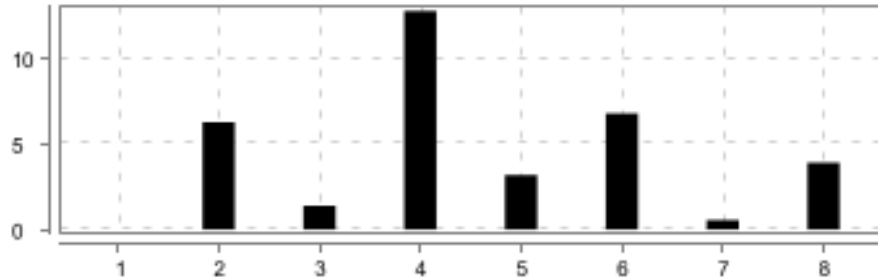

org.openqa.selenium.NoSuchElementException: no such element: Unable to locate element: {"method":"xpath","selector":"//table[@id='customers-grid']/tbody/tr[1]/td[3]"} (Session info: chrome=106.0.5249.119) For documentation on this error, please visit: https://www.seleniumhq.org/exceptions/no_such_element.html Build info: version: '3.141.59', revision: 'e82be7d358', time: '2018-11-14T08:17:03' System info: host: 'LAPTOP-7DJ18U3D', ip: '192.168.1.41', os.name: 'Windows 10', os.arch: 'amd64', os.version: '10.0', java.version: '11.0.7' Driver info: org.openqa.selenium.chrome.ChromeDriver Capabilities {acceptInsecureCerts: false, browserName: chrome, browserVersion: 106.0.5249.119, chrome: {chromedriverVersion: 106.0.5249.61 (511755355844..., userDataDir: C:\Users\GURUPR~1\AppData\Local\..., goog:chromeOptions: {debuggerAddress: localhost:50026}, javascriptEnabled: true, networkConnectionEnabled: false, pageLoadStrategy: normal, platform: WINDOWS, platformName: WINDOWS, proxy: Proxy(), setWindowRect: true, strictFileInteractability: false, timeouts: {implicit: 0, pageLoad: 300000, script: 30000}, unhandledPromptBehavior: dismiss and notify, webauthn:extension:credBlob: true, webauthn:extension:largeBlob: true, webauthn:virtualAuthenticators: true} Session ID:

#	Step / Hook Details	Status	Duration
	<p>cf3b65c67675b215da78e76434ac8e06 *** Element info: {Using=xpath, value=//table[@id='customers-grid']/tbody/tr[1]/td[3]}</p> <p>at java.base/jdk.internal.reflect.NativeConstructorAccessorImpl.newInstance0(Native Method)</p> <p>at java.base/jdk.internal.reflect.NativeConstructorAccessorImpl.newInstance(NativeConstructorAccessorImpl.java:62)</p> <p>at java.base/jdk.internal.reflect.DelegatingConstructorAccessorImpl.newInstance(DelegatingConstructorAccessorImpl.java:45)</p> <p>at java.base/java.lang.reflect.Constructor.newInstance(Constructor.java:490)</p> <p>at org.openqa.selenium.remote.http.W3CHttpResponseCodec.createException(W3CHttpResponseCodec.java:187)</p> <p>at org.openqa.selenium.remote.http.W3CHttpResponseCodec.decode(W3CHttpResponseCodec.java:122)</p> <p>at org.openqa.selenium.remote.http.W3CHttpResponseCodec.decode(W3CHttpResponseCodec.java:49)</p> <p>at org.openqa.selenium.remote.HttpCommandExecutor.execute(HttpCommandExecutor.java:158)</p> <p>at org.openqa.selenium.remote.service.DriverCommandExecutor.execute(DriverCommandExecutor.java:83)</p> <p>at org.openqa.selenium.remote.RemoteWebDriver.execute(RemoteWebDriver.java:552)</p> <p>at org.openqa.selenium.remote.RemoteWebElement.execute(RemoteWebElement.java:285)</p> <p>at org.openqa.selenium.remote.RemoteWebElement.findElement(RemoteWebElement.java:185)</p> <p>at org.openqa.selenium.remote.RemoteWebElement.findElementByXPath(RemoteWebElement.java:261)</p> <p>at org.openqa.selenium.By\$ByXPath.findElement(By.java:353)</p> <p>at org.openqa.selenium.remote.RemoteWebElement.findElement(RemoteWebElement.java:181)</p> <p>at java.base/jdk.internal.reflect.NativeMethodAccessorImpl.invoke0(Native Method)</p> <p>at java.base/jdk.internal.reflect.NativeMethodAccessorImpl.invoke(NativeMethodAccessorImpl.java:62)</p> <p>at java.base/jdk.internal.reflect.DelegatingMethodAccessorImpl.invoke(DelegatingMethodAccessorImpl.java:43)</p> <p>at java.base/java.lang.reflect.Method.invoke(Method.java:566)</p> <p>at org.openqa.selenium.support.pagefactory.internal.LocatingElementHandler.invoke(LocatingElementHandler.java:51)</p> <p>at com.sun.proxy.\$Proxy24.findElement(Unknown Source)</p> <p>at pageObjects.SearchCustomerPage.SearchCustomersByName(SearchCustomerPage.java:161)</p> <p>at stepDefinition.Steps.user_should_found_name_in_the_search_table(Steps.java:253)</p> <p>at ?.User Should found Name in the Search table(file:///D:/Drishyam%20(2015)%20%5BBluRay%5D%20%5B1080p%5D%20%5BYTS.AM%5D/new%20eclipse/nopCommerceV003_Cucumber/./Features/Customers.feature:36)</p> <p>* Not displayable characters are replaced by '?'. </p>		
12	And - And Close/Quit the browser	SKIPPED	0.001 s
	AFTER - stepDefinition.Steps.teardown(io.cucumber.java.Scenario)	PASSED	0.359 s
	Search_Customer_by_Name		
			

(F)- Login nopCommerce Application

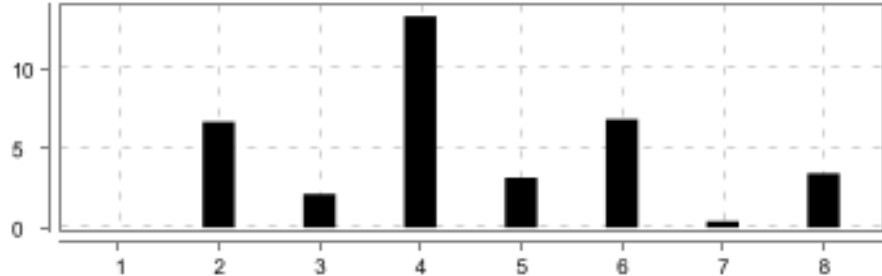

PASSED	DURATION - 47.268 s	Scenarios		Steps	
/ 12:39:53.361 PM // 12:40:40.629 PM /		Total - 3		Total - 24	
		Pass - 3		Pass - 24	
		Fail - 0		Fail - 0	
		Skip - 0		Skip - 0	

(S)- SuccessFul Login with Valid Credentials

<div>PASSED</div> <div>DURATION - 47.206 s</div>		<div></div>	<div>Steps</div> <div>Total - 8</div> <div>Pass - 8</div> <div>Fail - 0</div> <div>Skip - 0</div>	<div></div>
/ 12:39:53.362 PM // 12:40:40.568 PM /				
Login nopCommerce Application				
@Sanity				

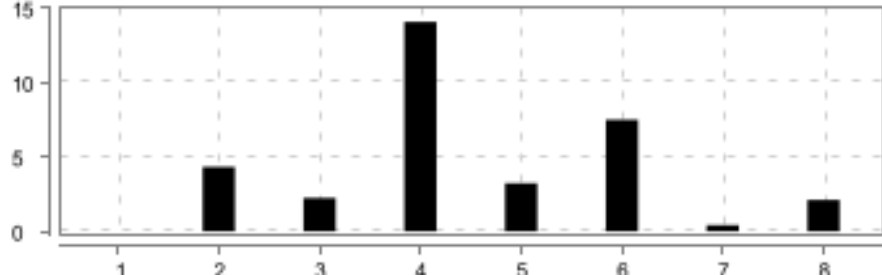

#	Step / Hook Details	Status	Duration
1	Given - Given User Launch the Chrome browser	PASSED	0.002 s
2	When - When User opens URL "https://admin-demo.nopcommerce.com/login"	PASSED	6.262 s
3	And - And User enters Email as "admin@yourstore.com" and Password as "admin"	PASSED	1.388 s
4	And - And Click on Login	PASSED	12.773 s
5	Then - Then Page title Should be "Dashboard / nopCommerce administration"	PASSED	3.175 s
6	When - When User Click on Logout Link	PASSED	6.784 s
7	Then - Then Page Title Should be "Your store. Login"	PASSED	0.561 s
8	And - And Close/Quit the browser	PASSED	3.908 s

(S)- Data Driven Login

<div>PASSED</div> <div>DURATION - 47.087 s</div>		<div></div>	<div>Steps</div> <div>Total - 8</div> <div>Pass - 8</div> <div>Fail - 0</div> <div>Skip - 0</div>	<div></div>
/ 12:39:53.378 PM // 12:40:40.465 PM /				
Login nopCommerce Application				
@Regression				

#	Step / Hook Details	Status	Duration
1	Given - Given User Launch the Chrome browser	PASSED	0.003 s
2	When - When User opens URL "https://admin-demo.nopcommerce.com/login"	PASSED	6.642 s
3	And - And User enters Email as "admin@yourstore.com" and Password as "admin"	PASSED	2.111 s
4	And - And Click on Login	PASSED	13.299 s
5	Then - Then Page title Should be "Dashboard / nopCommerce administration"	PASSED	3.140 s
6	When - When User Click on Logout Link	PASSED	6.821 s
7	Then - Then Page Title Should be "Your store. Login"	PASSED	0.400 s
8	And - And Close/Quit the browser	PASSED	3.417 s

(S)- Data Driven Login

<div>PASSED</div> <div>DURATION - 47.248 s</div>	<div></div>	<div>Steps</div> <div>Total - 8</div> <div>Pass - 8</div> <div>Fail - 0</div> <div>Skip - 0</div>	<div></div>
<div>/ 12:39:53.381 PM // 12:40:40.629 PM /</div>			
<div>Login nopCommerce Application</div>			
<div>@Regression</div>			

#	Step / Hook Details	Status	Duration
1	Given - Given User Launch the Chrome browser	PASSED	0.002 s
2	When - When User opens URL "https://admin-demo.nopcommerce.com/login"	PASSED	4.344 s
3	And - And User enters Email as "admin@yourstore.com" and Password as "admin"	PASSED	2.252 s
4	And - And Click on Login	PASSED	14.075 s
5	Then - Then Page title Should be "Dashboard / nopCommerce administration"	PASSED	3.226 s

#	Step / Hook Details	Status	Duration
6	When - When User Click on Logout Link	PASSED	7.497 s
7	Then - Then Page Title Should be "Your store. Login"	PASSED	0.421 s
8	And - And Close/Quit the browser	PASSED	2.118 s

(Step) AFTER - stepDefinition.Steps.
teardown(io.cucumber.java.Scenario)

(S) Search Customer by EmailId

(F) Customers

The screenshot shows the nopCommerce admin interface. The left sidebar has a search bar and a menu with options: Dashboard, Catalog, Sales, Customers (selected), Customer roles, Online customers, Vendors, Activity log, Activity Types, GDPR requests (log), Promotions, Content management, Configuration, and System. The main content area is titled 'Customers' and includes 'Add new' and 'Export' buttons. Below this is a search form with fields for Email, Company, First name, Last name, IP address, Date of birth (Month and Day), and Customer roles (Registered). A 'Search' button is at the bottom of the form. Below the search form is a table with the following data:

	Email	Name	Customer roles	Company name	Active
<input type="checkbox"/>	victoria victoria@nopCommerce.com	Victoria	Registered		<input checked="" type="checkbox"/>

(Step) AFTER - stepDefinition.Steps.
teardown(io.cucumber.java.Scenario)

(S) Search Customer by Name

(F) Customers

The screenshot shows the same nopCommerce admin interface as above. The search form has been updated with 'First name' set to 'Rahul' and 'Last name' set to 'shetty'. The table below the search form is now empty and displays the message 'No data available in table'.