

No. of Patients

4K

Avg wait Time

35.0 Min

Satisfaction Score

5.03

No. of patients Referred

2K

# HOSPITAL EMERGENCY ROOM DASHBOARD

MONTHLY VIEW

Year

2023

Month Name

All

## Patient Admission Status

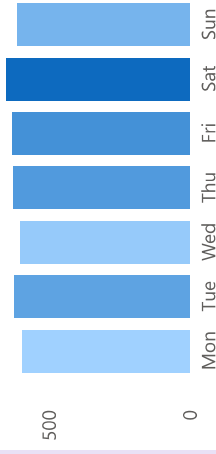
Admission Status	No. of Patients	%GT No. of Patients
Admitted	2157	49.72%
Not Admitted	2181	50.28%
<b>Total</b>	<b>4338</b>	<b>100.00%</b>

## No. of Patients by Waitime Status

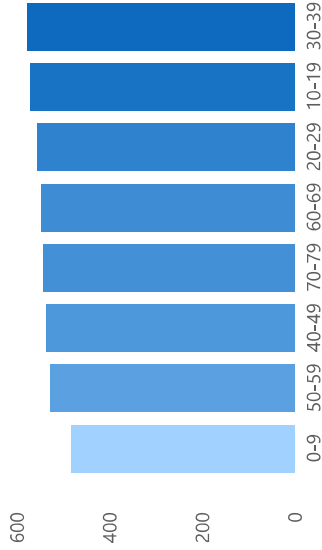


## No. of Patients by Day Name

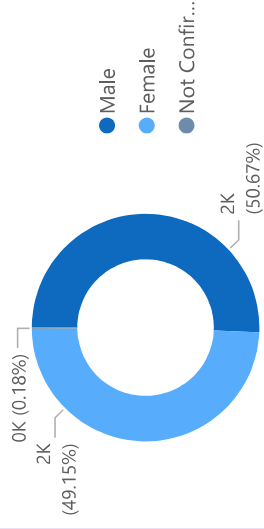
No. of Patients 596



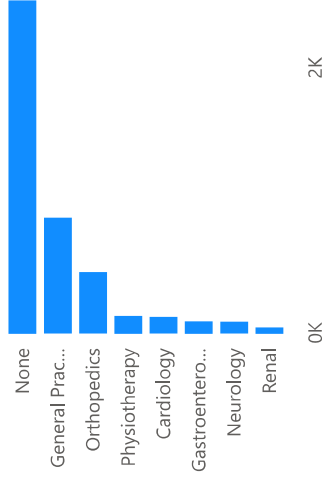
## No. of Patients by Age Group



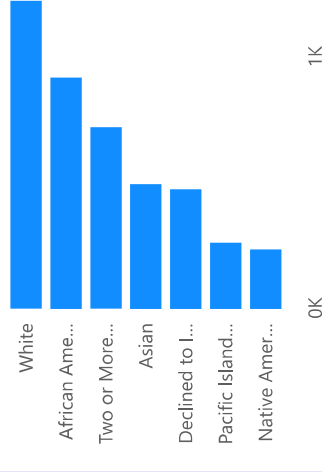
## No. of Patients by Patient Gender




## No. of Patients by Department Referral



## No. of Patients by Patient Race



Hours	Mon	Tue	Wed	Thu	Fri	Sat	Sun
00-02	49	53	55	47	62	61	62
13-14	53	57	50	50	56	71	48
15-16	45	45	58	64	51	53	54
07-08	36	53	60	53	61	48	57
05-06	60	55	52	49	45	55	49
21-22	49	49	47	58	42	57	63
19-20	56	38	48	55	63	46	55
03-04	48	60	46	51	49	62	44
09-10	57	57	42	51	50	51	46
23-24	50	54	50	48	55	56	41
11-12	47	48	42	51	59	47	47
17-18	46	52	50	49	38	45	46



No. of Patients

9K

Avg wait Time

35.3 Min

Satisfaction Score

4.99

No. of patients Referred

4K

## HOSPITAL EMERGENCY ROOM DASHBOARD

CONSOLIDATED VIEW

01-04-2023

30-10-2024



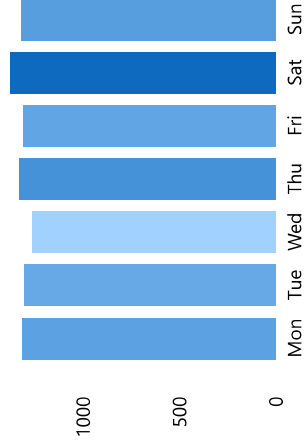
### Patient Admission Status

Admission Status	No. of Patients	%GT No. of Patients
Admitted	4612	50.04%
Not Admitted	4604	49.96%
<b>Total</b>	<b>9216</b>	<b>100.00%</b>

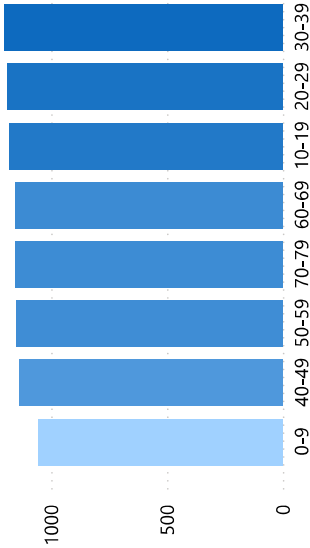
### No. of Patients by Waitime Status



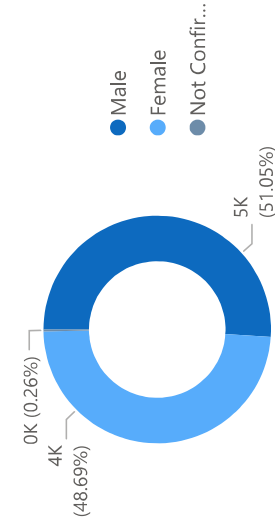
### No. of Patients by Day Name



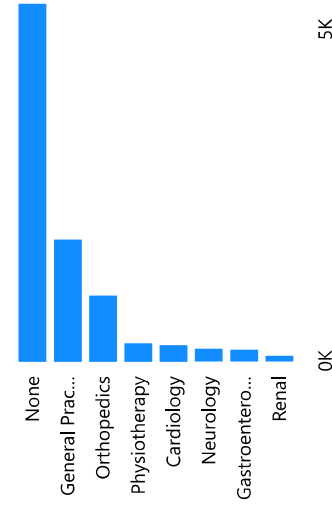
### No. of Patients by Age Group



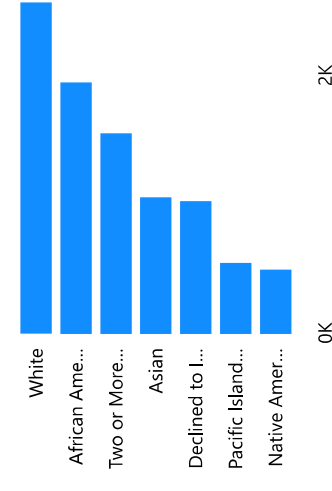
### No. of Patients by Patient Gender




### No. of Patients by Department Referral



### No. of Patients by Patient Race



Hours	Mon	Tue	Wed	Thu	Fri	Sat	Sun
23-24	106	122	107	11	11	12	115
07-08	84	123	111	12	12	10	119
00-02	114	107	102	10	11	11	118
05-06	125	122	104	10	98	11	110
13-14	115	107	117	10	10	12	102
09-10	116	112	107	11	10	12	100
15-16	99	94	117	11	10	11	129
03-04	111	107	104	10	11	12	98



# HOSPITAL EMERGENCY ROOM DASHBOARD

## PATIENT DETAILS

01-04-2023

30-10-2024



Patient Id	Patient Full Name	Patient Gender	Sum of Patient Age	Patient Admit Date	Patient Race	Sum of Patient Waittime	Department Referral	Admission Status
100-04-3993	M St Ange	Female	29	04 April 2023	White	16	None	Not Admitted
100-17-5081	V Flicker	Male	67	14 January 2024	African American	60	None	Not Admitted
100-21-9648	W Marran	Female	39	17 January 2024	Pacific Islander	22	None	Admitted
100-34-6753	B Paulus	Male	43	13 May 2024	Pacific Islander	25	General Practice	Admitted
100-34-9587	U Lamburn	Male	20	01 April 2024	Declined to Identify	24	Neurology	Not Admitted
100-40-2709	O Cammack	Male	77	08 May 2024	White	48	None	Not Admitted
100-66-0896	I Prickett	Male	2	26 March 2024	African American	23	Orthopedics	Admitted
100-66-8222	F Mullane	Female	65	23 December 2023	Asian	17	General Practice	Not Admitted
100-67-1276	S Hallbird	Male	55	03 November 2023	White	11	Orthopedics	Admitted
100-70-0071	R Downham	Male	38	14 January 2024	African American	57	None	Not Admitted
100-72-5705	N Dudny	Female	60	19 June 2024	African American	45	None	Admitted
100-74-3943	M Hallard	Female	3	17 September 2023	White	14	None	Admitted
100-74-5636	A Warwicker	Female	47	13 August 2024	Declined to Identify	25	None	Not Admitted
100-79-0109	P Ulyatt	Female	19	27 February 2024	Pacific Islander	36	Neurology	Admitted
100-81-9769	Y Moncaster	Male	28	09 March 2024	White	59	None	Admitted
100-84-7203	K Ybarra	Female	37	13 June 2023	White	55	None	Not Admitted
101-08-8798	L Willeson	Female	72	31 July 2024	Two or More Races	48	None	Admitted
101-13-4808	V Gowdridge	Female	30	25 April 2023	Declined to Identify	30	None	Admitted
101-35-3930	W Andreotti	Female	30	24 January 2024	White	25	None	Admitted