

Overall

Vehicle Type

Revenue

Cancellation

Ratings

Date

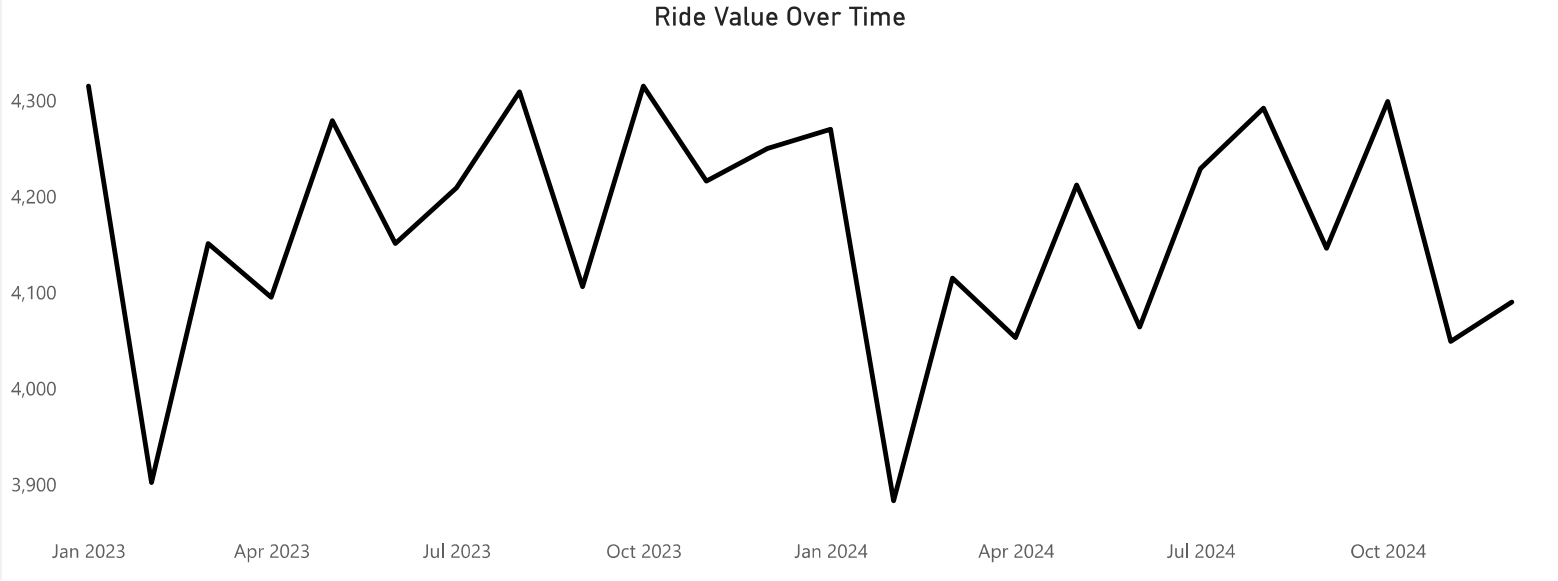
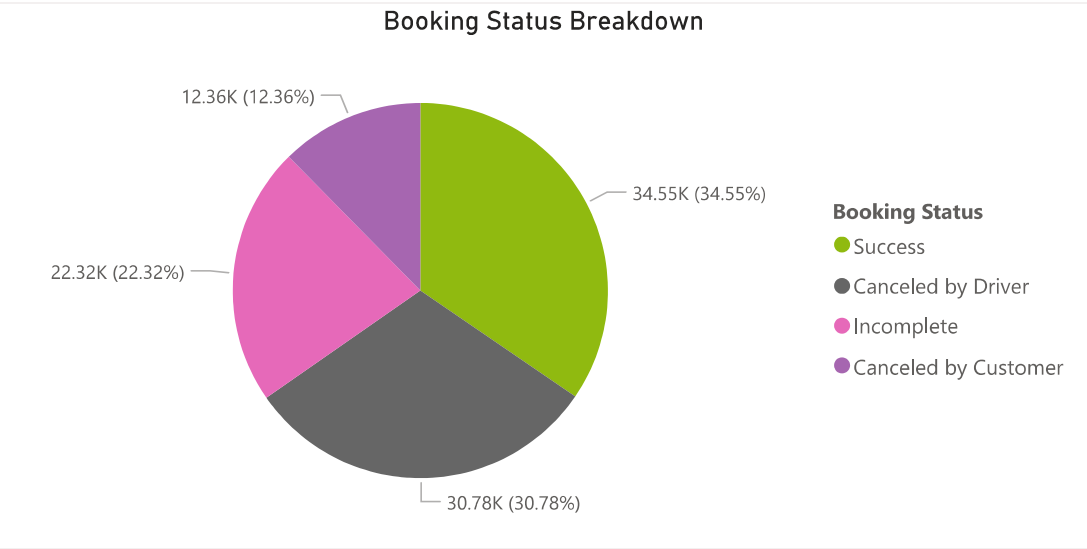
01-01-202331-12-2024

Total Bookings

100.00K

Total Booking value

118M





Overall



Vehicle Type



Revenue





Cancellation





Ratings

Vehicle Type	Total Booking Value	Success Booking Value	Avg. Distance Travelled	Total Distance Travelled
 Prime Sedan	16.91M	8.76M	13.76	197.80K
 Prime SUV	16.82M	8.71M	13.63	195.10K
 Prime Plus	16.83M	8.84M	13.70	195.23K
 Mini	16.78M	8.68M	13.68	194.72K
 Auto	16.89M	8.59M	13.68	194.88K
 Bike	16.68M	8.59M	13.60	195.05K
 E-Bike	16.77M	8.62M	13.78	196.17K




Overall


Vehicle Type



Revenue

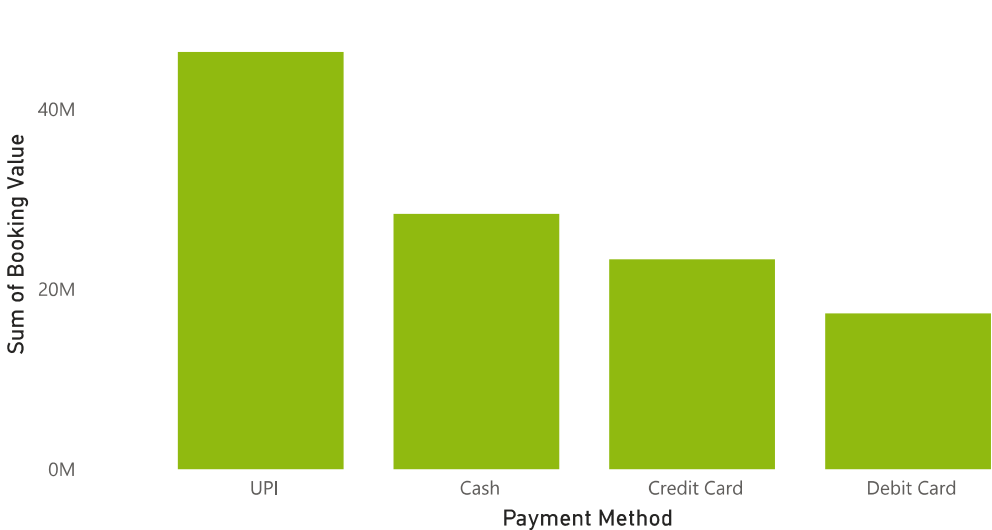


Cancellation



Ratings

Sum of Booking Value by Payment Method



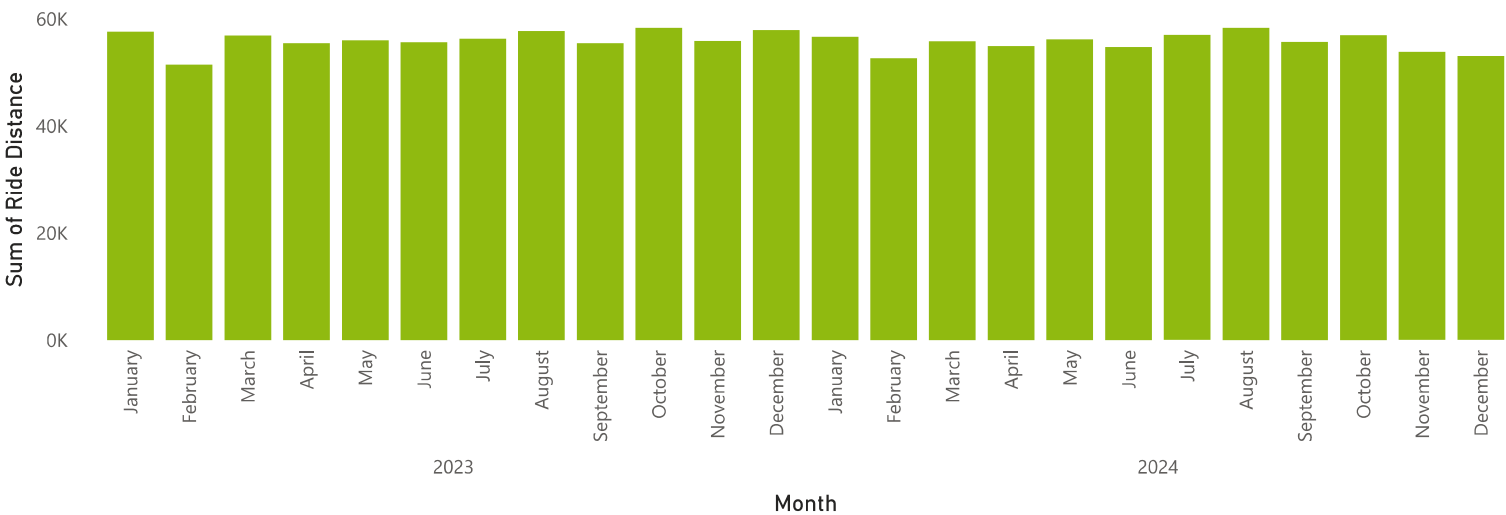
01-01-2023

31-12-2024

Top 10 Customers

Customer ID	Sum of Booking Value
CUST29889	12300
CUST34417	12950
CUST51442	12708
CUST56239	12902
CUST64097	13355
CUST76061	12382
CUST76254	13606
CUST78613	13499
CUST86509	12338
CUST94028	12604

Sum of Ride Distance by Year and Month



Overall

Vehicle Type

Revenue

Cancellation

Ratings

Date

01-01-2023

31-12-2024

Total Bookings

100.00K

Succeeded Bookings

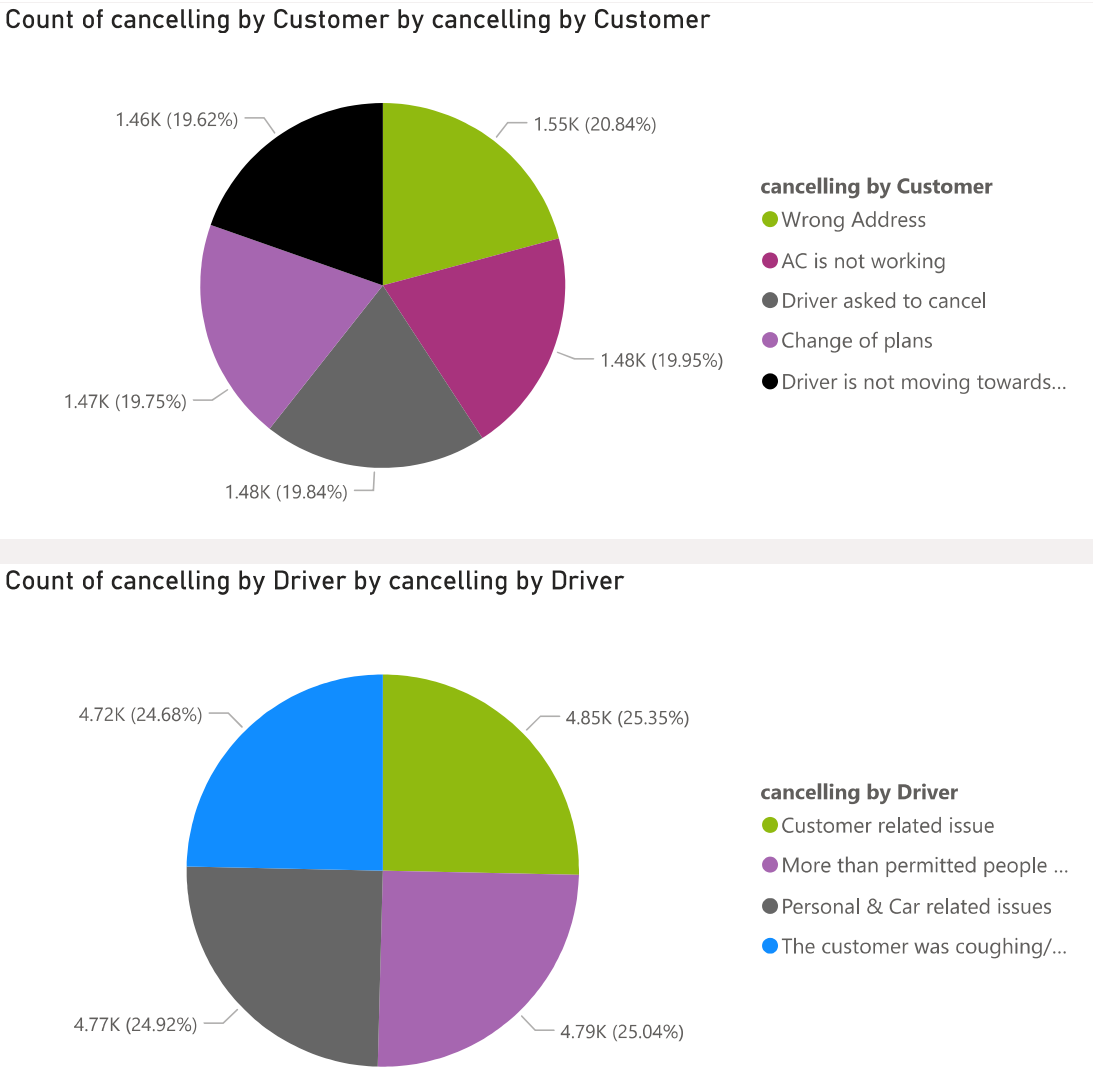
34.55K

Canceled Bookings

43.13K

Cancellation Rate

43.13





Overall



Vehicle Type



Revenue



Cancellation



Ratings

01-01-2023



31-12-2024



Driver Ratings

 Prime Sedan	 Prime SUV	 Prime Plus	 Mini	 Auto	 Bike	 E-Bike
2.67	2.68	2.67	2.67	2.67	2.67	2.67

Customer Ratings

 Prime Sedan	 Prime SUV	 Prime Plus	 Mini	 Auto	 Bike	 E-Bike
2.67	2.68	2.68	2.67	2.66	2.67	2.67