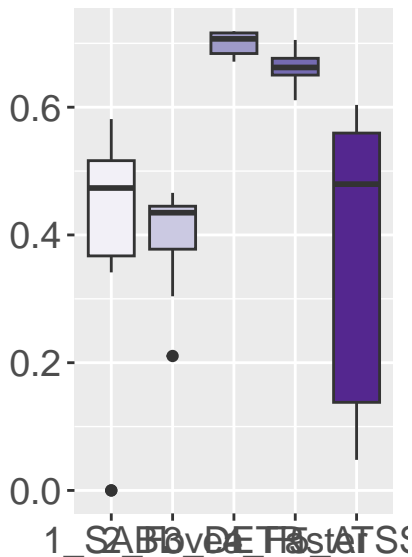
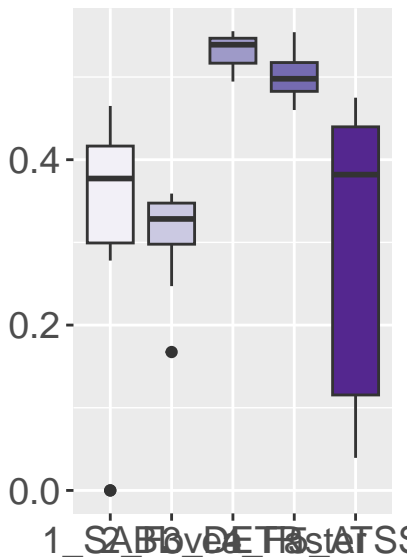


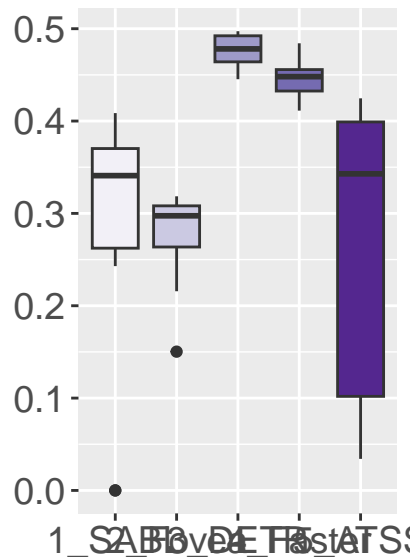
Boxplot for mAP50



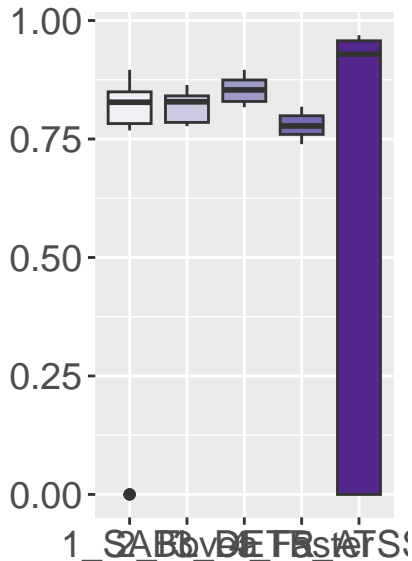
Boxplot for mAP70



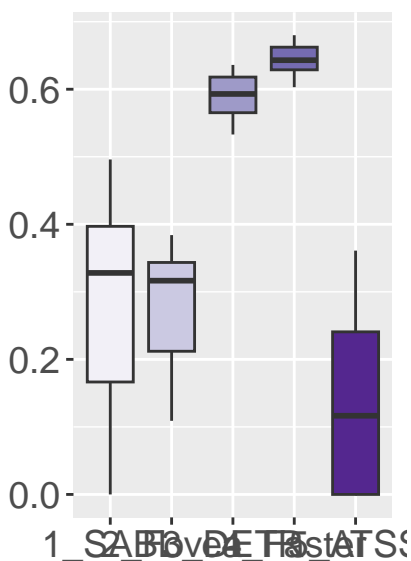
Boxplot for mAP



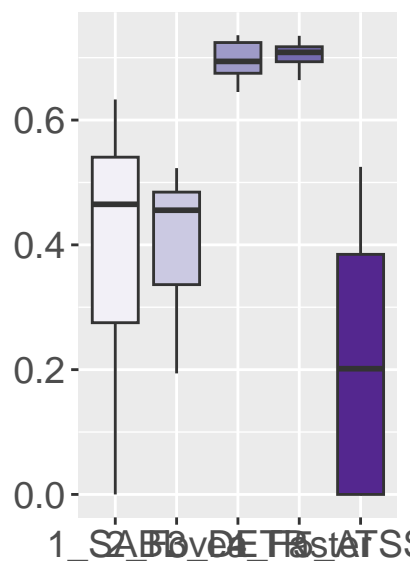
Boxplot for precis



Boxplot for recall



Boxplot for fscore



1_SABL RMSE=NaN MAE=NaN MAPE=NaN r = NA

Predicted

Measured

2_Fovea RMSE=NaN MAE=NaN MAPE=NaN r = NA

Predicted

Measured

3_DETR RMSE=NaN MAE=NaN MAPE=NaN r = NA

Predicted

Measured

4_Faster RMSE=NaN MAE=NaN MAPE=NaN r = NA

Predicted

Measured


5_ATSS RMSE=NaN MAE=NaN MAPE=NaN r = NA

Predicted

Measured

1_SABL RMSE=NaN MAE=NaN MAPE=NaN r = NA


Predicted



Measured

2_Fovea RMSE=NaN MAE=NaN MAPE=NaN r = NA


Predicted



Measured

3_DETR RMSE=NaN MAE=NaN MAPE=NaN r = NA


Predicted



Measured

4_Faster RMSE=NaN MAE=NaN MAPE=NaN r = NA


Predicted



Measured

5_ATSS RMSE=NaN MAE=NaN MAPE=NaN r = NA

Predicted



Measured

1_SABL RMSE=NaN MAE=NaN MAPE=NaN r = NA

Predicted

Measured

2_Fovea RMSE=NaN MAE=NaN MAPE=NaN r = NA

Predicted

Measured

3_DETR RMSE=NaN MAE=NaN MAPE=NaN r = NA

Predicted

Measured

4_Faster RMSE=NaN MAE=NaN MAPE=NaN r = NA

Predicted

Measured


5_ATSS RMSE=NaN MAE=NaN MAPE=NaN r = NA

Predicted

Measured

1_SABL RMSE=NaN MAE=NaN MAPE=NaN r = NA


Predicted



Measured

2_Fovea RMSE=NaN MAE=NaN MAPE=NaN r = NA


Predicted



Measured

3_DETR RMSE=NaN MAE=NaN MAPE=NaN r = NA


Predicted



Measured

4_Faster RMSE=NaN MAE=NaN MAPE=NaN r = NA


Predicted



Measured

5_ATSS RMSE=NaN MAE=NaN MAPE=NaN r = NA

Predicted



Measured

Histogram for Ground Truth Countings (Test Set)

Density

Objects Countings