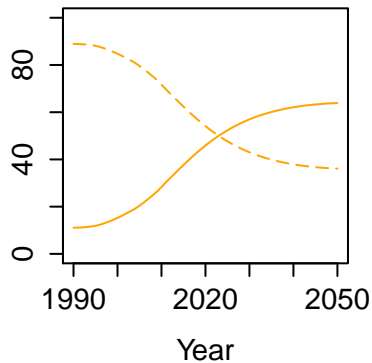
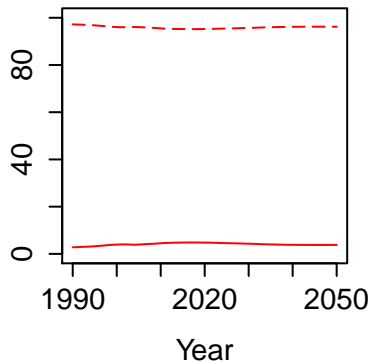


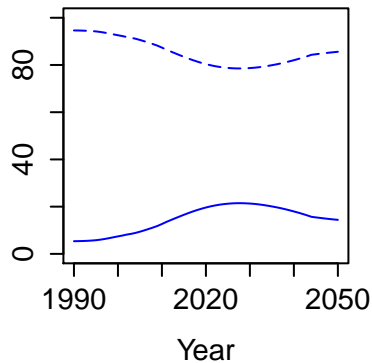
Proportion of all new cases (%)



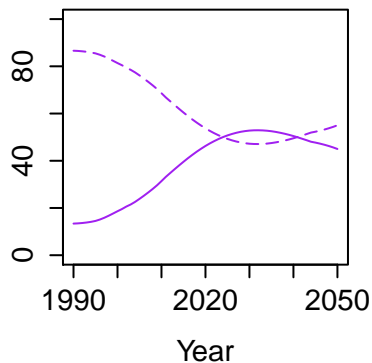
Proportion of all new cases (%)



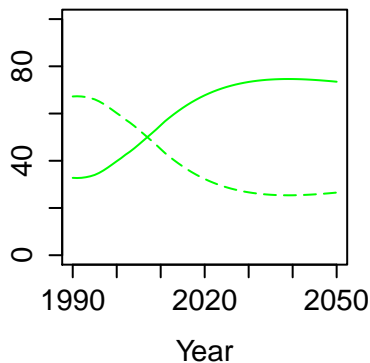
Proportion of all new cases (%)



Proportion of all new cases (%)



Proportion of all new cases (%)



-
- New Infection
 - Reactivation
 - Overall
 - 0-14 years
 - 15-54 years
 - 55-64 years
 - ...65 years
-