

# REPORTE COVID19

## Reto: Business Challenge: Cap1. Casos y Mortalidad

date

country\_name

Introduzca un valor

subregion1\_name

subregion2\_name

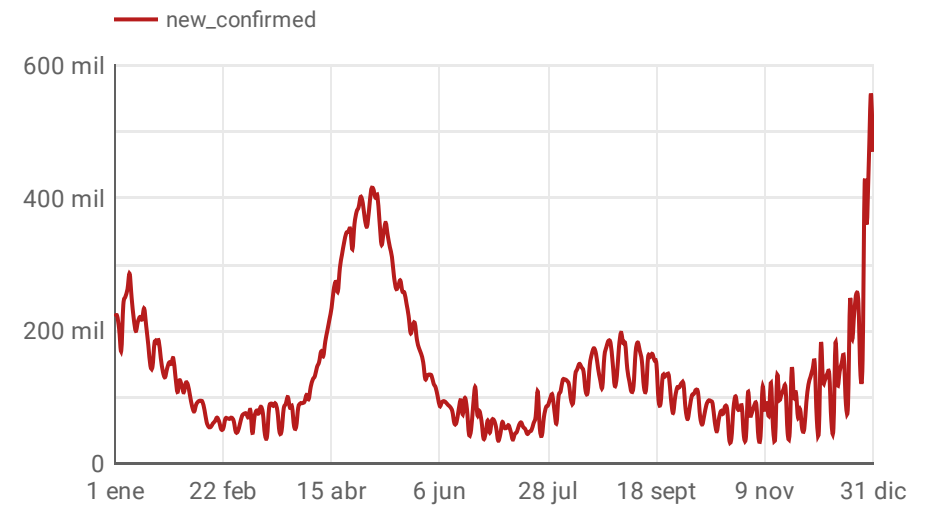
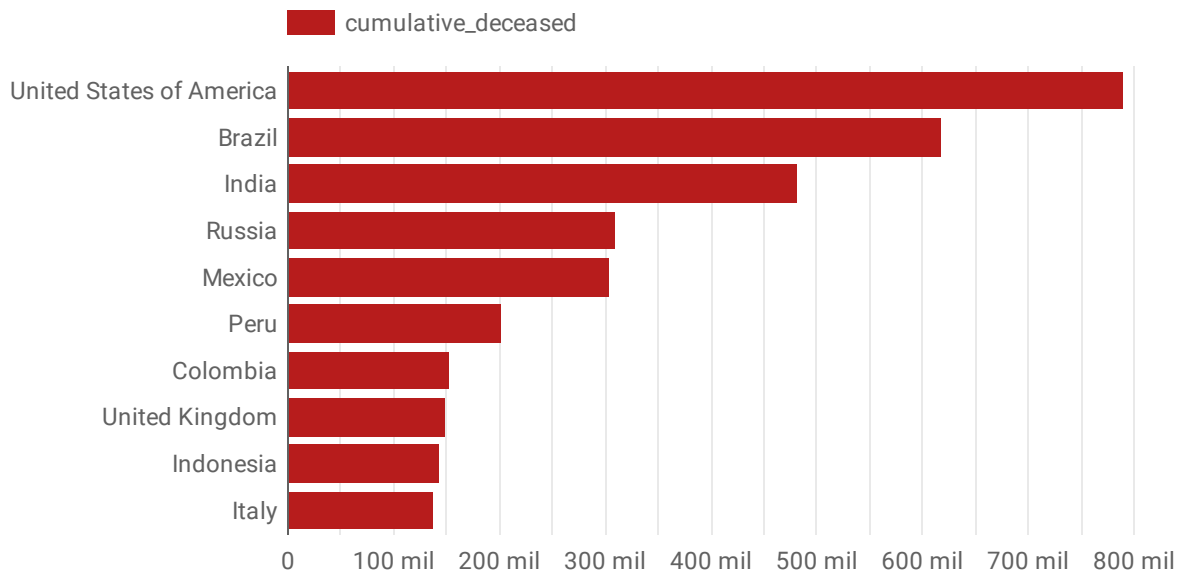
new\_confirmed

498,4 M

new\_deceased

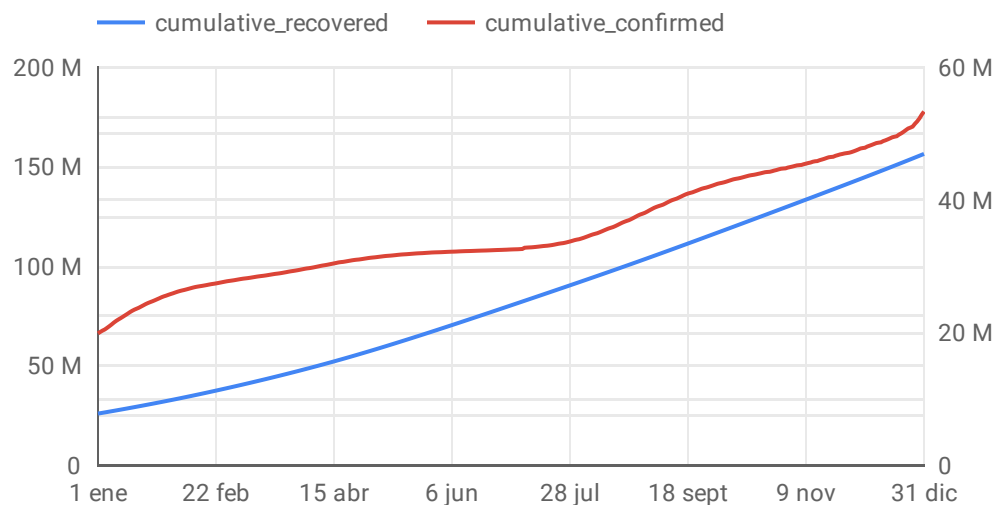
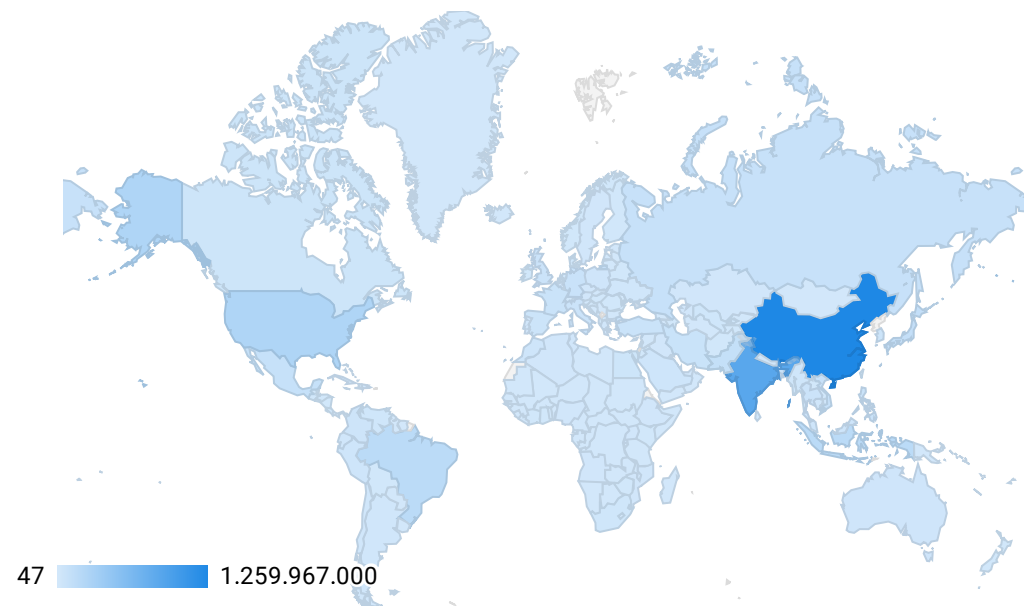
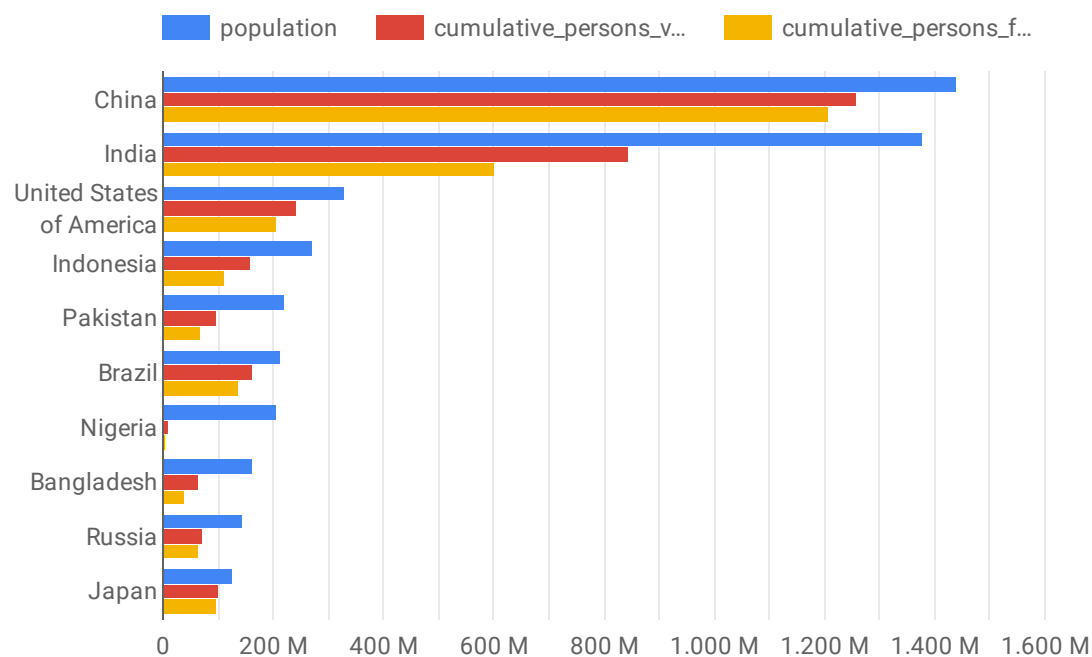
5,1 M

0 53.349.300



# REPORTE COVID19

Reto: Business Challenge: Cap2. Gestión, Vacunación, Recuperación.



new\_persons\_vaccinated

6.605,5 M

new\_tested\_male

64,5 M

new\_tested\_female

72,8 M

new\_persons\_fully\_vaccinated

5.134,1 M

new\_hospitalized\_patients

45,3 M

new\_intensive\_care\_patients

1,5 M

# REPORTE COVID19

Reto: Business Challenge: Cap3. Predicción con modelo Maching Learning

Prueb...	Casos	Muertes	Recuperados
1	500.000.000	4.695.080	443.858.912
2	100.000.000	939.032	88.771.728
3	50.000.000	469.526	44.385.816
4	10.800.000	101.434	9.587.258
5	10.000.000	93.922	8.877.085
6	5.000.000	46.971	4.438.494
7	500.000	4.716	443.762
8	100.000	959	88.675
9	50.000	490	44.289
10	25.000	255	22.096
1 - 10 / 10 < >			

Powered: Google Colab - Python

Luis Carlos Gutierrez Chiran

<https://colab.research.google.com/drive/102hqp4Q7vEHFUYJe894Knto-LAmLMbhl?usp=sharing>