

Gyanankur Retail Insights Dashboard

1M 3M YTD

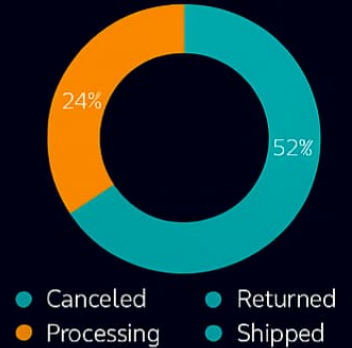
Retail Revenue Trend




Shipping Method by Total Amount



Order Status Distribution



Top Cities by Total Purchases



Category & Brand Performance

Electronics	Total	837,899
Clothing	FashionEra	810,657
Home	HomeComfort	745,987

Age Group

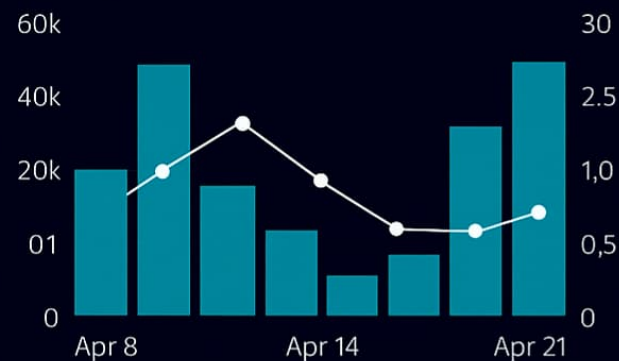
35-44

Avg. Customer Rating

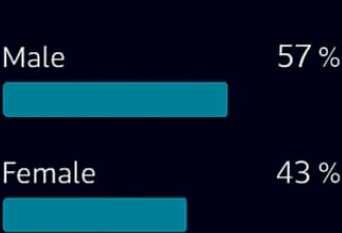
4.3 ★ 4.3

Gyanankur Retail Insights Dashboard

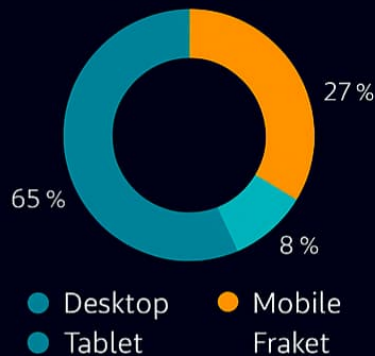
Weekly Sales vs. Orders



Gender Distribution



Sales by Device Type



Payment Method by Total Amount



Active Customers

108

Active Growth

65.328

Net Profit

65,328

Market Share

12★ 2%

Gyanankur Retail Insights Dashboard

Revenue vs. Revenue Target



Top Purchased Products



Monthly Traffic Sources



Product Ratings

