

Overview

State

Year

Census_Region

All

All

All

Avg. Response Time

Total Complaint

Overview

Company Complaint Analysis

Complaints Analysis

15.09

63K

Complaint by Product

Back Zoom-out

Lin



Complaint by Issue

+
-

?

5000 km
3000 mi

© OpenStreetMap contributors



Response Days by Timely response?

No 6.24%



Yes 93.76%

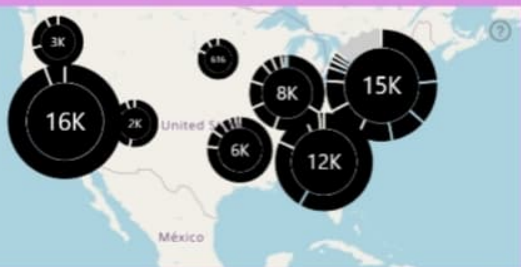
Complaint by State

+
-

?

1000 km
500 mi

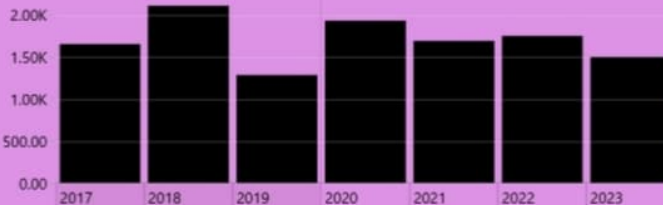
© OpenStreetMap contributors



Complaint by Year

Back Zoom-out

Lin All data year





Company Complaint Analysis

Quarter

All

Avg Complaint

58

Avg Percent
shared
0.09

Overview

Company Complaint Analysis

Complaints Analysis

Complaint by Sub-product

Back Zoom-out

Lin ?



Reputation by Company_Tier and History



Response_Time by Submitted via



companies complaint by market share

Back Zoom-out


Lin ?



Complaint by Quarter and Month

Back Zoom-out

Lin ?





Complaints Analysis

Census_Region

All

Month

All

Overview

Company Complaint Analysis

Complaints Analysis

Min of

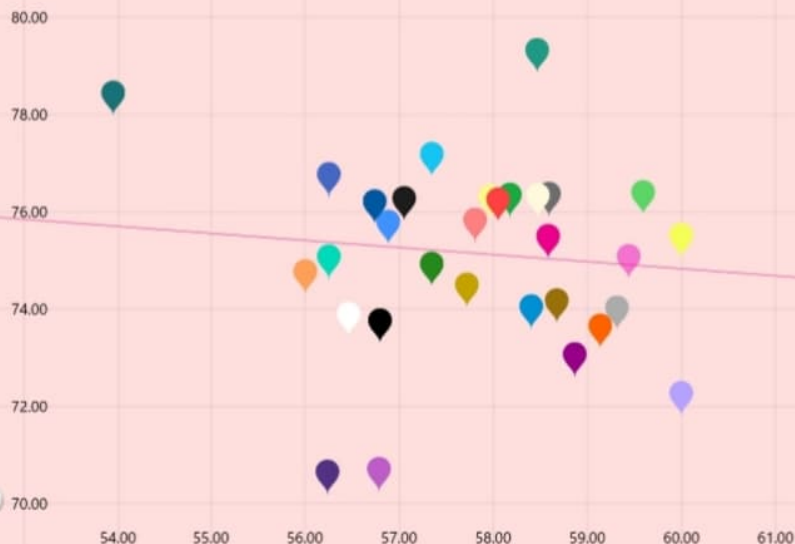
Reputation
50

Total Reputation

81K

Average Complaint Over Months

Zoom Out



Complaint by Sub-issue



Zoom-out

Lin



Complaint by Census_Region

