



OLA



Overall



Vehicle Type



Revenue



Cancellation



Ratings

DATE

01-07-2024



30-07-2024



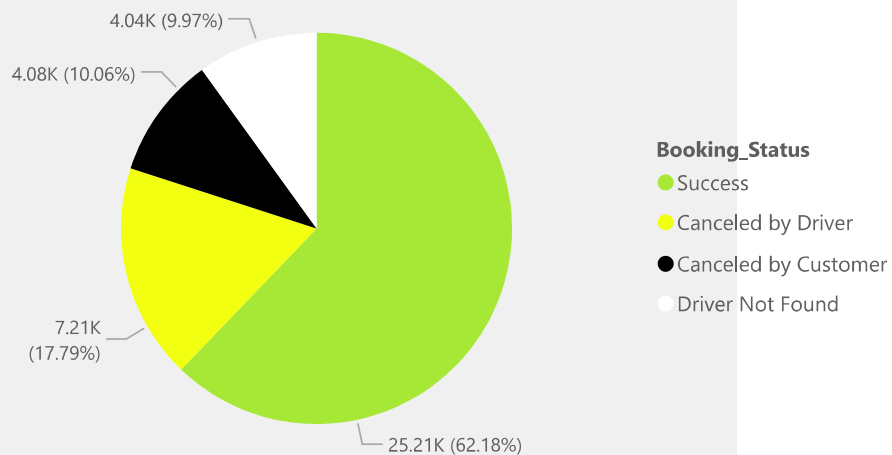
TOTAL BOOKINGS

40.54K

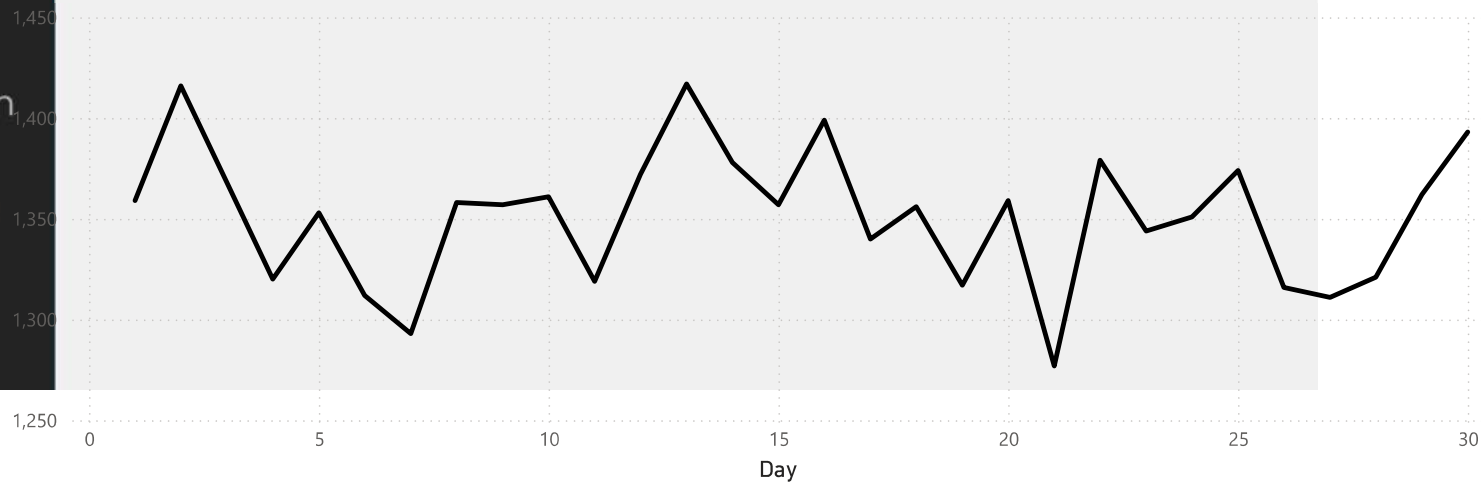
TOTAL BOOKINGS VALUE

14M

BOOKING STATUS BREAKDOWN




Ride Volume Over Time





OLA



Vehicle Type	Total Booking Value	Success Booking Value	Avg. Distance Travelled	Total Distance Travelled
 Prime Sedan	3.28M	2.05M	15.66	91K
 Prime SUV	3.17M	1.95M	15.30	90K
 Prime Plus	3.11M	1.91M	15.22	86K
 Mini	3.08M	1.91M	15.50	87K
 Auto	3.13M	1.97M	6.21	36K
 Bike	3.20M	2.00M	15.88	93K
 E-Bike	3.21M	1.97M	15.74	93K

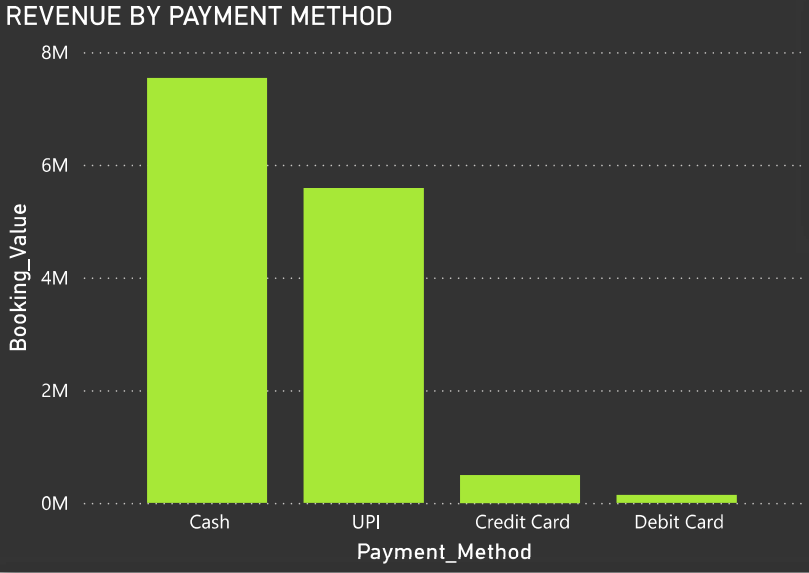
Overall

Vehicle Type

Revenue

Cancellation

Ratings



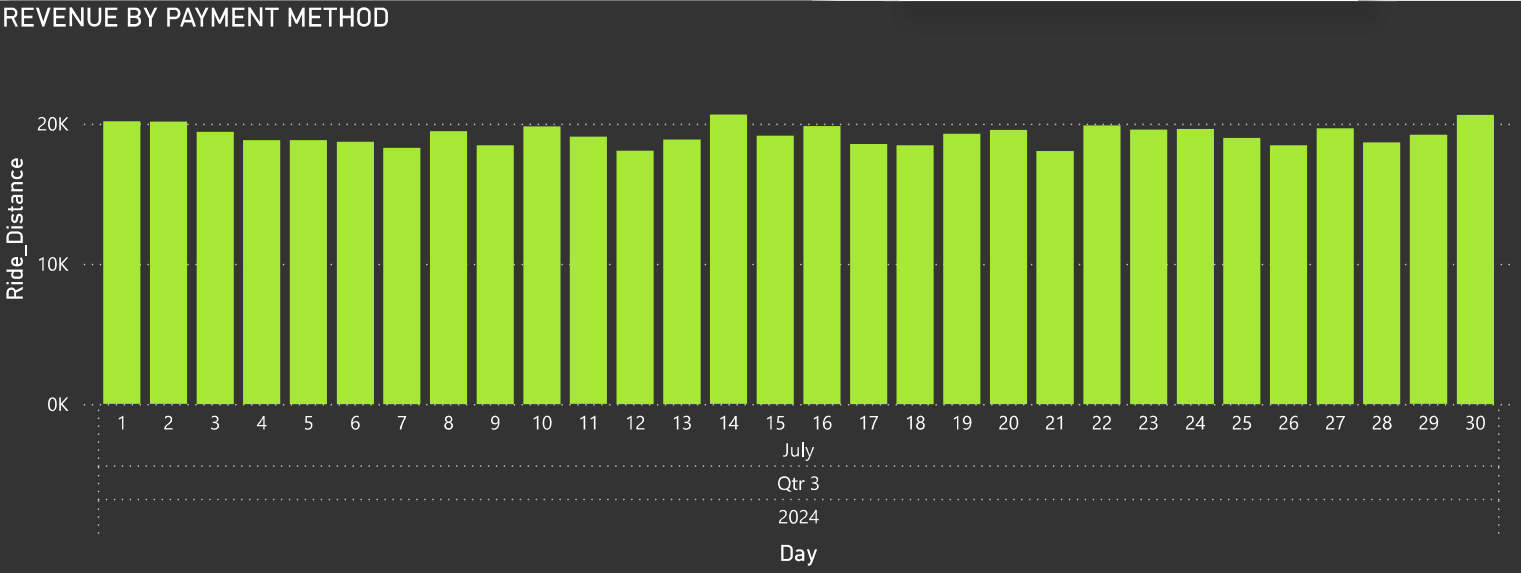
DATE



01-07-2024


30-07-2024


TOP5 CUSTOMERS


Customer_ID	Sum of Booking_Value
CID792698	4457
CID219102	3783
CID688426	3760
CID836942	3757
CID159493	3748
Total	19505







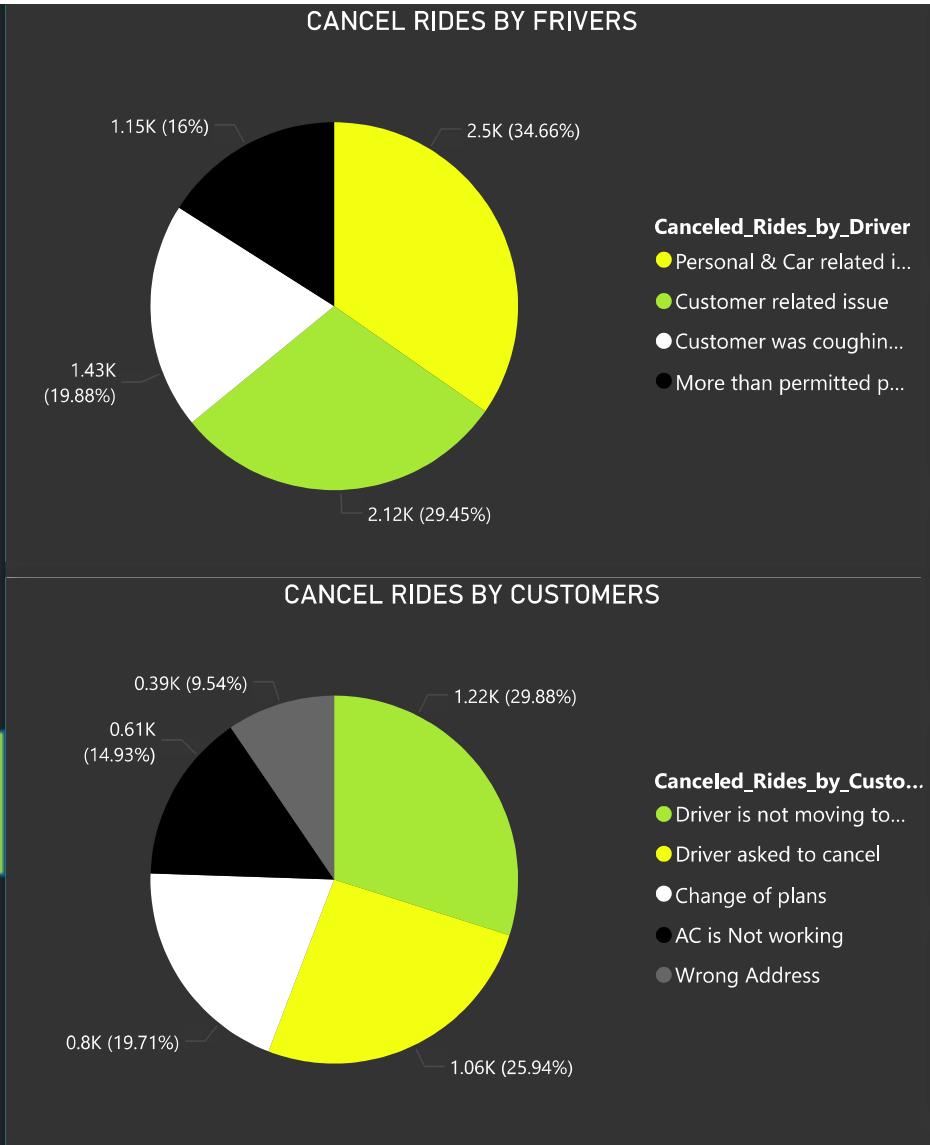
Overall

Vehicle Type

Revenue

Cancellation

Ratings



DATE

01-07-2024

30-07-2024

TOTAL BOOKINGS

40539

SUCCEEDED BOOKINGS

25207

CANCELLED BOOKINGS

11291

CANCELLATION RATE

11291

Overall

Vehicle Type

Revenue

Cancellation

Ratings

DATE

01-07-2024

30-07-2024

DRIVER RATINGS

Prime Sedan	Prime SUV	Prime Plus	Mini	Auto	Bike	E-Bike
4.00	4.01	4.01	3.99	3.99	3.98	4.02

CUSTOMER

Prime Sedan	Prime SUV	Prime Plus	Mini	Auto	Bike	E-Bike
3.99	3.99	4.00	4.01	4.00	3.98	3.99