

Sales Insight Dashboard

DATE

All

CHANNEL

All

PRODUCT

All

CITY

All



Sales

Vs PreviousYear%

154.6M

31.4%

SalesVSLa...



Profit

Vs PreviousYear%

57.8M

31.7%

ProfitVsLY%



ProfitMargin

37.4%

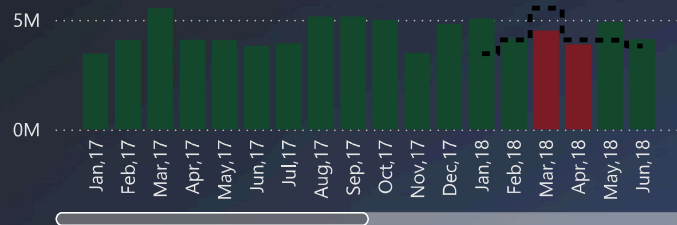


ProductsSold

67.6K

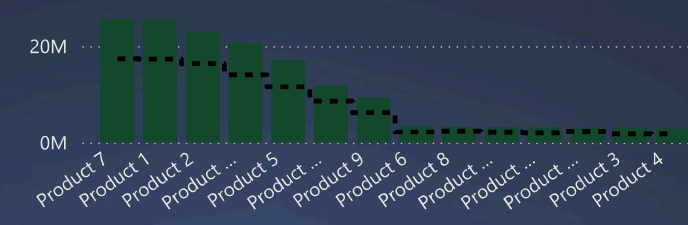
SalesCY Vs SalesPY by Product

● Sales ● SalesPreviousYear



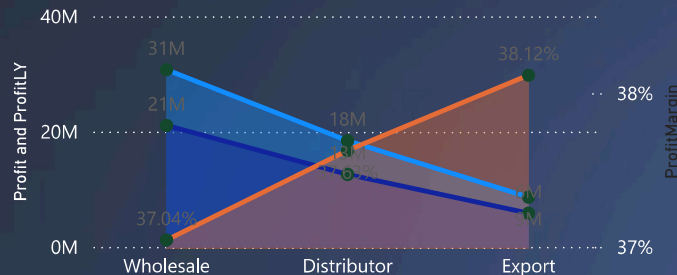
SalesCY Vs SalesPY by Product

● Sales ● SalesPreviousYear

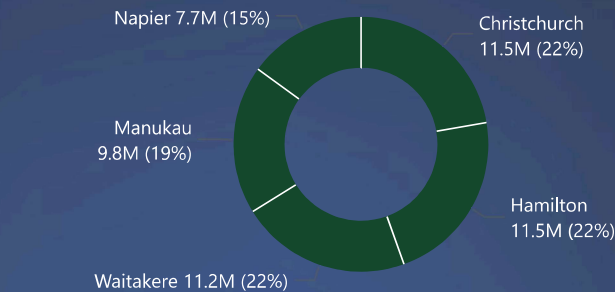


Profit, ProfitLY and ProfitMargin by Channel

● Profit ● ProfitLY ● ProfitMargin



Sales by City



Sales and SalesPreviousYear by Customer Names

Add legen... ● Sales ● SalesPreviousYear



Sales and SalesPreviousYear