



ATIVIDADE

1. Pinte o quadradinho que indica quantas figuras tem ao lado.



10	3
7	5



4	0
1	2



11	9
7	8

2. Escreva no espaço em branco, o número que falta na fila.



...







...



...



3. Desenhe o objeto que falta e escreva a quantidade de objetos que deveria estar nas caixas abaixo.



5



4



7



3