



Credit Card Customer Report

Q4

796.68M

Q3

734.04M

Q2

715.38M

Q1

710.63M

Week_Start_Date

All

Revenue

55M

Total Interest

7.8M

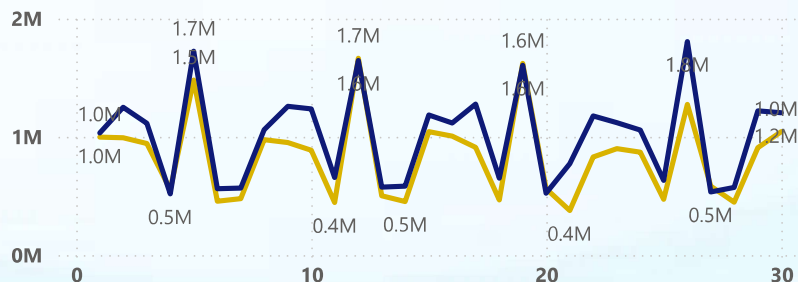
Income

576M

CSS

3.19

Sum of Revenue by Day and Gender



Revenue by Age Group

**M**

30M

F

25M

Silver

Blue

Gold

Platinum

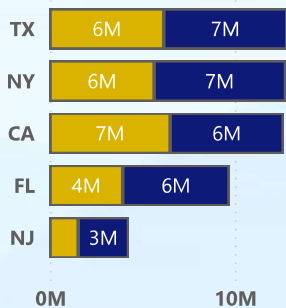
Swipe

Online

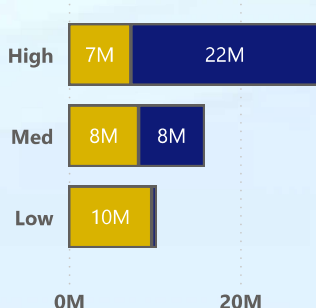
Chip

Customer_Job	Sum of Revenue	Sum of Interest_Earned	Sum of Income
Blue-collar	6904279	9,52,800.57	72262158
Businessman	17387832	25,39,390.31	186959919
Govt	8111701	11,60,016.37	88773989
Retirees	4535184	6,30,359.24	48675030
Selfemployed	8261758	11,19,741.81	75313288
White-collar	10114656	14,41,073.93	103930055
Total	55315410	78,43,382.23	575914439


Revenue By Income Group



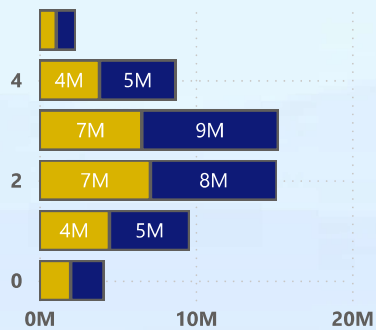
Revenue By Income Group



Revenue by Marital Status



Revenue by Dependent



Revenue by Education

